

M





Here's to the early risers. The heavy lifters. The people who believe there's only one way a job should be done — and that's DONE RIGHT. We've been outfitting these hard workers since 1923 in everything from shirts, pants and overalls to lab coats and butcher wraps.

TODAY, WE OUTFIT MORE THAN 16 MILLION WORKERS, AND WE'RE JUST GETTING STARTED.

So, here's to the people who do the tough jobs. The challenging jobs. The messy jobs. The bending, twisting jobs. The jobs that make you think on your feet. And yes, they can be the fun jobs — at least for those of us who take great pride in our work and pride in the people we work alongside. We make Red Kap for all of you. And we'll continue, for as long as there are people who never quit, who go to work before the sun comes up and head home for dinner long after the sun's gone down.





ICON GUIDE

Use the below legend as a guide to help quickly identify unique features and benefits for Red Kap[®] garments after each product name.



WOMEN'S COMPANION PIECE AVAILABLE

Garments on pages 12-61 featuring this icon have a female companion piece located in the Women's Workwear section on pages 82-91.



TOUCHTEX[™] TECHNOLOGY

Superior color retention, soil release and wickability.



YARN DYED STRIPES Yarns are dyed then woven into a striped configuration.



DURABLE PRESS

Minimum pressing or ironing required. Fabric contains a wrinkle-resistant finish.



NO BUTTONS

This garment has no buttons that will fall off or catch.



UV BUTTONS

Non-yellowing buttons for long-lasting whiteness through industrial laundry processing.



HYDROPHYLLIC MOISTURE MANAGEMENT SYSTEM

Technical term meaning moisture wicking. Wicks perspiration away from the skin and spreads it over the fabric face. It then quickly evaporates, allowing the wearer to stay cool, dry and comfortable.



ROKAP

A Red Kap® term for our no-roll waistband. This garment has enhanced engineering to withstand industrial laundry stress and abrasion. The waistband has a mesh inner lining inside to reduce breakdown in fabric fibers, giving the pant a permanent crease even after industrial laundering.



WORK NMOTION® FABRIC

Created exclusively for Red Kap® and provides permanent comfort during wear with memory stretch yarns for added flexibility.



NO-SCRATCH APPAREL

Paint jobs stay scratch free thanks to strategically-designed garment features that keep buttons and snaps under wraps.



STRETCH CANVAS

The industry's first Industrial Stretch Canvas is extra tough but wears comfortably all day long.



CLASSIC FIT

This fit features a traditional rise that sits at the natural waist. Slim through the seat and thigh with a slimmer leg opening that will fit over work boots.



RELAXED FIT

Our relaxed fit jeans feature a traditional rise that sits at the natural waist. Relaxed seat and thigh offer more room for mobility, and the slightly tapered leg fits over work boots.



LOOSE FIT

This fit features an updated rise that sits slightly below the waist. It is cut through the seat and thigh to offer maximum comfort and ease of movement. The straight leg fits over work boots.



DUNGAREE FIT

Our dungarees feature a loose fit with an updated rise that sits slightly below the natural waist. They are full cut through seat and thigh for maximum comfort and ease of movement. Straight leg fits over work boots.



STRAIGHT FIT

Our new Women's Straight Fit features an updated rise that sits slightly below the waist. It is slim through the seat and thigh with a leg opening that fits over work boots.

HI-VISIBILITY			
LEVEL			
2			

HI-VISIBILITY CLASS 2 LEVEL 2

Intended for use in activities where greater visibility is necessary during inclement weather conditions or in work environments with risks that exceed those for Class 1. These garments also cover workers who perform tasks that divert their attention from approaching traffic or that put them in close proximity to passing vehicles traveling at 25 mph or higher.



HI-VISIBILITY CLASS 3 LEVEL 2

Provides the highest level of visibility and are intended for workers who face serious hazards, such as nighttime work, and often have high task loads that divert attention away from approaching vehicle traffic. Garments for these workers provide enhanced visibility to more of the body, such as arms and legs.



HI-VISIBILITY CLASS E LEVEL 2

Waistband trousers, bib overalls and shorts that meet all minimum requirements for retroreflective and background materials, except for minimum area and placement required for Performance Class 3, 2 or 1. Class E apparel is not intended to be worn without Performance Class 2 or 3 apparel. When Class E trousers are worn with Performance Class 2 or Class 3 apparel, the overall classification for the ensemble is Performance Class 3.



UPF 40 RATING

Ultraviolet Protection Factor - A rating designed for fabric and clothing that specifically measures the level of sun protection. UPF measures both UVA and UVB rays.

FIT CHART ICONS



MEN'S FIT CHART (MFC)

The "M" represents "Men's" and is followed by the corresponding number of the specific Men's Fit Chart on pgs. 162-165.



WOMEN'S FIT CHART (LFC)

The "L" represents "Ladies" and is followed by the corresponding number of the specific Women's Fit Chart on pg. 161.

WASH CODES

IL INDUSTRIAL LAUNDRY



LIGHT SOIL WASH

HW) HOME WASH

(DC) DRY CLEAN

CONTENTS

Icon Guide	4-5
Red Kap Product Features & Be	enefits 6-7
Customization	8-9
Shirts	10-39
Pants	40-61
Outerwear	62-69
Coverings	70-73
Coveralls	74-79
Women's	80-91
Hi-Visibilty	92-101
Enhanced Visibility	102-111
Housekeeping	112-121
Healthcare	122-127
Food Processing	128-135
Culinary	136-153
Services	154-159
Measuring Guidelines	160
Size Charts	161-165
Index/Size Chart Reference	166-167



ICON GUIDE BOOKMARK

Use the handy bookmark included in the catalog to easily identify icons used for each product.

PLEASE NOTE: SIZES MAY VARY BY COLOR. REFER TO THE 2014 VF IMAGEWEAR WHOLESALE PRODUCT GUIDE.



PRODUCT FEATURES

It's more than just hard-working workwear. Our Red Kap workwear collection is designed for the work you do everyday. Stronger seams. More durable fabrics. Pockets in just the right places. With so many features that help you get the job done, our workwear definitely has what it takes.



1 0

Versa Hem

A straight bottom hem offers a versatile fit with maximum comfort and style. Whether it's a tucked in or tucked out kind of day.



TOUCHTEX[™] TECHNOLOGY SUPERIOR WICKABILITY

Red Kap's advanced Touchtex™ fabric actually pulls moisture away from the body, helping it to evaporate more quickly.

TESTED RIGHT. DONE RIGHT.



Every Red Kap garment must pass rigorous testing for proof of excellence in design, engineering and construction. That's the Done Right guarantee.



Roll Stop No-roll waistband is designed to lie flat and hold its shape.





Triple Grip System Brass ratcheting zipper securely locks in place while strategically placed bartacks provide extra strength.



DuraSeams Double-stitched seams provide maximum strength and durability.

DURA-KAP® INDUSTRIAL PANT - PT20BK shown on page 42

FABRIC THAT WORKS (FOR YOU)

We offer a wide variety of high-quality, durable fabrics made to withstand the wear and tear endured on any jobsite. Whether you're looking for added comfort, durability or a little bit of both, we've got the fabric that suits your needs. And it's Red Kap, so you know it's Done Right.

65% POLYESTER / 35% COTTON 80% POLYESTER / 20% COTTON

- ° Poly-rich fibers deter dust and debris
- ° Breathability and comfort of cotton
- Strength and durability of polyester
- ° Lightweight for comfort
- Provides excellent color retention

100% COTTON

- All natural fibers offer breathability
- Twill weave adds strength
- Easy care, wrinkle-resistant finish
- Lightweight for comfort
- Soft hand and easy drape on the body

100% SPUN POLYESTER

- Strong fibers that stand up to wear and tear
- Fibers have more "give" than natural fibers, offering more comfort and mobility
- · Provides excellent color retention
- Processes faster through all wash cycles
- Fibers deter dust and debris

ANTI-STAT

- Low lint fabric
- Lightweight fabric with roomier fit for added comfort on the job
- Grippers at sleeves and at neck for extra coverage when needed
- External chest and hip pockets for additional storage

WORK NMOTION®

- Memory Stretch yarns for added flexibility
- Inherent stretch adds additional comfort
 Excellent stretch recovery at stress
- Bartacks at all stretch points for added durability

points (elbows and knees)



Transform an ordinary uniform program into an **EXTRAORDINARY UNIFORM PROGRAM.**

Through our Imagine It[®] program, we have taken the capability of creating customized uniform items and apparel to a new level. Visualize it... create it... and view it all online. We'll produce it. The possibilities are (almost) endless.

Decorate it. Modify it. Customize it.

This unique program allows you to select stock apparel from our many brands and modify or customize them to create uniforms that cater directly to your needs. A red collar overlay, a decorative trim on the cuffs or the addition of reflective striping to a coverall are a few examples of the possibilities that can make your purchases unique. Contact your sales representative for more information.

Endless Possibilities













INDUSTRIAL SOLID WORK SHIRT 🖤 🗈 🕼 🄅 🛞 🌌 🌆

Touchtex[™] technology with superior color retention, soil release, durable press and wickability ∘ Two-piece, lined collar with sewn-in stays ∘ Six-button front with gripper at neck ∘ Two button-thru, hex-style pockets with bartacked pencil stall on left pocket ∘ Women's companion (SP13 / SP23) shown on page 82

4.25 oz. Poplin, 65% Polyester / 35% Cotton Country of Origin: Imported


SP24 COLOR:	SHORT SLEEVE
BK	(Reg) S-6XL, (Long) XL-4XL
BY, CB, DB, KK, RB, YE	(Reg) S-4XL
CH, LB	(Reg) S-5XL, (Long) M-4XL
GY, LG	(Reg) S-6XL, (Long) L-4XL
LA, LT, MB, WH	(Reg) S-6XL, (Long) M-5XL
NV	(Reg) S-6XL, (Long) M-6XL
OR	(Reg) S-4XL, (Long) 2XL-3XL
PB, RD	(Reg) S-5XL, (Long) L-4XL
SG	(Reg) S-5XL, (Long) L-3XL
sv	(Reg) S-5XL, (Long) 2XL

SP14 COLOR:	LONG SLEEVE
BK, BY, CB, SV	(Reg) S-4XL, (Long) L-3XL
СН	(Reg) S-4XL, (Long) M-4XL
DB	(Reg) S-4XL, (Long) L-2XL
GY	(Reg) S-6XL, (Long) M-4XL
KK, RB	(Reg) S-4XL
LA	(Reg) S-6XL, (Long) M-5XL
LB, WH	(Reg) S-5XL, (Long) M-5XL
LG	(Reg) S-6XL, (Long) L-4XL
LT, MB	(Reg) S-5XL, (Long) M-5XL
NV	(Reg) S-6XL, (Long) S-6XL
OR, SG, YE	(Reg) S-4XL, (Long) M-3XL
РВ	(Reg) S-4XL, (Long) M-5XL
RD	(Reg) S-4XL, (Long) M-4XL











PLEASE NOTE: SIZES MAY VARY BY COLOR. REFER TO THE 2014 VF IMAGEWEAR WHOLESALE PRODUCT GUIDE.



INDUSTRIAL STRIPE WORK SHIRT 🕕 🕼 🖤 🌾 🛱 🌆

Touchtex[™] technology with superior color retention, soil release and wickability ∘ Two-piece, lined collar with sewn-in stays ∘ Six-button front with button at neck ∘ Two button-thru, hex style pockets with bartacked pencil stall on left pocket

4.25 oz. Poplin, 65% Polyester / 35% Cotton Country of Origin: Imported

SB22	SHORT SLEEVE
COLOR:	
BS	(Reg) S-6XL, (Long) L-3XL
CD10	
SB12 COLOR:	LONG SLEEVE
BS	(Reg) S-6XL, (Long) M-5XL
SL20	SHORT SLEEVE
COLOR:	
WB	(Reg) S-6XL, (Long) M-5XL
SL10	LONG SLEEVE
COLOR:	
WB	(Reg) S-6XL, (Long) M-4XL
SP20	SHORT SLEEVE
COLOR:	
BB	(Reg) S-6XL, (Long) L-3XL
BW, CW	(Reg) S-6XL, (Long) M-5XL
GI	(Reg) S-4XL, (Long) L-4XL
GK	(Reg) S-4XL, (Long) L-2XL
GW	(Reg) S-5XL, (Long) L-4XL
IC, WT	(Reg) S-4XL
SP10	LONG SLEEVE
COLOR:	
BB	(Reg) S-6XL, (Long) M-5XL

(Reg) S-6XL, (Long) M-4XL

(Reg) S-6XL, (Long) M-3XL

(Reg) S-4XL, (Long) M-3XL

(Reg) S-4XL, (Long) L-3XL (Reg) S-4XL, (Long) M-4XL

(Reg) S-4XL, (Long) L-XL

(Reg) S-4XL, (Long) L-2XL



Chad

SP24	SHORT SLEEVE				
COLOR: CR	(Reg) S-4XL				
EX	(Reg) S-5XL, (Long) M-5XL				
KN	(Reg) S-4XL, (Long) L-2XL				
RN	(Reg) S-6XL, (Long) L-2XL				
SP14	LONG SLEEVE				
COLOR:					
CR	(Reg) S-4XL, (Long) L-2XL				
EX	(Reg) S-5XL, (Long) M-5XL				
KN	(Reg) S-4XL, (Long) M-3XL				
RN	(Reg) S-6XL, (Long) M-3XL				

BW

CW

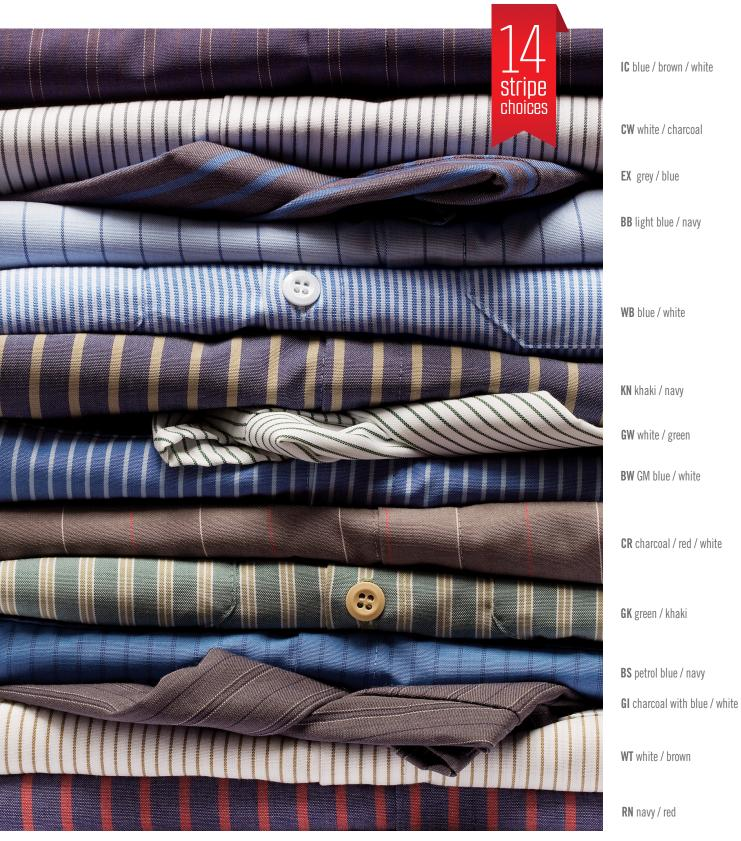
GI

GK

GW IC

WT














CREW SHIRT (1) (15 (11) (25 (11) (11) (25 (11) (25 (11) (11) (25 (11) (11)

Industrial-friendly ripstop fabric is 75% stronger than other poplin workwear fabrics \circ Soil release \circ Moisture management \circ Great color retention \circ Concealed, no-scratch, button-front placket \circ Straight hem for a professional, untucked look \circ Sleeve utility pocket \circ Stocked blank

4.25 oz. Ripstop, 65% Polyester / 35% Cotton Country of Origin: Imported

SY10	LONG SLEEVE (Reg) S-3XL, (Long) L-2XL
SY20	SHORT SLEEVE (Reg) S-3XL, (Long) L-2XL
COLOR:	BC, BR, CG, CR, NG













MOTORSPORTS SHIRT 🕕 🕼 🐨 🏟 💵

TouchtexTM technology with superior color retention, soil release and wickability \circ Banded collar with sewn-in stays \circ Contrast shoulders, side panels and inner collar band \circ Stocked blank

4.25 oz. Poplin, 65% Polyester / 35% Cotton Country of Origin: Imported

SP28	SHORT SLEEVE (Reg) S-5XL, (Long) M-3XL		
SP18	LONG SLEEVE (Reg) S-5XL, (Long) M-3XL		
COLOR:	BG, NP, RN		







PERFORMANCE TECHNICIAN SHIRT

Touchtex[™] technology with superior color retention, soil release and wickability ∘ Banded collar with sewn-in stays ∘ Stocked blank

4.25 oz. Poplin, 65% Polyester / 35% Cotton Country of Origin: Imported

SP24GM	SHORT SLEEVE (Reg) S-4XL, (Long) M-3XL			
SP14GM	LONG SLEEVE (Reg) S-4XL, (Long) M-3XL			
COLOR:	GREY / BLACK WITH RED / WHITE STRIPING			



TECHNICIAN SHIRT (11) (15) (19)

Touchtex[™] technology with superior color retention, soil release and wickability ∘ Banded collar with sewn-in stays ∘ Stocked blank

4.25 oz. Poplin, 65% Polyester / 35% Cotton Country of Origin: Imported

SP24AC	SHORT SLEEVE (Reg) S-3XL		
SP14AC	LONG SLEEVE (Reg) S-3XL, (Long) M-2XL		
COLOR:	NAVY / GREY WITH NAVY / RED STRIPING		





GEOMETRIC MICRO-CHECK WORK SHIRT 🕕 🕼 🖤 蔡 辯 🌆

Touchtex[™] technology with superior color retention, soil release and wickability ∘ Two-piece, lined collar with sewn-in stays ∘ Seven tortoise shell buttons ∘ Two button-thru, hex-style pockets with bartacked pencil stall on left pocket

3.75 oz. Poplin, 65% Polyester / 35% Cotton Country of Origin: Imported





DURASTRIPE® WORK SHIRT 🕕 🕼 🛞 🖗 🌌 🌆

Touchtex[™] technology with superior color retention, durable press, soil release and wickability ∘ Two-piece, lined collar with sewn-in stays ∘ Six-button front with button at neck ∘ Two button-thru, hex-style pockets with bartacked pencil stall on left pocket

4.25 oz. Poplin, 65% Polyester / 35% Cotton Country of Origin: Imported

SP24	SHORT SLEEVE (Reg) S-3XL		
SP14	LONG SLEEVE (Reg) S-3XL, (Long) L-2XL		
COLOR:	ML, NL, RC		
ML medium blue / light blue twin stripe	NL navy / light blue twin stripe	RC charcoal / red twin stripe	



SPECIALIZED POCKETLESS WORK SHIRT 🛛 🖤 🕼 🗮 🌌 🌆

Touchtex[™] technology with superior color retention, durable press, soil release and wickability ∘ Two-piece convertible collar with sewn-in stays ∘ Seven stainless steel gripper closures ∘ Gripper closure on sleeve cuff ∘ No pockets ∘ Women's companion (SP15 / SP25) shown on page 82

4.25 oz. Poplin, 65% Polyester / 35% Cotton Country of Origin: Imported

SP26	SHORT SLEEVE (Reg) S-6XL, (Long) L-4XL			
SP16	LONG SLEEVE (Reg) S-5XL, (Long) M-4XL			
COLOR:	LA, LB, LT, NV, WH			
LA light grey	LB light blue	LT light tan	NV navy	WH white

PLEASE NOTE: SIZES MAY VARY BY COLOR. REFER TO THE 2014 VF IMAGEWEAR WHOLESALE PRODUCT GUIDE.







WRINKLE-RESISTANT COTTON WORK SHIRT (1) (1) (1) (1) (1)

Easy-care finish \circ Two-piece collar with sewn-in stays \circ Seven-button front including button at neck \circ Two button-thru, hex-style pockets with bartacked pencil stall on left pocket

6 oz. Twill, 100% Wrinkle-resistant Cotton Country of Origin: Imported

SC40	SHORT SLEEVE (Reg) S-4XL, (Long) L-4XL
SC30	LONG SLEEVE (Reg) S-5XL, (Long) L-4XL
COLOR:	DN, GG, KH, LB, NV, OR, PB, SG, WH





SPECIALIZED POLYESTER WORK SHIRT

Touchtex[™] technology with superior color retention, soil release and wickability ∘ Two-piece, convertible collar with sewn-in stays and stainless steel gripper closure ∘ Seven-gripper front on SS26 and SS16 ∘ Gripper closure on sleeve cuff ∘ No pockets

5 oz. Poplin, 100% Spun Polyester Country of Origin: Imported

SS26	SHORT SLEEVE (Reg) S-4XL, (Long) L-4XL
COLOR:	MB, WH
SS16	LONG SLEEVE (Reg) S-4XL, (Long) L-3XL
COLOR:	wн
MB medium blue	WH white



COTTON WORK SHIRT (1) (15 (19) M46

Two-piece, lined collar with no stays \circ Six-button front with button at neck \circ Two button-thru, hex-style pockets with bartacked pencil stall on left pocket \circ Separate two-piece yoke

5.25 oz. Twill, 100% Cotton Country of Origin: Imported

SC20	SHORT SL	EEVE (Reg) S-	4XL, (Long)	L-3XL		
COLOR:	GG, KH, LB,	NV, PB				
SC10	LONG SLEE	VE (Reg) S-5	XL, (Long) I	M-4XL		
COLOR:	GG, KH, LB,	NV, PB, SG, W	н			
GG graphite grey	KH khaki	LB light blue	NV navy	PB postman blue	SG spruce green	WH white



SPECIALIZED COTTON WORK SHIRT (1) (15) (19) 146

Two-piece, lined collar with sewn-in stays \circ Seven stainless steel gripper closures \circ Pocketless \circ Separate two-piece back yoke \circ Gripper closure on sleeve cuff

5.25 oz. Twill, 100% Cotton Country of Origin: Imported

SC16	LONG SLEEVE (Reg) S-3XL, (Long) L-2XL		
COLOR:	LB, NV, WH		
IB light blue	NV navy	WH white	







MICROCHECK UNIFORM SHIRT 🕕 🕼 🐨 🕸 斑 🜆

Touchtex[™] technology with superior color retention, soil release and wickability ∘ Yarn-dyed microchecks ∘ Two-piece, lined, banded collar with sewn-in stays ∘ Six tortoise shell buttons with button at neck ∘ Two button-thru, hex-style pockets with bartacked pencil stall on left pocket

3.5 oz. Poplin, 65% Polyester / 35% Combed Cotton Country of Origin: Imported

SP20	SHORT SLEEVE (Reg) S-6XL, (Long) L-5XL
SP10	LONG SLEEVE (Reg) S-6XL, (Long) M-4XL
COLOR:	ЕХ, НК, КВ







WORK NMOTION® SHIRT 🔬 🗈 🕼 🔅 🗮 🌌 🌆

Touchtex[™] technology with superior color retention, durable press, soil release and wickability ∘ Memory stretch yarns for flexibility ∘ Two-piece convertible collar with sewn-in stays ∘ Seven-button front ∘ Two button-thru, hex-style pockets with bartacked pencil stall on left pocket ∘ Women's companion (SE33 / SE43) shown on page 82

4.25 oz. Stretch Poplin, 75% Polyester / 25% Cotton Country of Origin: Imported

SE24	SHORT SLEEVE (Reg) S-3XL, (Long) L-2XL
SE14	LONG SLEEVE (Reg) S-3XL, (Long) L-XL
COLOR:	LB, NV







MINI-PLAID UNIFORM SHIRT 🕕 🕼 🐨 徽 擁 🌆

Touchtex[™] technology with superior color retention, soil release and wickability ∘ Yarn-dyed microchecks ∘ Relaxed fit ∘ Two-piece, lined, banded collar with sewn-in stays ∘ Seven tortoise shell buttons with button at neck ∘ One button-thru, rounded left chest pocket

3.5 oz. Poplin, 65% Polyester / 35% Cotton Country of Origin: Imported

SP84	SHORT SLEEVE (Reg) XS-3XL
SP74	LONG SLEEVE (Reg) S-3XL
COLOR:	GB, WB
GB grey / blue plaid	WB white / blue plaid



HEATHERED POPLIN UNIFORM SHIRT 🕕 🕼 💓 🌌 🌆

Durable press finish for a clean, crisp appearance and less ironing \circ Two-piece, lined, banded collar with sewn-in stays \circ Seven tortoise shell buttons \circ Two button-thru, hex style pockets with pocket flaps \circ Left pocket has top entry and pencil stall

4.25 oz. Heathered Poplin, 65% Polyester / 35% Cotton Country of Origin: Imported

SH20	SHORT SLEEVE (Reg) S-3XL
SH10	LONG SLEEVE (Reg) S-3XL, (Long) L-2XL
COLOR:	CH, NV
CH charcoal	NV naw



UTILITY UNIFORM SHIRT 🕕 🕼 🗰 🌌 🌆

Pre-cure durable press for a clean, crisp appearance and less ironing \circ Topstitched, lined collar with sewn-in stays \circ Seven-button front \circ Two button-thru, hex style flap pockets with pencil stall on left pocket \circ Longer length \circ Pairs well with PT62 Utility Uniform Pant on page 45

5.25 oz. Twill, 65% Polyester / 35% Cotton Country of Origin: Imported

ST62	SHORT SLE	EVE (Reg) S-4	4XL	
ST52	LONG SLEE	VE (Reg) S-42	KL, (Long) L-	2XL
COLOR:	ВК, СН, КН,	NV, SV		
BK black	CH charcoal	KH khaki	NV navy	SV silver







MEN'S SOLID RIPSTOP SHIRT 🕕 🕼 🐨 🎊 🌌

Pre-cure durable press with soil release and wickable finish \circ Seven-button front, including button at neck \circ Two-piece, lined, banded, topstiched collar with sewn-in stays \circ Two button-thru functional flapped pockets with angled bartacks, sewn-down pencil stall on left pocket \circ Center front placket \circ Separate two-piece yolk \circ Straight hem with side vents

4.25 oz. Stretch Poplin Ripstop, 65% Polyester / 35% Cotton Country of Origin: Imported

SY60	SHORT SLEEVE (Reg) S-3XL, (Long) L-2XL
SY50	LONG SLEEVE (Reg) S-3XL, (Long) L-2XL
COLOR:	BK, CH, GY, KH, LB, NV



ripstop fabric detail







STRIPED DRESS UNIFORM SHIRT

Touchtex[™] technology with superior color retention, soil release, durable press and wickability ∘ Two-piece, lined, banded collar with sewn-in stays ∘ Lined seven-button front placket ∘ Two button-thru, hex-style flap pockets with pencil stall on left pocket ∘ Separate two-piece yoke

4.25 oz. Poplin, 65% Polyester / 35% Cotton Country of Origin: Imported

SP60	SHORT SLEEVE (Reg) S-4XL, (Long) L-4XL
SP50	LONG SLEEVE (Reg) S-4XL, (Long) L-3XL
COLOR:	CW, RW
CW white /	RW red /

CW white / charcoal stripe

RW red / white stripe



SOLID DRESS UNIFORM SHIRT

Touchtex[™] technology with superior color retention, soil release, durable press and wickability ∘ Two-piece, lined, banded collar with sewn-in stays ∘ Lined seven-button front placket ∘ Two button-thru, hex-style flap pockets with pencil stall on left pocket ∘ Separate two-piece yoke

4.25 oz. Poplin, 65% Polyester / 35% Cotton Country of Origin: Imported

SP60	SHORT SLEEVE (Reg) S-5XL, (Long) L-4XL		
SP50	LONG SLEEVE (Reg) S-4XL		
COLOR:	LA, LT, MB, W	Ή	
LA light grey	LT light tan	MB petrol blue	WH white





DELUXE HEAVYWEIGHT COTTON SHIRT

Wrinkle-resistant \circ Two-piece, lined collar with sewn-in stays \circ Seven-button front \circ Two button-thru, hex-style flap pockets with pencil stall on left pocket \circ Separate two-piece yoke

8.5 oz. Twill, 100% Wrinkle-resistant Cotton Country of Origin: Imported

SC70	LONG SLEEVE (Reg) S-4XL, (Long) L-2XL
------	---------------------------------------





DELUXE DENIM SHIRT 🛞 💵

Western style \circ Contrasting topstitch treatment \circ Banded, two-piece, lined collar with sewn-in stays \circ Six pearlized snaps with button at neck \circ Two flap pockets with snap closures and pencil stall on left pocket

10 oz. Fineweave Denim, 100% Cotton Country of Origin: Imported

SD78	LONG SLEEVE (Reg) S-4XL, (Long) M-4XL				
COLOR:	DN				

DN denim







DELUXE UNIFORM SHIRT

Touchtex[™] technology with superior color retention, soil release and wickability ∘ Two-piece, lined, banded collar with sewn-in stays ∘ Lined placket with seven-button closure ∘ Two button-thru, hex-style flap pockets with pencil stall on left pocket ∘ Separate two-piece yoke

4.5 oz. Mock Oxford, 65% Polyester / 35% Cotton Country of Origin: Imported

SL60	SHORT SLEEVE (Reg) S-5XL, (Long) M-4XL		
SL50	LONG SLEEVE (Reg) S-4XL, (Long) M-4XL,		
	(X Long) L-2XL		
COLOR:	WB		





DELUXE WESTERN STYLE SHIRT (1) (15) (19) MI10

Western-style front/back yoke \circ Two-piece, banded, lined collar with sewn-in stays \circ Simulated pearl gripper-front with button at neck \circ Two spade-style pockets with functional flaps, pearl gripper closure and pencil stall on left pocket

4 oz. Chambray, 65% Polyester / 35% Cotton Country of Origin: Imported

SC24	SHORT SLEEVE (Reg) S-4XL, (Long) L-3XL			
SC14	LONG SLEEVE (Reg) S-3XL, (Long) M-3XL			
COLOR:	LB			
<i></i>				

LB light blue





WRANGLER® DENIM SHIRT 💷 🌆

Two-piece, lined, banded, button-down collar \circ Left chest pocket with pencil stall and button closure \circ Two-needle topstitching \circ Single button sleeve placket \circ Double layer back yoke

6.5 oz. Denim, 100% Cotton Country of Origin: Imported

SD20	SHORT SLEEVE (Reg) M-3XL
SD10	LONG SLEEVE (Reg) M-3XL
COLOR:	MS
MS medium stone	



EASY CARE DRESS SHIRT (L) (LS (W) [10]

Easy-care finish • Two-piece, lined, banded, button-down collar • Seven-button front • One hemmed, spade-style pocket with triangular stitched corners • Double-pleated sleeve with tailored placket and cuff on long sleeve style

4.25 oz. Piece-dyed Mock Oxford, 65% Polyester / 35% Combed Cotton Country of Origin: Imported

SS46	SHORT SLEEVE (Reg) S-4XL, (Long) L-3XL	
SS36	LONG SLEEVE (Reg) S-3XL	_
COLOR:	LB, WH	
LB light blue	WH white	



EXECUTIVE OXFORD DRESS SHIRT 🖤 🕼 🗰 謎 🌌 🌆

Soft, easy-care finish with wrinkle resist, soil release and wickable finish Two-piece, lined, banded, button-down collar spade-style pocket with triangular bartacks Two-piece yoke Box-pleated back Tailored sleeve placket on long sleeve style Women's companion (SR61 / SR71) shown on page 84

4.75 oz. Yarn-dyed Oxford, 60% Combed Cotton / 40% Polyester Country of Origin: Imported

SR60	SHORT SLEEVE (Neck) 14.5 - 22.5				
SR70	LONG SLEEVE (Neck) 14.5 - 21.5				
COLOR:	BS, FB, GS, GY	′, LB, WH (5 oz	z.)		
BS blue / white stripe	FB french blue	GS grey / white stripe	GY solid grey	LB light blue	WH white





POPLIN DRESS SHIRT 🖤 🗉 🕼 🏟 🌌 💵

Touchtex[™] technology with superior color retention, soil release, durable press and wickability ∘ Two-piece, lined, banded, buttondown collar ∘ Seven wood-tone button front ∘ Double-pleated sleeve with tailored placket and cuff on long sleeve style ∘ Box-pleated back ∘ Longer length ∘ Women's companion (SP81/ SP91) shown on page 83

4.25 oz. Poplin, 65% Polyester / 35% Cotton Country of Origin: Imported

SP80	SHORT SLEEVE (Reg) S-5XL, (Long) L-2XL		
SP90	LONG SLEEVE (Reg) S-5XL		
COLOR:	BK, BY, KH, LB, NV, RB, RD, SV, WH		





MERIDIAN PERFORMANCE TWILL SHIRT 🖤 🐨 💵

Dual-action stain repel / soil release \circ Button-down collar \circ Roomy left chest pocket with reinforced pencil stall \circ Sevenbutton front \circ Felled side seams and underarm seams \circ Back yoke and side pleats \circ Women's companion (1T11 / 1T21) shown on page 85

5 oz. Twill, 65% Polyester / 35% Cotton Fine Line Twill Country of Origin: Imported

1 T22	SHORT SLEEVE (Reg) S-6XL
1T12	LONG SLEEVE (Reg) S-6XL, (Long) L-3XL
COLOR:	BK, BU, EM, KH, LB, NV, RB, RD, SD, SP, ST, WH









COTTON CONTRAST DRESS SHIRT

Easy-care, wrinkle-resistant fabric \circ Two-piece, lined, banded, button-down collar \circ Seven tortoise shell button front \circ One button-thru, hex-style pocket with topstitching \circ Box-pleated back \circ Tailored sleeve placket on long sleeve style \circ Separate two-piece, topstitched yoke with contrasting inside yoke and collar band

6 oz. Twill, 100% Cotton Country of Origin: Imported

SC64	SHORT SLEEVE (Reg) S-3XL			
SC74	LONG SLEEVE (Reg) S-3XL			
COLOR:	BR, NV, ST			

 ${\bf BR}$ burgundy / navy





SOLID CAMP SHIRT 🛞 M12

Stain repel / soil release \circ Convertible collar \circ Dyed-to-match, button-front closure \circ Roomy left chest pocket \circ Back yoke and side pleats \circ Straight tail hem with side vents

3.5 oz. Poplin, 65% Polyester / 35% Ringspun Cotton Country of Origin: Imported

1P24	SHORT SL	EEVE (Reg) S	S-4XL	
COLOR:	BK, BU, EM	, KH, NV, RB		
BK black	BU burgundy	EM emerald	KH khaki	
NV navy	RB royal blue			





PERFORMANCE KNIT® 50/50 BLEND PIQUÉ SHIRT

Soil release with wicking properties \circ Superior color retention \circ Rib knit fashion collar \circ Three tortoise shell buttons with lined placket \circ One hemmed, spade-style pocket with triangular bartacks \circ Hemmed sleeves

5.5 oz. Piqué Knit, 50% Polyester / 50% Cotton Country of Origin: Imported

SK28	(Reg) S-5X	L		
COLOR:	BK, BR, HG, LA, LB, NV, RB, RD, WH			
BK black	BR burgundy	HG hunter green	LA light grey	
LB light blue	NV navy	RB royal blue	RD red	WH white



SPECIALIZED POCKETLESS KNIT 50/50 Blend Piqué Shirt (L) (LS (M) (M) (M) (M)

Soil release with wicking properties \circ Superior color retention and shrinkage control \circ Rib knit fashion collar \circ Three-gripper front with lined placket \circ Hemmed sleeves \circ Pocketless

5.5 oz. Piqué, 50% Polyester / 50% Cotton Country of Origin: Imported

SK58	(Reg) S-4XL		
COLOR:	LB, NV, WH		
IR light blue	NV navv	WH white	







PERFORMANCE KNIT® CONTRAST TRIM SHIRT

Soil release with wicking properties \circ Superior color retention and shrinkage control \circ Rib knit collar with ¼" contrast stripe \circ Three tortoise shell buttons with contrast-lined placket \circ One hemmed, spade-style pocket with triangular bartacks

5.5 oz. Knit, 50% Polyester / 50% Cotton Country of Origin: Imported

SK14	(Reg) S-4XL			
COLOR:	BN, GB, HT, T	В		
BN burgundy / navy	GB light grey / black	HT hunter / tan	TB tan / black	



PERFORMANCE KNIT® RAISED JERSEY SHIRT

Soil release with wicking properties \circ Superior color retention and shrinkage control \circ Textured raised jersey knit with coordinated stripe trim \circ Rib knit collar with contrast striping \circ Three tortoise shell buttons \circ One hemmed, spade-style pocket

5.75 oz. Textured Jersey Knit, 50% Polyester / 50% Cotton Country of Origin: Imported

SK50	(Reg) S-4XL	
COLOR:	BK, MB, NV	
BK black	MB medium blue	NV navy





PERFORMANCE KNIT® TWILL SHIRT (11) (15) (11) [11]

Soil release with wicking properties \circ Superior color retention and shrinkage control \circ Rib knit collar with contrast striping \circ Three tortoise shell buttons with lined placket \circ One hemmed, spade-style pocket with triangular bartacks

7 oz. Twill Weave Knit, 50% Polyester / 50% Cotton Country of Origin: Imported

SK52	(Reg) S-4)	<l.< th=""><th></th></l.<>	
COLOR:	BK, BR, MG	, NV	
BK black / charcoal	BR burgundy / black	MG moss green / navy	NV navy / medium blue



PERFORMANCE KNIT® POLYESTER SOLID SHIRT 🕕 🕼 🐨 🐋 🌆

Soil release with wickable finish \circ Hydrophilic Moisture Management System for better wickability \circ Superior color retention \circ Rib knit collar \circ Three tortoise shell buttons with lined placket \circ One hemmed, spade-style pocket with triangular bartacks

6 oz. Piqué, 100% Spun Soft-hand Polyester Country of Origin: Imported

-				
SK02	(Reg) S-62	XL		
COLOR:	AH, BK, BR, HG, KH, MB, NV, RB, RD, WH			
AH ash	BK black	BR burgundy	HG hunter green	KH khaki
MB medium blue	NV navy	RB royal blue	RD red	WH white



PERFORMANCE KNIT® DIAMOND PATTERN SHIRT 🕕 🕼 🛞 🐋 🌆

Soil release with wickable finish \circ Hydrophilic Moisture Management System for better wickability \circ Superior color retention \circ Rib knit collar with contrast striping \circ Three tortoise shell buttons with lined placket \circ One hemmed, spade-style pocket with triangular bartacks \circ Split "V" side seam

6 oz. Diamond Pattern Knit, 100% Spun Soft-hand Polyester Country of Origin: Imported

SK08	(Reg) S-4XL
COLOR:	BG, CB, NS





PLEASE NOTE: SIZES MAY VARY BY COLOR. REFER TO THE 2014 VF IMAGEWEAR WHOLESALE PRODUCT GUIDE.





PERFORMANCE KNIT® BIRDSEYE SHIRT 🕕 🕼 🐨 🐋 🌆

Soil release with wickable finish \circ Superior color retention \circ Hyrdrophillic Moisture Management System for better wickability \circ Superior shrinkage control \circ Rib knit collar with ¼" contrast striping \circ Three tortoise shell buttons with lined placket \circ One hemmed, spade-style pocket with triangular bartacks

5.25 oz. Birdseye Knit, 100% Polyester Country of Origin: Imported

SK94	(Reg) S-5XL
	B 12 BB2

COLOR: BK, NV





PERFORMANCE KNIT® POLYESTER Metroplaid Shirt (1) (15) (19) 🐋 🌆

Soil release with wickable finish \circ Hydrophilic Moisture Management System for better wickability \circ Superior color retention \circ Rib knit collar with contrast striping \circ Three tortoise shell buttons with lined placket \circ One hemmed, spade-style pocket with triangular bartacks

5.5 oz. Piqué Knit, 100% Spun Soft-hand Polyester Country of Origin: Imported

SK30	(Reg) XS-6X	L
COLOR:	BL, BU, CH	
BL blue / navy / white	BU burgundy / black / white	CH charcoal / black / white



POLYESTER MESH PERFORMANCE POLO

Matching rib knit collar • Three-button placket • Topstitched shoulders and armholes • Set-in sleeves • Augusta® branded • Women's companion (SK47) on page 86 • Contact your Customer Service Representative for an accurate delivery schedule

5.25 oz. Closed-hole Mesh, 100% Polyester Country of Origin: Imported











BLENDED SOFT KNIT SHIRT 🔬 🕬 🌌 💵

Durable press finish for a clean, crisp appearance and less ironing Soil release with wickable finish Superior color retention Superior shrinkage control Rib knit fashion collar Three tortoise shell buttons with lined placket Women's companion (SK11) shown on page 86

6.5 oz. Lacoste Knit, 50% Cotton / 50% Polyester Country of Origin: Imported

SK82	WITH POCKET (Reg) S-5XL
COLOR:	BK, KH, LB, NV, RB, RD, WH
SK72	WITHOUT POCKET (Reg) XS-5XL
COLOR:	BK, BS, BU, EM, GO, JD, KH, LB, MB, NV, PU, RB, RD, SD, SV, WH







Corded rib trim collar and cuffs \circ Back neck locker patch \circ Forward shoulders \circ Twill-taped collar seam and side vents \circ Drop tail \circ Inner Harbor[®] branded \circ Women's companion (5702) shown on page 86

7 oz. Piqué, 100% Combed Ringspun Cotton Country of Origin: Imported

7702	WITH POCKE	T (Reg) S-3X	L
COLOR:	NV		
7701	WITHOUT PO	DCKET (Reg) S	S-5XL
COLOR:	BB, BK, BR, B	U, HG, NV, RY,	SL, ST, WH
BB blueberry	BK black	BR brick red	BU burgundy
HG hunter green	NV navy	RB royal blue	SL steel grey
ST stone	WH white		



MOCK TURTLENECK 🛞 🔟

Spandex rib collar and cuffs • Taped neck and shoulder seams • Double-needle hemmed bottom

7 oz. 100% Premium Jersey Cotton Country of Origin: Imported

8301	S-3XL
COLOR:	BK, NV
BK black	NV navy







1 - 5





DURA-KAP[®] INDUSTRIAL PANT

Touchtex[™] technology with superior color retention and soil release ∘ Traditional easy fit ∘ Folder-set waistband with outlet and button closure for a comfortable fit ∘ Slackstyle front pockets and two set-in hip pockets; left pocket has button closure ∘ Women's companion (PT21) shown on page 87

7.5 oz. Twill, 65% Polyester / 35% Cotton Country of Origin: Imported

PT20 28-60

COLOR: BK, BN, CH, KH, NV, SG, WH





PT22BK

MEN'S MODERN FIT INDUSTRIAL PANT

Touchtex[™] technology with superior color retention and soil release ∘ Folder-set interior waistband with button and single hook-and-eye closure ∘ No exterior buttons ∘ Slack-style front pockets and two set-in hip pockets

7.5 oz. Twill, 65% Polyester / 35% Cotton Country of Origin: Imported

 PT22
 28-46

 COLOR:
 BK, NV





PT10CH

RED-E-PREST® WORK PANT

Touchtex[™] technology with superior color retention and soil release ∘ Easy fit ∘ No-roll waistband that maintains a crease and withstands abrasion through industrial laundry processing ∘ Two front pockets and two set-in hip pockets; left pocket has button closure

8 oz. Twill, 65% Polyester / 35% Cotton Country of Origin: Imported

PT10 26-62 COLOR: BK, BN, CH, GY, NV, PB, RB, SG, TN, WH









PT60SG

ELASTIC INSERT WORK PANT

Touchtex[™] technology with superior color retention and soil release ∘ Bend, stretch and twist in complete comfort ∘ Easy fit ∘ Self-fabric waistband with side elastic waist inserts ∘ Two front pockets and two set-in hip pockets; left pocket has button closure ∘ Women's companion (PT61) shown on page 87

7.5 oz. Twill, 65% Polyester / 35% Cotton Country of Origin: Imported

PT60	27/28 - 57/58	8	
COLOR:	BK, BN, CH, KH,	NV, SG, TN, WI	4
BK black	BN brown	CH charcoal	KH khaki
NV navy	SG spruce green	TN tan	WH white



JEAN-CUT PANT

Touchtex[™] technology with superior color retention and soil release ∘ Soft-hand twill ∘ No-roll waistband that maintains a crease and withstands abrasion through industrial laundry processing ∘ Frontier-style front pockets and patch hip pockets ∘ Slightly tapered leg ∘ Double-needle felled seam riser

PT50	28-50		
COLOR:	CB, CH, NV, S	G	
CB chocolate brown	CH charcoal	NV navy	SG spruce green





PT62NV

UTILITY UNIFORM PANT

Full cut, straight-leg styling o Folder-set waistband with outlet and extra wide belt loops and hook-and-eye closure • Slack-style front pockets and two set-in hip pockets; left pocket has button closure o Pairs well with ST52 and ST62 Utility Uniform Shirts on page 26

8.5 oz. Twill, 65% Polyester / 35% Cotton Country of Origin: Imported





PT32KH

PLEATED WORK PANT

Touchtex[™] technology with superior color retention and soil release • Classic silhouette with double front pleats • Folder-set waistband with outlet and button closure o Slack-style front pockets and setin hip pockets; left pocket has button closure









PT38BK

PLEATED TWILL PANT



Touchtex[™] technology with superior color retention and soil release ∘ A tailored classic ∘ Relaxed fit with straight-leg styling ∘ Hook-and-eye closure ∘ Double front pleats ∘ Two slack-style front pockets and two set-in hip pockets; left pocket has button closure ∘ Women's companion (PT39) shown on page 88

8 oz. Twill, 65% Polyester / 35% Cotton Country of Origin: Imported





PT88CH

INDUSTRIAL CARGO PANT

Touchtex[™] technology with superior color retention and soil release ∘ Updated utility-style cargo pants offer an easy fit ∘ Slack-style front pockets and two set-in hip pockets; left pocket has button closure ∘ Two bellow cargo pockets with pocket flaps and snap closures ∘ Women's companion (PT89) on page 90





The first IL-friendly stretch fabric \circ Relaxed, modern fit that combines the durability of a work pant with the comfort of a jean \circ Double-needle stitching \circ Concealed, no-scratch waistband button \circ Invisible stretch waistband expands up to 3 additional inches \circ Wide, reinforced belt loops \circ Reinforced, deep front pocket bags \circ Two jean-style front pockets, two oversized hip pockets, no-scratch cargo pocket on left leg and unique double-pocket design on right leg \circ Reinforced knees with strategically placed darts \circ Full inseam gusset \circ Relaxed cut leg fits easily over work boots \circ New Shop Short (PT4A) with similar features on page 55

8 oz. Twill, 54% Polyester / 42% Cotton / 4% Spandex Country of Origin: Imported

PT2A	30-50
COLOR:	BK, CH, NV





stretch canvas fabric detail



47







PT2CKH

CELL PHONE POCKET PANT

Touchtex[™] technology with superior color retention and soil release ∘ Traditional easy fit ∘ Folder-set waistband with outlet and button closure for a comfortable fit ∘ Slackstyle front pockets and two set-in hip pockets; left pocket has button closure ∘ Speciallydesigned pocket with concealed closure on side seam for easy access and comfort

PT2C	28-50
COLOR:	BK, CH, KH, NV





PC10NV

COTTON WORK PANT

Easy fit \circ Folder-set waistband with outlet and button closure \circ Slack-style front pockets and two set-in hip pockets; left pocket has button closure

8.5 oz. Twill, 100% Pre-shrunk Cotton Country of Origin: Imported

PC10	28-56	
COLOR:	CH, NV, SG	
CH charcoal	NV navy	SG spruce green



WRINKLE-RESISTANT COTTON WORK PANT (L) (L) (W) 😹

Easy fit \circ Folder-set waistband with outlet and button closure \circ Slack-style front pockets and two set-in hip pockets; left pocket has button closure

8.5 oz. Twill, 100% Wrinkle-resistant Cotton Country of Origin: Imported









PC46KH

PLEATED FRONT COTTON PANT

Premium soft-hand cotton \circ Double front pleats \circ Two slack-style front pockets and two set-in hip pockets; left pocket has button closure

7.5 oz. Twill, 100% Cotton with Mechanical Stretch Country of Origin: Imported





PLAIN FRONT COTTON PANT

Premium soft-hand cotton \circ Two slack-style front pockets and two set-in hip pockets; left pocket has button closure \circ Women's companion (PC45) shown on page 89

7.5 oz. Twill, 100% Cotton with Mechanical Stretch Country of Origin: Imported







PC76KH

COTTON CARGO PANT

Relaxed fit \circ Jean-style waistband with button closure \circ Slack-style front pockets and back patch pockets with flaps and snap closures \circ Two bellow cargo pockets with pocket flaps and snap closures

8.5 oz. Twill, 100% Wrinkle-resistant Cotton Country of Origin: Imported





WORK NMOTION® PANT

Fabric created exclusively for Red Kap® Technologically-crafted polyester for permanent comfort wear Memory stretch yarns for flexibility Easy fit with straight leg Folder-set waistband with outlet and button closure for a comfortable fit Two front pockets and two set-in hip pockets; left pocket has button closure Women's companion (PZ33) shown on page 89

7.75 oz. Stretch Twill, 80% Polyester / 20% Cotton Country of Origin: Imported

PZ20	28-52	
COLOR:	BK, KH, NV	
BK black	KH khaki	NV navy



PS56WH

SPECIALIZED WORK PANT

Touchtex[™] technology with superior color retention and soil release ∘ Folder-set waistband with outlet and hook-andeye closure ∘ Slack-style front pockets and two set-in hip pockets ∘ No buttons on garment

8 oz. Twill, 65% Polyester / 35% Cotton Country of Origin: Imported

PT56	30-42
COLOR:	₩Н
	Spun Polyester igin: Imported
PS56	30-44
COLOR:	WH

REDKAP

WH white

PLEASE NOTE: SIZES MAY VARY BY COLOR. REFER TO THE 2014 VF IMAGEWEAR WHOLESALE PRODUCT GUIDE.





PT42KH

PLAIN FRONT SIDE ELASTIC SHORT 🕕 🚯 🛞 🀲 🌌

Touchtex[™] technology with superior color retention and soil release ∘ Self-fabric waistband with side elastic inserts • Two slack-style front pockets and two set-in hip pockets; left pocket has button closure o 10" inseam

8 oz. Twill, 65% Polyester / 35% Cotton • Country of Origin: Imported



PLAIN FRONT SHORT 🖤 🗉 🐨 🌌

Updated fit • Premium soft-hand cotton • Jean-style waistband with button closure on PC26 • Two slack-style front pockets and set-in hip pockets with button closure at left hip pocket • 10" inseam • Women's companion (PT27) shown on page 90

8.5 oz. Twill, 100% Wrinkle-resistant Cotton • Country of Origin: Imported

PC26	28-50			
COLOR:	KH, NV			
8 oz. Twill, t	65% Polyester / 3	5% Cotton o Co	untry of Origin: Importe	ed
PT26	28-50			
COLOR:	BK, TN			
7.25 oz. Twi	II, 65% Polyester.	/35% Cotton o	Country of Origin: Imp	orted
PT26	28-50			
COLOR:	BN, CH, NV, S	G		
BK black	BN brown	CH charcoal	KH khaki	
	GEND			
NV navy	SG spruce green	TN tan		



PT34CH

PLEATED FRONT SHORT 🕕 🕓 🛞 🏶

Touchtex[™] technology with superior color retention and soil release ∘ Folder-set waistband with outlet and button closure • Double front pleats • Two slack-style front pockets and set-in hip pockets; left pocket has button closure

8 oz. Twill, 65% Polyester / 35% Cotton Country of Origin: Imported

PT34	30-50		
COLOR:	BK, CH, KH, NV		
BK black	CH charcoal	KH khaki	NV naw



PT26BK







CARGO SHORT

Touchtex[™] technology with superior color retention and soil release ∘ Relaxed fit ∘ Slack-style front pockets ∘ Back patch pockets with flaps and snap closures ∘ Side bellow cargo pockets with flaps and snap closures ∘ 10" and 12" inseam available









COTTON CARGO SHORT

Relaxed fit in wrinkle-resistant cotton \circ Two slackstyle front pockets and back patch pockets with flaps and snap closures \circ Two bellow cargo pockets with pocket flaps and snap closures \circ 10" inseam

8.5 oz. Twill, 100% Wrinkle-resistant Cotton Country of Origin: Imported

PC86	30-50	
COLOR:	KH, NV	
KH khaki	NV navy	



CELL PHONE POCKET SHORT

Touchtex[™] technology with superior color retention and soil release ∘ Soft-hand twill ∘ Folder-set waistband with outlet and button closure ∘ Two slack-style front pockets and two set-in hip pockets; left pocket has button closure ∘ Specially-designed pocket with concealed closure placed on side seam for easy access and comfort ∘ 10" and 12" inseam available

8 oz. Twill, 65% Polyester / 35% Cotton Country of Origin: Imported

PT4C	28-50
COLOR:	ВК, КН
7 25 oz Twill	65% Palvastar / 25% Cattan

PT4C	28-50		
COLOR:	CH, NV		
BK black	CH charcoal	KH khaki	NV navy



SHOP SHORT

The first IL-friendly stretch fabric • Relaxed, modern fit that combines the durability of a work pant with the comfort of a jean • Double-needle stitching • Concealed, no-scratch waistband button • Invisible stretch waistband expands up to 3 additional inches • Wide, reinforced belt loops • Reinforced, deep front pocket bags • Two jean-style front pockets, two oversized hip pockets, no-scratch cargo pocket on left leg and unique double-pocket design on right leg • New Shop Pant (PT2A) with similar features on page 47

8 oz. Twill, 54% Polyester / 42% Cotton / 4% Spandex Country of Origin: Imported

PT4A	30-50
COLOR:	BK, CH, NV



stretch canvas fabric detail



*Shop Short available March 2014.







PD50DW

CLASSIC FIT JEAN



Classic fit with traditional rise sits at the natural waist \circ Slim through the seat and thigh \circ Slimmer leg opening that fits over work boots \circ Deep front pockets \circ Antique brass rivets \circ Decorative stitching on back pockets \circ Leatherette logo patch on back pocket

13.75 oz. Heavyweight Denim, 100% Cotton Country of Origin: Imported

PD50	28-50
COLOR:	DW





CLASSIC WORK JEAN

Classic fit with traditional rise sits at the natural waist \circ Slim through the seat and thigh \circ Slimmer leg opening that fits over work boots \circ Leatherette logo patch on back pocket \circ No rivets

13.75 oz. Heavyweight Denim, 100% Cotton Country of Origin: Imported

PD54	28-54
COLOR:	PW







PD52DN

CLASSIC RIGID JEAN

Tough denim for strength and wearability • Classic fit with traditional rise sits at the natural waist \circ Slim through the seat and thigh • Slimmer leg opening that fits over work boots • Leatherette logo patch on back pocket • No rivets

13.75 oz. Heavyweight Denim, 100% Cotton Country of Origin: Imported

PD52	29-50	
COLOR:	DN	

COLOR:





PD60PW

RELAXED FIT JEAN

Relaxed fit with traditional rise sits at the natural waist • Relaxed seat and thigh • Slightly tapered leg fits over work boots • Deep front pockets • Antique brass rivets • Decorative stitching on back pocket • Leatherette logo patch on back pocket

13.75 oz. Heavyweight Denim, 100% Cotton Country of Origin: Imported

PD60	28-54		
COLOR:	BW, PW, SW		
BW prewashed black	PW prewashed indigo	SW stonewash	







PD40PW

RELAXED ESSENTIAL JEAN

Prewashed fabric for added comfort • Relaxed fit with traditional rise sits at the natural waist • Relaxed seat and thigh \circ Deep front pockets \circ No rivets • Slightly tapered leg fits over work boots

13.75 oz. Denim, 100% Cotton Country of Origin: Imported

PD40	30-50
COLOR:	PW





W967DS

WRANGLER HERO® **5-STAR RELAXED FIT JEAN** HW R

Heavyweight cotton denim • Classic five-pocket styling \circ Plenty of room in the seat and thigh \circ Deep front pockets • Rivets at front pocket

13.75 oz. Heavyweight Denim, 100% Cotton Country of Origin: Imported

W976	32-46,
	30"-34" INSEAM
COLOR:	DS

COLOR:









WEBBED ADJUSTABLE BELT

Webbed adjustable \circ Leather closure with hook-and-loop, no-scratch buckle \circ Unisex

100% Nylon Country of Origin: Imported

AB14BK	M-L
COLOR:	BK



COTTON BALL KAP

Medium profile styling • Self fabric back belt

100% Cotton Twill Country of Origin: Imported

HB20	One size fits all
COLOR:	BK, NV, RD

BK black	NV navy	RD red







PD80PW

LOOSE FIT DUNGAREE

Loose fit with updated rise sits slightly below the natural waist \circ Full cut through the seat and thigh \circ Straight leg fits over the top of work boots \circ Two deep, scoop-front pockets and two oversized hip pockets \circ Double rule pocket on right leg, hammer loop on left leg \circ Bartacks at stress points \circ Decorative stitching on back pockets \circ Leatherette logo patch on back pocket

13.75 oz. Heavyweight Denim, 100% Cotton Country of Origin: Imported

PD80	28-50
COLOR:	PW, SW





PD70DW

LOOSE FIT JEAN

Loose fit with updated rise sits slightly below the natural waist \circ Full cut through the seat and thigh \circ Straight leg fits over the top of work boots \circ Deep front pockets \circ Antique brass rivets \circ Decorative stitching on back pockets \circ Leatherette logo patch on back pocket

13.75 oz. Heavyweight Denim, 100% Cotton Country of Origin: Imported

PD70	28-50
COLOR:	DW

DW dark stonewash



PD30BD

DUCK DUNGAREE



Extra strength and color retention \circ Loose fit sits slightly below the natural waist \circ Two deep, scoop-front pockets and large patch hip pockets \circ Rule pocket on right leg, hammer loop on left leg \circ Extra utility loop \circ Bartacks at stress points \circ Leatherette logo patch on back pocket

PD30	28-50	
COLOR:	BD, ND	
BD brown duck	ND navy duck	





outerwear

6



 $\label{eq:custom} \begin{array}{l} \textbf{CUSTOMIZATION} \circ \textbf{Black} \ \text{-} \ \text{silver} \ \text{reflective striping along sleeve length, logo embroidery} \\ \text{on left front} \circ \textbf{Navy} \ \text{-} \ \text{name badge emblem on right front, American flag emblem on} \\ \text{left upper sleeve} \circ \textbf{Charcoal} \ \text{-} \ \text{name badge emblem on left front} \end{array}$



SLASH POCKET JACKET 🕕 🕼 🖤 💵

Permanently lined with black quilted lining \circ Two-piece, topstitched collar with sewn-in stays \circ Two lower inset slash pockets and utility pocket on left sleeve \circ Two-button side waist adjustment \circ Waist-length

7.25 oz. Twill Shell: 65% Polyester / 35% Cotton Lining: 100% Polyester Insulation: 100% Polyester (insulation content may vary) Country of Origin: Imported

JT22	(Reg) S-6XL, (Long) M-5XL,
	(X Long) XL-3XL
COLOR:	BK, BN, CH, NV, SG





PERMA-LINED PANEL JACKET (II) (IS) (III) MI12

Permanently lined with black quilted lining \circ Two-piece, topstitched collar with sewn-in stays \circ Two lower inset, on-seam pockets and utility pocket on left sleeve \circ Hip-length

7.25 oz. Twill Shell: 65% Polyester / 35% Cotton Lining: 100% Polyester Insulation: 100% Polyester (insulation content may vary) Country of Origin: Imported JT50 (Reg) S-6XL, (Long) M-5XL, (X Long) XL-3XL COLOR: BK, BN, CH, NV, SG

CH charcoal



SOLID TEAM JACKET (L) (L) (M) M12

BN brown

Rib knit collar, cuffs and waistband \circ Two lower inset slash pockets and a utility pocket on sleeve \circ Mid-length \circ Compatible with Zip-in / Zip-out Liner (LN30) shown below

NV navy

SG spruce green

7.25 oz. Twill Shell: 65% Polyester / 35% Cotton Lining: 100% Polyester Insulation: 100% Polyester (insulation content may vary) Country of Origin: Imported

JT36 (Reg) S-3XL, (Long) L-2XL

COLOR: NV

NV navy

BK black



ZIP-IN / ZIP-OUT LINER (LS (W) M12

Inside patch pocket \circ Comfortable quilted nylon designed to be worn with the Solid Team Jacket (JT36) shown above

4.5 oz. 100% Nylon Lining: 100% Nylon Insulation: 100% Polyester (insulation content may vary) Country of Origin: Imported

LN30 (Reg) S-3XL, (Long) L-2XL

COLOR:

BK







PERMA-LINED SOLID TEAM JACKET (L) (LS (W) M12

Permanently lined with black quilted lining \circ Rib knit collar, cuffs and waistband \circ Two lower inset slash pockets and utility pocket on sleeve \circ Mid length

7.25 oz. Twill Shell: 65% Polyester / 35% Cotton Lining: 100% Polyester Insulation: 100% Polyester (insulation content may vary) Country of Origin: Imported

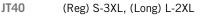




DUO-TONE TEAM JACKET (L) (IS (W) M12

Permanently lined with black quilted lining \circ Double-striped rib knit trim on cuffs, collar and waistband \circ Brass zipper closure \circ Two welted slash pockets \circ Mid length

8 oz. Twill Shell: 65% Polyester / 35% Cotton Lining: 100% Polyester Insulation: 100% Polyester (insulation content may vary) Country of Origin: Imported



COLOR: BC





NYLON CREW JACKET 🛞 M12

Water-resistant \circ Nylon-lined sleeves, fleece-lined body and stand-up collar \circ Front pockets with zipper closure and one interior chest pocket \circ Zip-in armhole for easy embroidery \circ Elastic waistband and elastic cuffs with hook-and-loop adjustment tabs

Shell: 100% Nylon Body Lining: 100% Polyester Fleece Sleeve Lining: 100% Nylon Taffeta Country of Origin: Imported







Waist-length with rear kidney flap • Rib knit collar • Side elastic inserts • Front patch pockets • Solid brass zipper

7.25 oz. Twill Shell: 65% Polyester / 35% Cotton Lining: 100% Polyester Insulation: 100% Polyester (insulation content may vary) Country of Origin: Imported

VT22 (Reg) S-3XL, (Long) L-2XL



CH charcoal



SYSTEMS JACKET I MI2

NV navy

Water-resistant o Body lined with fleece o Reversible zip-in / zip-out vest with fleece lining o Stand-up collar with stow away hood o Zipper front with storm flap • Front pockets with zipper closures • Elastic cuffs and waistband

Shell: 100% Nylon Body Lining: 100% Polyester Fleece Sleeve Lining: 100% Nylon Country of Origin: Imported		
JN30	(Reg) S-5XL	
COLOR:	BK, NV	
PK block	NV naw	



reversible zip-in / zip-out vest



HEAVYWEIGHT PARKA 🛞 M12

flap with nylon snap o Two concealed zippered pockets at waist, zippered pocket on left bicep • Pencil stall on underside of storm flap \circ Double entry lower pockets \circ Bungee cord waist adjustments \circ Hip length

Shell: 65% Polyester / 35% Cotton Lining: 100% Nylon Taffeta Insulation: 100% Polyester (insulation content may vary) Country of Origin: Imported



BK black

PLEASE NOTE: SIZES MAY VARY BY COLOR. REFER TO THE 2014 VF IMAGEWEAR WHOLESALE PRODUCT GUIDE.





SOFT SHELL JACKET (L) (LS (W) M12

Fabric has four-way stretch for comfort and ease of movement \circ Wind and water-resistant \circ Soft shell has polyester fleece inner lining for added comfort \circ Stand-up collar \circ Full-zip front with zipper garage \circ Front on seam pockets with zipper closure \circ Napoleon chest pocket \circ Hemmed cuffs have adjustable snaps \circ Adjustable drawstring bottom

10.5 oz. Soft Shell Shell: 92% Polyester / 8% Spandex Lining: 100% Polyester Fleece Country of Origin: Imported





BLENDED DUCK INSULATED VEST (1) (15) (19) M12

Rib knit collar \circ Concealed snaps with storm flap \circ Two angled slash pockets \circ Black quilted lining \circ Soil release with wicking \circ Wear it alone or snap it into the Blended Duck Chore Coat (JD24) shown below

10 oz. Duck Shell: 65% Polyester / 35% Cotton Lining: 100% Polyester Insulation: 100% Polyester (insulation content may vary) Country of Origin: Imported

VD22	(Reg) S-5XL
COLOR:	BD, ND
BD brown duck	ND navy duck



BLENDED DUCK CHORE COAT (IL) (IS) (III) MI2

Black quilted lining \circ Self lined collar \circ Two chest pockets and two lower double-entry pockets \circ Bi-swing back \circ Adjustable snap cuffs \circ Soil release with wicking \circ Compatible with Blended Duck Snap-on Hood (HD20) on page 69 \circ Compatible with Blended Duck Vest (VD22) shown above

10 oz. Duck Shell: 65% Polyester / 35% Cotton Lining: 100% Polyester Insulation: 100% Polyester (insulation content may vary) Country of Origin: Imported

 JD24
 (Reg) S-5XL

 COLOR:
 BD, ND



shown with snap-on hood (HD20) on page 69

BD brown duck

ND navy duck





HD20BD

BLENDED DUCK SNAP-ON HOOD 🕕 🕼 🖤

Black quilted lining • Drawstring with adjustable toggles • Hook-and-loop closure at front neck • Soil release and wicking • Compatible with the Blended Duck Chore Coat (JD24) on page 68 or Insulated Blended Duck Coverall (CD32) on page 79

10 oz. Duck Shell: 65% Polyester / 35% Cotton Lining: 100% Polyester Insulation: 100% Polyester (insulation content may vary) Country of Origin: Imported

HD20	One Size
COLOR:	BD, ND







BLENDED DUCK ZIP-FRONT HOODED JACKET (1) (1) (1) (1)

Black quilted lining \circ Lined hood with toggle closure \circ Front handwarmer pockets \circ Gored sleeves for ease of movement \circ Elastic waistband \circ Soil release with wicking

10 oz. Duck Shell: 65% Polyester / 35% Cotton Lining: 100% Polyester Insulation: 100% Polyester (insulation content may vary) Country of Origin: Imported

JD20	(Reg) S-5XL
COLOR:	BD, ND

BD brown duck ND navy duck











SHOP COAT (L) (LS (W) M12

Five concealed grippers \circ One-piece, notched lapel \circ Two chest pockets and two lower pockets \circ Two-pieced sleeve \circ Shaped center back seam \circ Side vent openings and back vent \circ 43 ½" length (based on size 42)

7.25 oz. Twill, 65% Polyester / 35% Cotton Country of Origin: Imported





ESD / ANTI-STATIC TECH COAT (15) (19) [12]

Six-gripper front \circ One-piece, notched lapel \circ Left chest pocket and two lower pockets \circ Adjustable gripper sleeves with grounding snap at cuff \circ 41 ½" length (based on size medium) \circ Special care required \circ MEETS ESD STM 2.1-1997 TEST METHODOLOGY

4 oz. Warp Knit, 94% Texturized Polyester / 6% Carbon Suffused Nylon Country of Origin: Imported

KK28	(Reg) S-3XL	
COLOR:	BL, WH	
BL electronic blue	WH white	





ESD / ANTI-STATIC COUNTER JACKET (15) (19) [12]

Five-gripper front \circ One-piece, notched lapel \circ Adjustable gripper sleeves with grounding snaps \circ Left chest pocket, two lower pockets \circ 33" length (based on size medium) \circ Special care required \circ MEETS ESD STM 2.1-1997 TEST METHODOLOGY

4 oz. Warp Knit, 94% Polyester / 6% Carbon Suffused Nylon Country of Origin: Imported

KK26	(Reg) S-3XL
COLOR:	BL, WH





ESD / ANTI-STATIC COVERALL (13) (19) [124]

Sized to be worn over clothes \circ Military-style collar with gripper at neck \circ Action back \circ Two set-in front pockets, chest pockets and patch hip pockets \circ Rule pocket on leg \circ Special care required \circ MEETS ESD STM 2.1-1997 TEST METHODOLOGY

4 oz. Warp Knit, 94% Texturized Polyester / 6% Carbon Suffused Nylon Country of Origin: Imported

CK44	(Short) M-L, (Reg) S-3XL, (Long) M-2XL
COLOR:	NV



NV navy











ZIP-FRONT COTTON COVERALL (IL) (LS) (HW) M 24

Sized to be worn over clothes • One-piece, topstitched collar • Concealed heavy-duty brass zipper \circ Zippers on chest pockets and back left pocket to keep items secure • Elastic waist inserts for fit and comfort \circ Adjustable snap cuffs on sleeves and takeup snaps on leg openings for protection • Action back for ease of movement

8.5 oz. Twill, 100% Cotton Country of Origin: Imported

CC18	(Reg) 36-60, (Long) 44-60
COLOR:	GY, KH, NV, RD





SPEEDSUIT (IL) (IS) (W) (**X** M24)

Touchtex[™] technology with superior color retention, soil release and wickability ∘ Safety-stitched main seams ∘ Two chest pockets, two set-in front pockets and two patch hip pockets ∘ Right chest pocket has functional flap ∘ Action back and elastic waist inserts ∘ Two-way brass zipper ∘ Vented cuffs with gripper closures on CP30

5 oz. Poplin, 65% Polyester / 35% Cotton Country of Origin: Imported

CP30	LONG SLE (Reg) S-3	EVE XL, (Long) M-XL
COLOR:	NV	
CP40	SHORT SI (Reg) S-4	.EEVE XL, (Long) M-2XL
COLOR:	MB, NV, W	Н
MB medium blue	NV navy	WH white / bleached white



TWILL ACTION-BACK COVERALL

Gripper at top of zipper and lapel \circ Two set-in front pockets \circ Patch hip and chest pockets and rule pocket on right leg \circ Two-way brass zipper \circ Hemmed sleeves

7.25 oz. Twill, 65% Polyester / 35% Cotton Country of Origin: Imported

bleached white

CT10	CHEST P((Reg) 34-	DCKETS -62, (Long) 3	8-58
COLOR:	BK, BN, CH	I, EB, NV, OR, F	PB, SG, WH
CT16	NO CHES (Reg) S-3	T POCKETS BXL	
COLOR:	WH		
BK black	BN brown	CH charcoal	EB electric blue
		ABB	
NV navy	OR orange	PB postman blue	SG spruce green
WH white /			







SNAP-FRONT COTTON COVERALL

Sized to be worn over clothes \circ Pre-shrunk 100% cotton \circ One-piece, topstitched collar \circ Concealed, heavyduty snap front \circ Chest pockets and rule pocket on right leg \circ Two set-in front pockets and two patch hip pockets

8.5 oz. Twill, 100% Cotton Country of Origin: Imported





BUTTON-FRONT COTTON COVERALL

Sized to be worn over clothes \circ Pre-shrunk 100% cotton \circ One-piece, topstitched collar \circ Concealed, stainless steel button front \circ Chest pockets and rule pocket on leg \circ Two set-in front pockets and two patch hip pockets \circ Action back for ease of movement

Herringbone: 10 oz. Twill, 100% Cotton Solid colors: 8.5 oz. Twill, 100% Cotton Country of Origin: Imported





INSULATED TWILL COVERALL

Red nylon quilted lining \circ Safety-stitched outseams and felled inseams \circ Two-way brass zipper with gripper lapel \circ Two set-in front pockets, two zippered chest pockets and two patch hip pockets \circ Adjustable take-up snaps on leg openings for protection

7.25 oz. Twill

Shell: 65% Polyester / 35% Cotton Lining: 100% Polyester Insulation: 100% Polyester (insulation content may vary) Country of Origin: Imported

СТ30	(Short) M-L, (Reg) S-4XL, (Long) M-2XL
COLOR:	NV

NV navy





BD10DN

DENIM BIB OVERALL

Relaxed fit \circ Triple-needle seams \circ Heavy-duty, non-corrosive hardware and buttons \circ Deluxe diamond-back construction \circ Bib pocket with flap and snap closure and leatherette logo patch \circ Two front pockets and two patch hip pockets \circ Rule pocket on right leg; hammer loop on left leg

11.75 oz. Denim, 100% Cotton Country of Origin: Imported

30-56
DN



INSULATED BLENDED DUCK COVERALL

Superior warmth with a black quilted lining Two-way front zipper concealed with storm flap and secured by snaps Two set-in front patch pockets, two chest pockets with concealed snap-down flaps and large back patch pockets Adjustable hook-and-loop cuffs with concealed rib knit storm cuff Two-way waist-to-ankle zippers Soil release and wicking Compatible with Blended Duck Snap-on Hood (HD20) shown on pg. 69

10 oz. Duck Shell: 65% Polyester / 35% Cotton Lining: 100% Polyester Insulation: 100% Polyester (insulation content may vary) Country of Origin: Imported

.

CD32	S-5XL
COLOR:	BD, ND
BD brown duck	ND navy duck



3D30BE

Insulated with a black quilted lining Fabric-covered elastic adjustable straps Bib pocket, large back patch pockets with hammer loop, utility loop and two-piece rule pocket Leatherette logo patch on bib pocket Two-way waist-to-ankle zippers Soil release and wicking

10 oz. Duck

Shell: 65% Polyester / 35% Cotton Lining: 100% Polyester Insulation: 100% Polyester (insulation content may vary) Country of Origin: Imported



BD brown duck ND navy duck



~~~~



# women's

.....





#### INDUSTRIAL WORK SHIRT 🕕 🕼 🐨 🔅 🌌 💵

Touchtex<sup>™</sup> technology with superior color retention, soil release and wickability ∘ Two-piece, lined collar with sewn-in stays ∘ Five-button front with gripper at neck ∘ Two button-thru, hex-style pockets with bartacked pencil stall on left pocket ∘ Squared bottom hem can be tucked in or left out ∘ Men's companion (SP14 / SP24) on page 12

4.25 oz. Poplin, 65% Polyester / 35% Cotton Country of Origin: Imported

| SP23       | SHORT SLEEVE |
|------------|--------------|
| COLOR:     |              |
| MB         | (Reg) S-3XL  |
| LB, NV, WH | (Reg) S-4XL  |
| SP13       | LONG SLEEVE  |
| COLOR:     |              |
| MB         | (Reg) S-2XL  |
| LB, NV, WH | (Reg) S-4XL  |
|            |              |
|            |              |



### SPECIALIZED POCKETLESS WORK SHIRT 🕕 🕼 🐨 🏟 🌌 🌆

NV navy

WH white

Touchtex<sup>™</sup> technology with superior color retention, soil release, durable press and wickability ∘ Two-piece convertible collar with sewn-in stays ∘ Six stainless steel gripper closures ∘ Squared bottom hem can be tucked in or left out ∘ No pockets ∘ Men's companion (SP16 / SP26) on page 21 and 133

4.25 oz. Poplin, 65% Polyester / 35% Cotton Country of Origin: Imported

MB petrol blue

LB light blue

| SP25          | SHORT SLEEVE (Reg) S-4XL |
|---------------|--------------------------|
| COLOR:        | LB, WH                   |
| SP15          | LONG SLEEVE (Reg) S-4XL  |
| COLOR:        | wн                       |
| LB light blue | WH white                 |



#### WORK NMOTION® BLOUSE 🕕 🕼 🐨 🍀 🗮 💵

Updated fit  $\circ$  Front and back princess seams  $\circ$  Two-piece, lined, banded collar with sewn-in stays  $\circ$  Narrow placket front with five-button closure  $\circ$  Topstitched shoulders and yoke  $\circ$  Slightly curved bottom hem can be tucked in or left out  $\circ$  Men's companion (SE14 / SE24) on page 25

4.5 oz. Stretch Poplin, 75% Polyester / 25% Cotton Country of Origin: Imported

| SE43          | SHORT SLEEVE  | (Reg) XS-3XL |
|---------------|---------------|--------------|
| SE33          | LONG SLEEVE ( | (Reg) XS-3XL |
| COLOR:        | LB, NV, WH    |              |
| LB light blue | NV naw        | WH white     |







#### POPLIN DRESS SHIRT 🕕 🕼 🐨 🔅 🌌 💵

Touchtex<sup>™</sup> technology with superior color retention, soil release, durable press and wickability ∘ Female silhouette ∘ Two-piece, lined, banded, button-down collar ∘ Seven wood-tone button front ∘ Box-pleated back ∘ Tailored sleeve placket on long sleeve ∘ Men's companion (SP80 / SP90) on page 31

4.25 oz. Poplin, 65% Polyester / 35% Cotton Country of Origin: Imported

| SP81   | SHORT SLEEVE (Reg) 4-24        |
|--------|--------------------------------|
| SP91   | LONG SLEEVE (Reg) 4-24         |
| COLOR: | BK, BY, KH, LB, NV, RB, RD, WH |









#### **EXECUTIVE OXFORD DRESS SHIRT** 15 🖤 斑 🌌 🕕

Easy-care finish with wrinkle resist, soil release and wickable finish o Two-piece, lined, banded, buttondown collar  $\circ$  Seven-button front  $\circ$  One hemmed, spade-style pocket with triangular-stitched corners o Separate two-piece, topstitched yoke  $\circ$  Box-pleated back • Tailored sleeve placket • Men's companion (SR60 / SR70) on page 30

4.75 oz. Yarn-dyed Oxford, 60% Combed Cotton / 40% Polyester Country of Origin: Imported

| SR61   | SHORT SLEEVE (Reg) 2-26 |
|--------|-------------------------|
| COLOR: | BS, GY, LB, WH          |
| SR71   | LONG SLEEVE (Reg) 2-26  |
| COLOR: | BS, GY, LB, WH          |





#### OXFORD DRESS SHIRT 🕓 🐨 斑 凝 🛄

Easy-care finish with wrinkle resist, soil release and wickable finish  $\circ$  Feminine, soft, banded collar  $\circ$  Seven-button front  $\circ$  Double-pleated sleeve with tailored placket and cuff  $\circ$  Double-needle topstitching

4.75 oz. Yarn-dyed Oxford, 60% Cotton / 40% Polyester Country of Origin: Imported

| SR65 | SHORT SLEEVE (Reg) 2-26 |
|------|-------------------------|
| SR75 | LONG SLEEVE (Reg) 2-26  |
|      | FR                      |





#### MERIDIAN PERFORMANCE TWILL SHIRT (1)

Slightly sanded for soft comfort  $\circ$  Stain repel and soil release  $\circ$  Banded, button-down collar  $\circ$  Front and back darts and shaped side seams  $\circ$  Felled side seams and underarm seams  $\circ$  Softly shaped hemline  $\circ$  Men's companion (1T12 / 1T22) on page 32

5 oz. Twill, 65% Polyester / 35% Cotton Country of Origin: Imported

| 1 <b>T</b> 21   | SHORT SL             | EEVE (Reg)    | XS-3XL          |               |
|-----------------|----------------------|---------------|-----------------|---------------|
| 1T11            | LONG SLE             | EVE (Reg) X   | S-3XL           |               |
| COLOR:          | BK, BU, EM           | , KH, LB, NV, | RB, RD, SD, SF  | P, ST, WH     |
|                 |                      |               |                 |               |
| <b>BK</b> black | BU burgundy          | EM emerald    | <b>KH</b> khaki | LB light blue |
|                 |                      |               |                 |               |
| NV navy         | <b>RB</b> royal blue | RD red        | SD sundance     | SP spice      |
| ST stone        | WH white             |               |                 |               |





#### POLYESTER MESH PERFORMANCE POLO 🛞 💵

Matching rib knit collar o Three-button placket o Topstitched shoulders and armholes o Set-in sleeves o Augusta® branded o Men's companion (SK46) on page 37 o Contact your Customer Service Representative for an accurate delivery schedule

5.2 oz. Closed-hole Mesh, 100% Polyester Country of Origin: Imported





#### BLENDED SOFT KNIT SHIRT 🖤 🌌 💷

Durable press finish for a clean, crisp appearance and less ironing  $\circ$  Superior color retention and shrinkage control  $\circ$  Rib knit fashion collar and cuffs  $\circ$  Two tortoise shell buttons with lined placket  $\circ$  Scoop hem and shaped waist  $\circ$  Men's companion (SK72 / SK82) on page 38

6.5 oz. Lacoste, 50% Polyester / 50% Cotton Country of Origin: Imported

| SK11           | (Reg) S-2     | 2XL                |                      |                |          |               |
|----------------|---------------|--------------------|----------------------|----------------|----------|---------------|
| COLOR:         | BK, BS, B     | U, EM, GO, KI      | H, LB, MB, NV        | /, PU, RB, RD, | WH       |               |
| BK black       | BS blue stone | <b>BU</b> burgundy | EM emerald           | GO gold        | KH khaki | LB light blue |
|                |               |                    |                      |                |          |               |
| MB marine blue | NV navy       | PU purple          | <b>RB</b> royal blue | RD red         | WH white |               |



#### BASIC PIQUÉ POLO 🖤 💵

Corded rib trim collar and cuffs  $\circ$  Back neck locker patch  $\circ$  Forward shoulders  $\circ$  Twill taped collar seam and side vents  $\circ$  Four-button reverse placket  $\circ$  Scooped hem and side vents  $\circ$  Shaped side seams  $\circ$  Tailored fit for a woman  $\circ$  Inner Harbor<sup>®</sup> branded  $\circ$  Men's companion (7701 / 7702) on page 39

7 oz. 100% Combed Ringspun Cotton Country of Origin: Imported

|              | <b>e</b> ,      |               |                    |                 |         |               |
|--------------|-----------------|---------------|--------------------|-----------------|---------|---------------|
| 5702         | (Reg) S-2       | XL            |                    |                 |         |               |
| COLOR:       | BB, BK, BR      | , BU, HU, NV, | , RY, SD, SL, S    | ST, WH          |         |               |
| BB blueberry | <b>BK</b> black | BR brick red  | <b>BU</b> burgundy | HU hunter green | NV navy | RY royal blue |
| SD sundance  | SI steel grey   | ST stone      | WH white           |                 |         |               |





PT21NV

# DURA-KAP® INDUSTRIAL PANT

Touchtex<sup>™</sup> technology with superior color retention and soil release ∘ Jean-style waistband with button closure for a comfortable fit ∘ Two front pockets and two set-in hip pockets; left pocket has button closure ∘ Men's companion (PT20) on page 46

7.5 oz. Twill, 65% Polyester / 35% Combed Cotton Country of Origin: Imported

| PT21            | 2-24           |          |         |  |  |
|-----------------|----------------|----------|---------|--|--|
| COLOR:          | BK, CH, KH, NV |          |         |  |  |
|                 |                |          |         |  |  |
| <b>BK</b> black | CH charcoal    | KH khaki | NV navy |  |  |



PT61KH

# ELASTIC INSERT WORK PANT

Touchtex<sup>™</sup> technology with superior color retention and soil release ∘ Bend, stretch and twist in complete comfort ∘ Easy fit ∘ Self-fabric waistband with side elastic waist inserts ∘ Two front pockets and two set-in hip pockets; left pocket has button closure ∘ Slightly tapered leg ∘ White has hook-and-eye closure at waist and no button at left hip pocket ∘ Men's companion (PT60) on page 44

7.5 oz. Twill, 65% Polyester / 35% Combed Cotton Country of Origin: Imported











PT39BK

#### HALF-ELASTIC WORK PANT

Touchtex<sup>™</sup> technology with superior color retention and soil release ∘ Soft-hand twill ∘ Hook-and-eye closure ∘ Two front pockets and no hip pockets ∘ Straight leg

8 oz. Twill, 65% Polyester / 35% Cotton Country of Origin: Imported

| PT59        | 4-32      |                 |        |
|-------------|-----------|-----------------|--------|
| COLOR:      | CH, NV, S | G, TN, WH       |        |
|             |           |                 |        |
| CH charcoal | NV navy   | SG spruce green | TN tan |
| WH white    |           |                 |        |

## PLEATED TWILL SLACKS

Touchtex<sup>™</sup> technology with superior color retention and soil release ∘ Tailored classic ∘ Relaxed fit with straight-leg styling ∘ Hook-and-eye closure ∘ Double front pleats ∘ Two front pockets and one set-in hip pocket on right with button closure ∘ Men's companion (PT38) on page 46

8 oz. Twill, 65% Polyester / 35% Cotton Country of Origin: Imported

| PT39            | 4-22       |         |  |
|-----------------|------------|---------|--|
| COLOR:          | BK, KH, NV | 1       |  |
|                 |            |         |  |
| <b>BK</b> black | KH khaki   | NV navy |  |





PZ33NV

#### WORK NMOTION® PANT

🗈 🕼 🗮 💥 🚺

Updated fit and contemporary styling  $\circ$  Memory stretch yarns for flexibility  $\circ$  Easy fit with straight leg  $\circ$  "No-gap" waistband cut on bias to fit the body  $\circ$  Two front pockets and one set-in hip pocket on right  $\circ$  Men's companion (PZ20) on page 51

7.75 oz. Stretch Twill, 80% Polyester / 20% Cotton Country of Origin: Imported





PC45KH

#### **PLAIN FRONT COTTON PANT**

Premium soft-hand cotton  $\circ$  Updated fit  $\circ$  Button closure  $\circ$  Two front pockets and one set-in hip pocket on right with button closure  $\circ$  Men's companion (PC44) on page 50

7.5 oz. Twill, 100% Cotton with Mechanical Stretch Country of Origin: Imported









### INDUSTRIAL CARGO PANT

(L) (LS) (WW) (Srie Karley Constraints) New women's fit with natural waist  $\circ$  Heavy-duty brass ratcheting zipper  $\circ$  Button closure  $\circ$  Two slack-style front pockets  $\circ$  Two set-in hip pockets,

left has button closure  $\circ$  Darts over hip pockets for better fit  $\circ$  Two patch leg pockets with inverted center pleat  $\circ$  One-piece pocket flap with mitered corners  $\circ$  Two concealed snap closures  $\circ$  Continuous one-piece folder-set  $\circ$  Men's companion (PT88) on page 46

7.5 oz. Twill, 65% Polyester / 35% Cotton Country of Origin: Imported

| PT89            | 4-20            |         |  |
|-----------------|-----------------|---------|--|
| COLOR:          | BK, KH, NV      | ,       |  |
|                 |                 |         |  |
| <b>BK</b> black | <b>KH</b> khaki | NV navy |  |



PT27CH

### PLAIN FRONT SHORT

Updated fit  $\circ$  Jean-style waistband with button closure  $\circ$  Two front pockets and two set-in hip pockets; left pocket has button closure  $\circ$  8" inseam  $\circ$  Men's companion (PT26) on page 52

7.25 oz. Twill, 65% Polyester / 35% Cotton Country of Origin: Imported

| PT27   | 4-22   |
|--------|--------|
| COLOR: | CH, NV |

8 oz. Twill, 65% Polyester / 35% Cotton Country of Origin: Imported

PT27 4-22 COLOR: BK, TN BK black CH charcoal NV navy TN tan





PD63PW

### **STRAIGHT FIT JEAN**

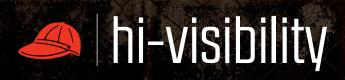
Updated fit • Straight fit sits just below the natural waist for a more feminine silhouette • Slimmer straight thigh and leg for more flattering and feminine fit • Leg opening will fit over boots • One piece waistband with button closure • Antique brass rivets • Decorative stitching on back pockets • Leatherette logo patch on back pocket *13.75 oz. Heavyweight Denim, 100% Cotton Country of Origin: Imported* **PDG3** 4-22

COLOR: PW

JULUK: FI











### **INTRODUCTION TO THE ANSI HI-VISIBILITY STANDARD**



The American National Standard for High-Visibility Safety Apparel and Headwear (ANSI/ISEA 107-2010) is a standard established by AMERICAN NATIONAL STANDARDS INSTITUTE for protection of construction, maintenance, utility, emergency responders, airport ramp personnel and other workers who are routinely exposed to the hazards of low visibility while on the job. Private industry, various federal, state, and local authorities have embraced ANSI/ISEA 107 compliant garments and headwear as useful PPE for workers exposed to struck-by-hazards.

This standard provides guidelines for the selection and use of high-visibility safety apparel such as shirts, rainwear, outerwear, safety vests and headwear to improve worker visibility during the day, in low-light conditions and at night. The **ANSI/ISEA 107-1999** standard was the first U.S. standard for the design and performance of materials for high-visibility safety apparel.

## ANSI/ISEA 107-1999 SPECIFIES THE FOLLOWING CRITERIA MUST BE MET:

- Design
- Requirements for Background and Combined-Performance Retroreflective materials
- Photometric and Physical Performance Requirements for Retro-reflective materials
- Care labeling





### **FINAL RULE**

The Final Rule, 23 CFR Part 634 Worker Visibility, was passed on November 18, 2006 and took effect on November 24, 2008.

The Rule states that all workers within the right-of-way of a Federal-aid highway who are exposed to traffic or to construction equipment within the work area shall wear High-Visibility apparel that must meet Performance Class 2 or Class 3 requirements of ANSI/ISEA 107-2004.

The Federal Register Final Rule and revised document of the 2009 Manual on Uniform Traffic Control Devices (MUTCD) was released on December 16, 2009.

The Rule states that mandatory use areas are expanded beyond Federal-aid highways and will require all workers on or near the roadway right-of-way to wear High-Visibility safety apparel that meets performance Class 2 or Class 3 of ANSI 107-2004 or equivalent revisions (ANSI 107-2010).

The amount of background and reflective material remains unchanged for all 107 Classes. However, a Class 1 or a Class 2 garment must now have reflective material in the shoulder area. The objective of this change was to provide greater visibility when a worker is bending over, or at angles that could be potentially missed on a garment without "vertical" reflective material over the shoulders.

Phase-in for compliance on all public roads which are not Federal-aid highways ending on December 31, 2011.

### **ULTRAVIOLET PROTECTION FACTOR (UPF) RATING**

A relatively new rating designation for sun protective textiles and clothing is UPF (Ultraviolet Protection Factor). Unlike SPF (Sun Protection Factor) that measures only UVB, UPF measures both UVA and UVB.

Sun protective clothing is clothing specifically designed for sun protection and is produced from a fabric rated for its level of ultraviolet (UV) protection. Sun protective clothing may be pre-treated with UV inhibiting ingredients during manufacture to enhance UV blocking capacity.

BE SURE TO LOOK FOR THE UPF 40 ICON TO SEE WHICH RED KAP PRODUCTS MADE FROM FABRIC THAT CAN HELP PROTECT YOU FROM HARMFUL UV RAYS.



UPF Rating based upon testing performed on dry fabric, prelaundered. Test data available upon request.

### **CLASSIFICATIONS**

DONE RIGHT.

### ANSI/ISEA 107-2010 COMPLIANT SAFETY GARMENTS ARE CLASSIFIED AS FOLLOWS:



**CLASS 2 GARMENTS** – intended for use in activities where greater visibility is necessary during inclement weather conditions or in work environments with risks that exceed those for Class 1. Garments in this class also cover workers who perform tasks that divert their attention from approaching traffic, or that put them in close proximity to passing vehicles traveling at 25 mph or higher.

- Forestry operations
- · Ship cargo loading operations
- Roadway construction
- Utility and railway workers
- School crossing guards

- Delivery vehicle drivers
- High-volume parking and toll gate personnel
- Airport baggage and handlers / ground crew
- Emergency response and law enforcement
- Trash collection and recycling operations



**CLASS 3 GARMENTS** – provide the highest level of visibility, and are intended for workers who face serious hazards, such as nighttime work, and often have high task loads that require attention away from approaching vehicle traffic. Garments for these workers should provide enhanced visibility to more of the body, such as arms and legs.

- Roadway construction personnel and flaggers
- Survey crews

Utility workers

• Emergency response personnel



**CLASS E GARMENTS** – waistband trousers, bib overalls and shorts that meet all minimum requirements for retro-reflective and background materials, except for minimum area and placement required for Performance Class 3, 2 or 1 shall be designated Class E. Class E apparel is not intended to be worn without Performance Class 2 or 3 apparel. When Class E trousers are worn with Performance Class 2 or Class 3 apparel, the overall classification for the ensemble shall be Performance Class 3.

DISCLAIMER: Decisions regarding the use of protective apparel should be made by a qualified safety professional. VF Imagewear, Inc. manufacturers these products to the referenced specifications and does not make any representation or warranty as to their suitability or fitness for any particular use.









#### HI-VISIBILITY WORK SHIRT: CLASS 2 LEVEL 2

360° visibility with front and back 2" silver reflective striping  $\circ$ Two-piece, lined collar with sewn-in stays  $\circ$  Button-front closure  $\circ$ Two button-thru, hex-style chest pockets with pencil stall in left chest pocket  $\circ$  Long sleeve has lined cuffs with button closures  $\circ$ UPF 40 rating  $\circ$  This product complies with Class 2 Level 2 requirements of ANSI/ISEA 107-2010

5 oz. Poplin, 100% Polyester Country of Origin: Imported

| SS24HV | SHORT SLEEVE (Reg) S-4XL, (Long) M-2XL |
|--------|----------------------------------------|
| SS14HV | LONG SLEEVE (Reg) M-3XL, (Long) L-2XL  |
| COLOR: | HV                                     |
| SS2402 | SHORT SLEEVE (Reg) S-3XL, (Long) M-2XL |
| SS1402 | LONG SLEEVE (Reg) S-3XL, (Long) M-2XL  |
| COLOR: | 02                                     |





AB fluorescent yellow / green OF fluorescent orange

#### 

360° visibility with front and back 2" silver reflective striping Two-piece, lined collar with sewn-in stays Wo button-thru, hex-style chest pockets with pencil stall in left chest pocket OFF 40 rating This product complies with Class 3 Level 2 requirements of ANSI/ISEA 107-2010

5 oz. Poplin, 100% Polyester Country of Origin: Imported

| SS24AB | SHORT SLEEVE (Reg) S-4XL, (Long) M-2XL |
|--------|----------------------------------------|
| SS14AB | LONG SLEEVE (Reg) M-3XL, (Long) L-2XL  |
| COLOR: | AB                                     |
| SS240F | SHORT SLEEVE (Reg) S-3XL, (Long) M-2XL |
| SS140F | LONG SLEEVE (Reg) S-3XL, (Long) M-3XL  |
| COLOR: | OF                                     |









#### 

360° visibility with front and back 2" silver reflective striping  $\circ$ Two-piece, lined collar with sewn-in stays  $\circ$  Button-front closure  $\circ$ Two button-thru, hex-style chest pockets with pencil stall in left chest pocket  $\circ$  Long sleeve has lined cuffs with button closures  $\circ$ UPF 40 rating  $\circ$  This product complies with Class 3 Level 2 requirements of ANSI/ISEA 107-2010

5 oz. Poplin, 100% Polyester Country of Origin: Imported

| SS24SB | SHORT SLEEVE (Reg) S-4XL, (Long) M-2XL |
|--------|----------------------------------------|
| SS14SB | LONG SLEEVE (Reg) M-3XL, (Long) L-2XL  |
| COLOR: | SB                                     |
| SS2400 | SHORT SLEEVE (Reg) S-3XL, (Long) M-2XL |
| SS1400 | LONG SLEEVE (Reg) S-3XL, (Long) M-2XL  |
| COLOR: | 00                                     |
|        |                                        |

SB fluorescent 00 fluorescent orange yellow / green





#### HI-VISIBILITY T-SHIRT 🛞 📰 M20

360° visibility with front and back 2" silver reflective striping • Rib knit collar and cuffs • Cover seaming throughout garment • Single chest pocket • This product complies with Class 2 Level 2 requirements of ANSI/ISEA 107-2010

5.6 oz. Jersey, 100% Polyester Country of Origin: Imported

| SYK6HV | SHORT SLEEVE S-4XL |
|--------|--------------------|
| SYK2HV | LONG SLEEVE S-4XL  |
| COLOR: | HV                 |
|        |                    |





#### HI-VISIBILITY JACKET 🕕 🕓 🐨 👾 📰 🖬 🛛

360° visibility with front and back 2" silver reflective striping Two-piece, topstitched collar osolid brass zipper otwo chest pockets with button-thru pocket flaps Lined cuffs with button closures Adjustable waist tabs Unlined – may be worn with Zip-in / Zip-out Liner (LN30BK) on page 65 outpressed UPF 40 rating

7.5 oz. Twill, 100% Polyester Country of Origin: Imported

| JY32HV | THIS PRODUCT COMPLIES WITH CLASS 2 LEVEL 2<br>REQUIREMENTS OF ANSI/ISEA 107-2010<br>(Reg) 38-54, (Long) 42-50                               |
|--------|---------------------------------------------------------------------------------------------------------------------------------------------|
| JY32AB | THIS PRODUCT COMPLIES WITH CLASS 3 LEVEL 2<br>REQUIREMENTS OF ANSI/ISEA 107-2010<br>(Reg) 38-54, (Long) 42-50                               |
| JY32JF | THIS PRODUCT COMPLIES WITH CLASS 2 LEVEL 2<br>REQUIREMENTS OF ANSI/ISEA 107-2010<br>"X" STRIPING CONFIGURATION<br>(Reg) 38-54, (Long) 42-50 |
| COLOR: | ΗV                                                                                                                                          |





#### HI-VISIBILITY BOMBER 🕕 🕼 🐨 👾 🕎 💵

360° visibility with front and back 2" silver reflective striping Two-layer, stand-up collar Solid brass zipper, fully covered with two-layer storm flap and concealed snap closure Lined cuffs with concealed snap closures Two large exterior patch pockets with hand warmers and one inside chest pocket Deep-pleated action back This product complies with Class 2 Level 2 requirements of ANSI/ISEA 107-2010

7.5 oz. Twill, 100% Polyester Country of Origin: Imported

JY38HVB (Reg) M-4XL, (Long) M-3XL

COLOR: HV



Please allow additional time for delivery. Contact your customer service representive for an accurate delivery schedule.



#### SAFETY VEST 🛞 🕎 MB

360° visibility with front and back 2" silver reflective striping Hook-and-loop front closure (dual sizing) This product complies with Class 2 Level 2 requirements of ANSI/ISEA 107-2010

*3.6 oz. 100% Polyester Country of Origin: Imported* 

YΕ

VYV6YE S/M, L/XL, 2XL/3XL, 4XL/5XL



YE fluorescent yellow / green





PT18HVB

#### UTILITY POCKET PANT 🕕 🕼 🛞 👾 📰

360° visibility with front and back 2" silver reflective striping Heavy-duty brass ratcheting zipper with hook-and-eye closure Two slack-style front pockets and two set-in hip pockets Cargo pockets with concealed snap closure UPF 40 rating This product complies with Class E Level 2 requirements of ANSI/ISEA 107-2010

7.5 oz. Twill, 100% Polyester Country of Origin: Imported

| PT18HVB                          | 28-54                        |
|----------------------------------|------------------------------|
| COLOR:                           | HV                           |
|                                  |                              |
| PT180VB                          | 28-54                        |
| COLOR:                           | ov                           |
| OOLON.                           |                              |
|                                  |                              |
|                                  |                              |
| HV fluorescent<br>yellow / green | <b>OV</b> fluorescent orange |

*Please allow additional time for delivery. Contact your customer service representive for an accurate delivery schedule.* 



## HI-VISIBILITY ZIP-FRONT COVERALL

360° visibility with front and back 2" silver reflective striping  $\circ$ Two-way brass zipper with gripper at top of lapel  $\circ$  Two set-in front pockets, two patch hip pockets, two chest pockets and rule leg pocket  $\circ$  Side-vent openings  $\circ$  Hemmed sleeves  $\circ$  Sized to be worn over clothes  $\circ$  UPF 40 rating  $\circ$  This product complies with Class 3 Level 2 requirements of ANSI/ISEA 107-2010

7.5 oz. Twill, 100% Polyester 

Country of Origin: Imported

| CT10HVB | (Short) 38-56, (Reg) 32-70   |
|---------|------------------------------|
|         | (Long) 32-70, (X Long) 46-50 |

COLOR: HV

**CT100VB** (Short) 38-56, (Reg) 32-70 (Long) 32-70, (X Long) 46-50

#### COLOR: **OV**



Please allow additional time for delivery. Contact your customer service representive for an accurate delivery schedule.



# enhanced visibility









### ENHANCED VISIBILITY SHIRT (1.) (1.5) (1.9) (1.4)

Two-piece, lined collar with sewn-in stays  $\circ$  Button-front closure  $\circ$ Two button-thru, hex-style pockets with pencil stall in left chest pocket  $\circ$  Orange / Silver / Orange enhanced visibility trim across pockets, down sleeves and two horizontal stripes across back  $\circ$ This product does not comply with ANSI 107-2004 or ANSI 107-2010

4.25 oz. Poplin, 65% Polyester / 35% Cotton Country of Origin: Imported

| SP24WM | SHORT SLEEVE (Reg) S-4XL, (Long) M-2XL |
|--------|----------------------------------------|
| SP14WM | LONG SLEEVE (Reg) S-4XL, (Long) M-3XL  |
| COLOR: | WM                                     |
| SP240N | SHORT SLEEVE (Reg) S-4XL, (Long) L-2XL |
| SP140N | LONG SLEEVE (Reg) S-4XL, (Long) L-3XL  |
| COLOR: | ON                                     |



104 [REDKAP.COM]





# ENHANCED VISIBILITY WORK SHIRT

Two-piece, lined collar with sewn-in stays  $\circ$  Button-front closure  $\circ$  Two button-thru, hex-style chest pockets with pencil stall in left chest pocket  $\circ$  UPF 40 rating  $\circ$  This product does not comply with ANSI 107-2004 or ANSI 107-2010

5 oz. Poplin, 100% Polyester Country of Origin: Imported

| SS24YE                                  | SHORT SLEEVE (Reg) S-3XL, (Long) M-2XL |
|-----------------------------------------|----------------------------------------|
| SS14YE                                  | LONG SLEEVE (Reg) S-3XL, (Long) M-2XL  |
| COLOR:                                  | YE                                     |
| SS240R                                  | SHORT SLEEVE (Reg) S-3XL, (Long) M-2XL |
| SS140R                                  | LONG SLEEVE (Reg) S-3XL, (Long) M-2XL  |
| COLOR:                                  | OR                                     |
|                                         |                                        |
| <b>YE</b> fluorescent<br>yellow / green | OR fluorescent orange                  |



#### ENHANCED VISIBILITY T-SHIRT ໜ M20

Spandex rib knit collar  $\circ$  Cover seaming throughout garment  $\circ$  Single chest pocket  $\circ$  This product does not comply with ANSI 107-2004 or ANSI 107-2010

5.6 oz. Jersey, 100% Polyester Country of Origin: Imported

YE fluorescent vellow / green

| SY06YE | (Reg) S-4XL |  |
|--------|-------------|--|
| COLOR: | YE          |  |
|        |             |  |



PLEASE NOTE: SIZES MAY VARY BY COLOR. REFER TO THE 2014 VF IMAGEWEAR WHOLESALE PRODUCT GUIDE.







#### ENHANCED VISIBILITY INDUSTRIAL WORK SHIRT 🕕 🗈 🐨 🄅 🌆

Touchtex<sup>™</sup> technology with superior color retention, soil release and wickability ∘ Twopiece, lined collar with sewn-in stays ∘ Button front closure ∘ Two button-thru, hex-style pockets with left pencil stall ∘ 2 ½" Yellow / Silver / Yellow enhanced visibility trim around body below pockets, down both sleeves and across back shoulder to shoulder ∘ **This product does not comply with ANSI 107-2004 or ANSI 107-2010** 

4.25 oz. Poplin, 65% Polyester / 35% Cotton Country of Origin: Imported

| SP14EN           | LONG SLEEVE (Reg) S-4XL, (Long) L-2XL                                           |
|------------------|---------------------------------------------------------------------------------|
| SP24EN           | SHORT SLEEVE (Reg) S-4XL, (Long) L-2XL                                          |
| COLOR:           | EN                                                                              |
|                  |                                                                                 |
| SP14EG           | LONG SLEEVE (Reg) S-4XL, (Long) L-2XL                                           |
| SP14EG<br>SP24EG | LONG SLEEVE (Reg) S-4XL, (Long) L-2XL<br>SHORT SLEEVE (Reg) S-4XL, (Long) L-2XL |

EN navy with yellow / EG light grey with yellow / green visibility trim green visibility trim





#### ENHANCED VISIBILITY COTTON WORK SHIRT (1) (15) (19) M46

Easy care finish  $\circ$  Two-piece, lined collar with sewn-in stays  $\circ$  Six button front with gripper at neck  $\circ$  Two button-thru, hex-style pockets with left pencil stall  $\circ 2\frac{1}{2}$ " Yellow / Silver / Yellow enhanced visibility trim around body below pockets, down both sleeves and across back shoulder to shoulder  $\circ$  This product does not comply with ANSI 107-2004 or ANSI 107-2010

#### 6 oz. Twill, 100% Cotton Country of Origin: Imported

| SC30EN | LONG SLEEVE (Reg) S-4XL, (Long) L-2XL  |
|--------|----------------------------------------|
| SC40EN | SHORT SLEEVE (Reg) S-4XL, (Long) L-2XL |
| COLOR: | EN                                     |
| SC30EG | LONG SLEEVE (Reg) S-4XL, (Long) L-2XL  |
| SC40EG | SHORT SLEEVE (Reg) S-4XL, (Long) L-2XL |
| COLOR: | EG                                     |
|        |                                        |



EN navy with yellow / green visibility trim

EG light grey with yellow/ green visibility trim



### ENHANCED VISIBILITY DURA-KAP® INDUSTRIAL PANT

(L) LS (W) 🍀 🌌

Touchtex<sup>™</sup> technology with superior color retention and soil release ∘ Traditional easy fit ∘ Folder-set waistband with button closure for a comfortable fit ∘ Slackstyle front pockets and two set-in hip pockets ∘ Two 2 ½" Yellow / Silver / Yellow enhanced visibility trim above knees ∘ **This product does not comply** with ANSI 107-2004 or ANSI 107-2010

7.5 oz. Twill, 65% Polyester / 35% Cotton Country of Origin: Imported

PT20EN 30-48

COLOR: EN





ED prewashed denim with Yellow/Silver / Yellow enhanced visibility trim



PT60ED

#### ENHANCED VISIBILITY RELAXED FIT JEAN 🕕 🚯 🛞 🖪

Relaxed fit with traditional rise sits at natural waist  $\circ$  Relaxed seat and thigh  $\circ$  Slightly tapered leg fits over work boots  $\circ$  Deep front pockets  $\circ$  Antique brass rivets  $\circ$  Decorative stitching on back pockets  $\circ$  Two 2 ½" Yellow / Silver / Yellow enhanced visibility trim above knees  $\circ$  This product does not comply with ANSI 107-2004 or ANSI 107-2010

13.75 oz. Heavyweight Denim, 100% Cotton Country of Origin: Imported

**PD60ED** 30-48

COLOR: ED



BD10ED

### ENHANCED VISIBILITY DENIM BIB OVERALL (III) III

Relaxed fit • Triple-needle seams • Heavy duty, non-corrosive hardware and buttons • Deluxe diamond-back construction • Bib pocket with zipper closure and leatherette logo patch • Two front pockets and two patch hip pockets • Rule pocket on right leg • Hammer loop on left leg • 2<sup>1</sup>/<sub>2</sub>" Yellow / Silver / Yellow enhanced visibility trim across bib pocket below zipper, across waist, 12" down back and two stripes around legs  $\circ$ This product does not comply with ANSI 107-2004 or ANSI 107-2010

11.75 oz. Denim, 100% Cotton Country of Origin: Imported

| BD10ED | 30-48 |
|--------|-------|
| COLOR: | ED    |

COLOR:











# ENHANCED VISIBILITY PERMA-LINED JACKET (II) (IS) (III) III2

Permanently lined with black quilted lining  $\circ$  Two-piece, topstitched collar with sewn-in stays  $\circ$  Two lower, inset, on-seam pockets  $\circ$  Hip length  $\circ$  2 ½" Yellow / Silver / Yellow enhanced visibility trim down both sleeves, across chest above pockets and two stripes across back  $\circ$  This product does not comply with ANSI 107-2004 or ANSI 107-2010

7.25 oz. Twill, 65% Polyester / 35% Cotton Country of Origin: Imported

EN

JT50EN (Reg) S-6XL, (Long) M-6XL

COLOR:





# ENHANCED VISIBILITY JACKET (L) (LS (W) M12

Two large pockets with button-closure flaps  $\circ$  Adjustable waist tabs  $\circ$ Unlined – may be worn with Zip-in / Zip-out Liner (LN30BK) on page 81  $\circ$ Enhanced visibility trim across pockets, down sleeves and two horizontal stripes across back  $\circ$  This product does not comply with ANSI 107-2004 or ANSI 107-2010

7.25 oz. Twill, 65% Polyester / 35% Cotton Country of Origin: Imported

JT30WM (Reg) 38-54, (Long) 42-50

COLOR: WM



WM charcoal with orange visibility trim



### ENHANCED VISIBILITY TWILL Action-back coverall (11) (15) (19) M24

Gripper at top of zipper and lapel  $\circ$  Two set-in front pockets  $\circ$  Patch hip pockets, chest pockets and rule pocket on left leg  $\circ$  Two-way brass zipper  $\circ$  Hemmed sleeves  $\circ 2 \frac{1}{2}$ " Yellow / Silver / Yellow enhanced visibility trim applied down both arms, all around body below pockets, across back and two stripes around thighs  $\circ$  This product does not comply with ANSI 107-2004 or ANSI 107-2010

7.25 oz. Twill, 65% Polyester / 35% Cotton Country of Origin: Imported

CT10EN (Reg) 36-54, (Long) 42-48

COLOR: EN







# housekeeping

0 0







adjustable waist tie and pleated back

### WOMEN'S LINDEN GREY® MICROFIBER SHAWL COLLAR TUNIC (15) (19)

Collar and cuffs have dual-action stain repel / soil release • Moisture management finish • Additional room built into underarm for greater range of motion • Adjustable waist ties • Center back inverted pleat for easy movement  $\circ$  28 ½" back length on size medium

### 100% Polyester Microfiber Microcheck Country of Origin: Imported

| 9K03                | (Reg) XS-4XL     |                  |  |  |
|---------------------|------------------|------------------|--|--|
| COLOR:              | BU, PT, ST       |                  |  |  |
|                     |                  |                  |  |  |
| BU burgundy / black | PT putty / black | ST storm / black |  |  |



### **MEN'S LINDEN GREY® MICROFIBER CONVERTIBLE** COLLAR SHIRT (15) (W) M12

Moisture management finish • Button front with open collar • Left chest pocket • Side vents for easy movement • 30 3/4" back length on size medium

100% Polyester Microfiber Microcheck Country of Origin: Imported

| 1K00   | (Reg) XS-4 | XL |
|--------|------------|----|
| COLOR: | BU, PT, ST |    |
|        |            |    |

BU burgundy / black PT putty / black

ST storm / black



2M11BK

### **WOMEN'S LINDEN GREY® MICROFIBER** PULL-ON PANT (15) (19)

Wider, fully-elasticized waist for stay-put comfort • Differential rise has longer back rise for modesty o 32 1/2" finished inseam

100% Polyester Microfiber Country of Origin: Imported

| 2M11   | (Reg) XS-4XL |
|--------|--------------|
| COLOR: | BK           |

**BK** black



### WOMEN'S DOUBLE-BREASTED LAPEL DRESS (15) (HW) [102]

Dual action stain repel / soil release white trim  $\circ$ Modest top-button placement  $\circ$  Relaxed shoulders  $\circ$ Additional room built into underarm seam for greater range of motion  $\circ$  Adjustable back ties  $\circ$  Easy sideentry pockets  $\circ$  Smooth, flattened sleeve seams for "no-rub" comfort  $\circ$  45" back length on size medium

75% Polyester / 25% Cotton Pincord Country of Origin: Imported

| 9\$01  | (Reg) XS-3XL       |
|--------|--------------------|
| COLOR: | BK, BU, HU, NV, TN |











fixed belt with inverted back pleat detail

# WOMEN'S DOUBLE-BREASTED LAPEL TUNIC (15) (19)

Dual action stain repel / soil release white trim • Modest top-button placement • Two roomy, front patch pockets • Additional room built into underarm seam for greater range of motion • Smooth, flattened sleeve seams for "no-rub" comfort • Back fixed belt with inverted pleat at hem • 28 ¼" back length on size medium

75% Polyester / 25% Cotton Pincord Country of Origin: Imported

| 9S03   | (Reg) XS-4  |                                |                    |                                                                                                                                                                                                                                                                                                                                                                                                                                                                                                                                                                                                                                                                                                                                                                                                                                                                                                                                                                                                                                                                                                                                                                                                                                                                                                                                                                                                                                                                                                                                                                                                                                                                                                                                                                                                                                                                                                                                                                                                                                                                                                                                |  |
|--------|-------------|--------------------------------|--------------------|--------------------------------------------------------------------------------------------------------------------------------------------------------------------------------------------------------------------------------------------------------------------------------------------------------------------------------------------------------------------------------------------------------------------------------------------------------------------------------------------------------------------------------------------------------------------------------------------------------------------------------------------------------------------------------------------------------------------------------------------------------------------------------------------------------------------------------------------------------------------------------------------------------------------------------------------------------------------------------------------------------------------------------------------------------------------------------------------------------------------------------------------------------------------------------------------------------------------------------------------------------------------------------------------------------------------------------------------------------------------------------------------------------------------------------------------------------------------------------------------------------------------------------------------------------------------------------------------------------------------------------------------------------------------------------------------------------------------------------------------------------------------------------------------------------------------------------------------------------------------------------------------------------------------------------------------------------------------------------------------------------------------------------------------------------------------------------------------------------------------------------|--|
| COLOR: | BK, BU, HU, | NV, IN<br>HU hunter<br>pincord | NV navy<br>pincord | (Internet internet in |  |



# WOMEN'S SINGLE-BREASTED LAPEL TUNIC (IS) (IIV) [12]

Dual action stain repel / soil release white trim  $\circ$  Modest button-front closure  $\circ$  Contrasting sleeve opening tabs  $\circ$  Additional room built into underarm for greater range of motion  $\circ$ Two roomy front patch pockets  $\circ$ 28 ¼" back length on size medium

75% Polyester / 25% Cotton Pincord Country of Origin: Imported

| 9\$05  | (Reg) XS-4XL |
|--------|--------------|
| COLOR: | BK, HU, NV   |

| BK black | HU hunter |  |
|----------|-----------|--|
| pincord  | pincord   |  |





2S11NV

# WOMEN'S PINCORD SLACKS

Wider, fully elasticized waist  $\circ$  Roomy side seam pockets  $\circ$  Differential rise has longer back rise for modesty  $\circ$ 32 ½" finished inseam

75% Polyester / 25% Cotton Pincord Country of Origin: Imported

| 2\$11               | (Reg) XS-4           | 4XL                |
|---------------------|----------------------|--------------------|
| COLOR:              | BK, HU, NV           | , TN               |
| BK black<br>pincord | HU hunter<br>pincord | NV navy<br>pincord |
| TN tan<br>pincord   |                      |                    |





# MEN'S PINCORD SHIRT JACKET 🕓 🐨 🕱 💵

Reversed zipper front with snap at neck • Deep front patch pockets • Deep, inverted back pleat for ease of movement and reinforced for stay-put wearability • Halfbelted back gives added style  $\circ$  30 ½" back length on size medium

75% Polyester / 25% Cotton Pincord Country of Origin: Imported



| 1800                | (Reg) S-4X             | L                    |                    | half belted back and inverted plea | t |
|---------------------|------------------------|----------------------|--------------------|------------------------------------|---|
| COLOR:              | BK, BU, HU,            | NV, TN               |                    |                                    |   |
| BK black<br>pincord | BU burgundy<br>pincord | HU hunter<br>pincord | NV navy<br>pincord | TN tan<br>pincord                  |   |



### **MEN'S CONVERTIBLE COLLAR** SHIRT JACKET 🕓 🐨 💓 📶

Reverse zipper front with snap at neck • Two upper patch pockets reinforced at stress points  $\circ$  31 ½" back length on size medium

65% Polyester / 35% Cotton Poplin Country of Origin: Imported

1P60 (Reg) S-4XL COLOR: BK, NV



NV navy





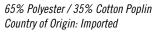




# NV navy **BU** burgundy CUSTOMIZATION • Navy - yellow bias trim along the sleeves and front pocket edges • Burgundy - khaki bias trim along style lines on the front of the garment

# WOMEN'S EASY WEAR TUNIC (15) (19)

Cut for easy movement  $\circ$  Dyed-to-match buttons  $\circ$  Full princess seams for shaping  $\circ$  Two slanted front pockets with additional inside pocket on right  $\circ$  28 ½" back length on size medium







# WOMEN'S EASY WEAR POPLIN SLACKS (15) (19)

Wider, fully elasticized waist  $\circ$  Roomy side seam pockets  $\circ$  Differential rise has longer back rise for modesty  $\circ$  32 ½" finished inseam

65% Polyester / 35% Cotton Poplin Country of Origin: Imported

| 2P11            | (Reg) XS-4         | 1XL        |         |             |
|-----------------|--------------------|------------|---------|-------------|
| COLOR:          | BK, BU, EM         | , NV, SD   |         |             |
|                 |                    |            |         |             |
| <b>BK</b> black | <b>BU</b> burgundy | EM emerald | NV navy | SD sundance |





# SHORT SLEEVE DRESS

Easy fit  $\circ$  One-piece, lined, notched lapel  $\circ$ Non-yellowing UV buttons for long-lasting whiteness through industrial laundry processing  $\circ$  Shapely princess seams  $\circ$ Two lower pockets  $\circ$  41" back length on size medium

80% Polyester / 20% Cotton Performance Blend Poplin Country of Origin: Imported

| DP23   | <b>BUTTON FRONT</b> |
|--------|---------------------|
| COLOR: |                     |
| LB     | (Reg) S-2XL         |
| WH     | (Reg) S-3XL         |

65% Polyester / 35% Cotton Performance Blend Poplin Country of Origin: Imported

| DP29          | GRIPPER FRONT 💓<br>(Reg) S-4XL |
|---------------|--------------------------------|
| COLOR:        | WH                             |
| LB light blue | WH white                       |



### WOMEN'S UNIFORM BLOUSE

Touchtex<sup>™</sup> technology with superior color retention, soil release and wickability ∘ Five-button front closure ∘ Left chest pocket ∘ Squared bottom hem to wear in or out ∘ 26 " back length on size medium

65% Polyester / 35% Cotton Performance Blend Poplin Country of Origin: Imported

| SP65   |             |  |
|--------|-------------|--|
| COLOR: |             |  |
| MB     | (Reg) S-3XL |  |
| ₩Н     | (Reg) S-4XL |  |
|        |             |  |

WH white



# ZIP-FRONT SMOCK

MB petrol blue

Concealed zipper closure  $\circ$  KP44 (Men's) has three patch pockets including one pencil-tacked hex pocket and a 29 ½" back length on size medium  $\circ$  KP43 (Women's) has princess seams for a flattering fit, two lower pockets

65% Polyester / 35% Cotton Poplin Country of Origin: Imported

| KP44    | MEN'S 12<br>(Reg) S-4XL (29½" back<br>length on size medium)      |
|---------|-------------------------------------------------------------------|
| KP43    | WOMEN'S LOI<br>(Reg) XS-4XL (30 ¼" back<br>length on size medium) |
| COLOR:  | NV, WH                                                            |
| NV navy | WH white                                                          |

PLEASE NOTE: SIZES MAY VARY BY COLOR. REFER TO THE 2014 VF IMAGEWEAR WHOLESALE PRODUCT GUIDE.



### WOMEN'S SMOCK FITTED ADJUSTABLE ¾ SLEEVE

Lined, notched lapel  $\circ$  Non-yellowing UV buttons for long-lasting whiteness through industrial laundry processing  $\circ$  Two lower patch pockets  $\circ$  Fitted style with  $\frac{3}{4}$  adjustable sleeves  $\circ$  31  $\frac{1}{4}$ " back length on size medium

80% Polyester / 20% Combed Cotton Poplin Country of Origin: Imported

| TP11<br>COLOR: | FITTED WITH ADJUSTABLE ¾ SLEEVE |
|----------------|---------------------------------|
| NV             | (Reg) M-3XL                     |
| WH             | (Reg) S-3XL                     |
| NV navy        | WH white                        |



# WOMEN'S SMOCK ¾ SLEEVE 🕕 🕼 🐨 🍎 🌌 💵

Lined, notched lapel  $\circ$  Non-yellowing UV buttons for long-lasting whiteness through industrial laundry processing  $\circ$  Two lower patch pockets  $\circ$  Roomy fit with 3⁄4 sleeve  $\circ$  28 ¼" back length on size medium

80% Polyester / 20% Combed Cotton Poplin Country of Origin: Imported

| TP31          | ROOMY WIT   | TH ¾ SLEEVE          |        |          |  |
|---------------|-------------|----------------------|--------|----------|--|
| COLOR:        |             |                      |        |          |  |
| LB            | (Reg) S-4XI | _                    |        |          |  |
| NV, RB, WH    | (Reg) S-3XI | _                    |        |          |  |
| RD            | (Reg) M-3X  | L                    |        |          |  |
|               |             |                      |        |          |  |
| LB light blue | NV navy     | <b>RB</b> royal blue | RD red | WH white |  |



# WOMEN'S SMOCK LOOSE FIT SHORT SLEEVE

# 

Lined, notched lapel  $\circ$  Non-yellowing UV buttons for long-lasting whiteness through industrial laundry processing  $\circ$  Two lower patch pockets  $\circ$  Short sleeve with mock french cuffs  $\circ$  28 ¼" back length on size medium

80% Polyester / 20% Combed Cotton Poplin Country of Origin: Imported

| TP23<br>COLOR:    | LOOSE FIT W                      | /ITH SHORT | SLEEVE |          |  |
|-------------------|----------------------------------|------------|--------|----------|--|
| LB, NV,<br>RD, WH | (Reg) S-4XL                      |            |        |          |  |
| TN                | (Reg) S-3XL                      |            |        |          |  |
| TP27              | <b>GRIPPER FR</b><br>(Reg) S-4XL |            |        |          |  |
| COLOR:            | LB, WH                           |            |        |          |  |
| LB light blue     | NV navy                          | RD red     | TN tan | WH white |  |





# MEN'S BUTTON-FRONT SHIRT JACKET (L) (LS) (W) 146

Two-piece collar lined with stays  $\circ$  Concealed button closure  $\circ$  Concealed gripper at bottom  $\circ$  Two chest patch pockets  $\circ$  26" back length on size medium

65% Polyester / 35% Cotton Poplin Country of Origin: Imported

**SP35** (Reg) S-4XL, (Long) L-2XL

COLOR: WH





# WOMEN'S POPLIN PANT 🕕 🕼 🐨 🌌 💵

1" full-elastic waistband  $\circ$  Two roomy side seam pockets  $\circ$  Stitched-down crease

80% Polyester / 20% Cotton Poplin Country of Origin: Imported

PP73 6-28

COLOR: NV

65% Polyester / 35% Cotton Poplin Country of Origin: Imported

PP73 6-28



NV navy WH white



121







# healthcare

• \_

• \_



# MEN'S RED KAP® LAB COAT

One-piece, lined collar with notched lapel  $\circ$ Non-yellowing UV buttons for long-lasting whiteness through industrial laundry processing  $\circ$  Left chest pocket with pencil stall and two lower pockets  $\circ$  Side vent openings  $\circ$  KP18 has interior left chest pocket  $\circ$ 41 ½" back length on all sizes (45 ½" on longs)

80% Polyester / 20% Combed Cotton Performance Blend Poplin Country of Origin: Imported

| KP14<br>COLOR: | FIVE-BUT      | TON CLOSU   | RE       |
|----------------|---------------|-------------|----------|
| GY             | (Reg) 38-     | -54         |          |
| LB             | (Reg) 36      | -54         |          |
| NV             | (Reg) 36-     | -56, (Long) | 42-50    |
| WH             | (Reg) 32-     | -60, (Long) | 40-54    |
|                |               |             |          |
| KP18           | FIVE-GRI      | PPER CLOSU  | JRE 👿    |
| COLOR:         |               |             |          |
| LB             | (Reg) S-3     | SXL         |          |
| WH             | (Reg) S-4     | XL, (Long)  | L-XL     |
|                |               |             |          |
|                |               |             |          |
| GY grey        | LB light blue | NV navy     | WH white |



# 

Six-gripper closure with neck gripper  $\circ$ Chest pocket and lower pockets  $\circ$  No side vents  $\circ$  Polyester knit wrist cuffs  $\circ$  41 ½" back length on size medium

80% Polyester / 20% Combed Cotton Performance Blend Poplin Country of Origin: Imported

| КР70     | EXTERIOR CHEST POCKET<br>(Reg) XS-5XL |
|----------|---------------------------------------|
| KP72     | INTERIOR CHEST POCKET<br>(Reg) XS-4XL |
| COLOR:   | WH                                    |
| WH white |                                       |



# SPECIALIZED LAB COAT

One-piece, lined collar with notched lapel  $\circ$  Five-gripper front  $\circ$  Side vent openings  $\circ$  41 ½" back length on all sizes

80% Polyester / 20% Combed Cotton Performance Blend Poplin-Country of Origin: Imported

| KP38   | (Reg) S-4XL |
|--------|-------------|
| COLOR: | WH          |



WH white

# | healthcare



# WOMEN'S RED KAP® LAB COAT 🕕 🕼 🐨 🎯 🌌 💵

One-piece, lined collar with notched lapel  $\circ$  Non-yellowing UV buttons for long-lasting whiteness through industrial laundry processing  $\circ$  Left chest pocket with pencil stall and two lower pockets  $\circ$  Princess seams on front and back  $\circ$  Side vent openings  $\circ$  KP15 has interior left chest pocket  $\circ$  38 ¼" back length on size medium

80% Polyester / 20% Combed Cotton Performance Blend Poplin Country of Origin: Imported

| KP13   | SIX-BUTTON CLOSURE |
|--------|--------------------|
| COLOR: |                    |
| LB     | (Reg) S-3XL        |
| NV     | (Reg) S-2XL        |
| ₩Н     | (Reg) XS-4XL       |
|        |                    |

| KP15   | SIX-GRIPPER CLOSURE | $\mathbf{X}$ |
|--------|---------------------|--------------|
|        | (Reg) S-2XL         |              |
| COLOR: | WH                  |              |







# STAFF COAT

Four-button front  $\circ$  Non-yellowing UV buttons for long-lasting whiteness through industrial laundry processing  $\circ$ Left chest pocket with bartacked pencil stall  $\circ$  Two lower pockets  $\circ$  Pleated back with sewn-on belt  $\circ$  Side vent openings

80% Polyester / 20% Combed Cotton Fine-line Twill Country of Origin: Imported

| KT34     | MEN'S<br>(Reg) S-3XL M12<br>(39" back length on size medium)     |
|----------|------------------------------------------------------------------|
| KT33     | WOMEN'S<br>(Reg) XS-2XL L01<br>(38¼" back length on size medium) |
| COLOR:   | WH                                                               |
| WH white |                                                                  |



# 

One-piece, lined collar with notched lapel  $\circ$  Non-yellowing UV buttons for long-lasting whiteness through industrial laundry processing  $\circ$  Two lower pockets  $\circ$  Side vent openings  $\circ$  5700 has exterior left chest pocket  $\circ$  5080 has interior left chest pocket  $\circ$  41 ½" back length on size medium

80% Polyester / 20% Cotton Performance Blend Cotton Country of Origin: Imported

| 5080          | FOUR-GRIPPER CLOSURE 💓<br>(Reg) S-3XL |
|---------------|---------------------------------------|
| COLOR:        | LB, WH                                |
| 5700          | FOUR-BUTTON CLOSURE<br>(Reg) XS-3XL   |
| COLOR:        | WH                                    |
|               |                                       |
| LB light blue | WH white                              |
|               |                                       |
|               |                                       |



# WOMEN'S LAB COAT

One-piece, lined collar with notched lapel Non-yellowing UV buttons for long-lasting whiteness through industrial laundry processing Five-button closure Darts at shoulder for shaping Left chest and two lower pockets Princess seams on back Decorative adjustable belted back No side vents 37" back length on size medium

80% Polyester / 20% Cotton Performance Blend Poplin Country of Origin: Imported

| 5210   | (Reg) S-4XL |  |
|--------|-------------|--|
| COLOR: | WH          |  |
|        |             |  |

WH white



adjustable belted back and princess seams





KP16WH

# LAPEL COUNTER COAT 🕕 🕼 🐨 🍏 🌌 💵

One-piece, lined collar with notched lapel  $\circ$  Left chest pocket and two lower pockets  $\circ$  Non-yellowing UV buttons for long-lasting whiteness through industrial laundry processing  $\circ$  Bartacked pencil stall  $\circ$  KP10 has blazer styling with rounded front hem  $\circ$  KP11 has princess seams on back

80% Polyester / 20% Combed Cotton Performance Blend Poplin Country of Origin: Imported

| KP10         | MEN'S THREE BUTTON                              | KP11   | WOMEN'S FOUR BUTTON              |
|--------------|-------------------------------------------------|--------|----------------------------------|
| COLOR:<br>RB | (30" back length on size medium)<br>(Reg) S-2XL | COLOR: | (28" back length on size medium) |
| RD           | (Reg) M-3XL                                     | ₩Н     | (Reg) S-2XL                      |
| LB, NV       | (Reg) S-3XL                                     |        |                                  |
| WH           | (Reg) XS-4XL, (Long) M-2XL                      |        |                                  |
|              |                                                 |        |                                  |

WH white

# SPECIALIZED LAPEL COUNTER COAT 🕕 🗈 🐨 🕱 🌌

**RB** royal blue

One-piece, lined collar with notched lapel  $\circ$  Two lower exterior pockets  $\circ$  Square-hemmed front  $\circ$  KP17 has princess seams on back

RD red

80% Polyester / 20% Combed Cotton Performance Blend Poplin Country of Origin: Imported

| KP16     | MEN'S THREE GRIPPER<br>(Reg) S-3XL (30" back length on size medium) M12 |
|----------|-------------------------------------------------------------------------|
| COLOR:   | WH                                                                      |
| KP17     | WOMEN'S FOUR GRIPPER<br>(Reg) S-2XL (28" back length on size medium)    |
| COLOR:   | ₩Н                                                                      |
| WH white |                                                                         |



# MEN'S NOTCH COLLAR LAPEL COUNTER COAT 🕕 🕼 🐨 🚳 🌌 🌆 12

One-piece collar with notched lapel  $\circ$  Non-yellowing UV buttons for long-lasting whiteness through industrial laundry processing  $\circ$  Left chest pocket and two lower pockets  $\circ$  5090 has pencil stall in chest pocket  $\circ$  30  $\frac{3}{4}$ " back length on size medium

 80% Polyester / 20% Cotton Performance Blend Poplin

 Country of Origin: Imported

 5090
 (Reg) XS-3XL

 COLOR:
 WH

65% Polyester / 35% Cotton Twill Country of Origin: Imported

4010 (Reg) XS-3XL

COLOR: WH

LB light blue

NV navy



PLEASE NOTE: SIZES MAY VARY BY COLOR. REFER TO THE 2014 VF IMAGEWEAR WHOLESALE PRODUCT GUIDE.

WH white



# food processing

0

0

.

ite -

.





# FULL CUT BUTCHER COAT

Six large dome snap closures  $\circ$ Interior chest pocket  $\circ$  Two oversized exterior pockets  $\circ$  Side and back vent openings  $\circ$  Full cut to wear over heavy clothes  $\circ$  45 ¼" back length on size medium

65% Polyester / 35% Cotton Twill Country of Origin: Imported





# SNAP-FRONT BUTCHER COAT

Six large dome snap closures  $\circ$  Interior left chest pocket  $\circ$  Two oversized lower exterior pockets  $\circ$  Side vent openings  $\circ$ 45" back length on size medium

100% Spun Polyester Plain Weave Country of Origin: Imported

| KS58   | (Reg) XS-5XL |
|--------|--------------|
| COLOR: | WH           |
|        |              |

WH white

KS16WH

# SNAP-FRONT SHORT BUTCHER COAT

One-piece collar with notched lapel  $\circ$  Five large dome snap closures  $\circ$  Interior left chest pocket  $\circ$  28¾" back length on size medium

100% Spun Polyester Plain Weave Country of Origin: Imported







# GRIPPER-FRONT BUTCHER COAT

Traditional fit with six-gripper front closure  $\circ$  Interior left chest pocket  $\circ$  Exterior lower pockets  $\circ$  Side vent openings  $\circ$  41 ½" back length on size medium

65% Polyester / 35% Cotton Twill Country of Origin: Imported

| KT18     | (Reg) S-3XL |
|----------|-------------|
| COLOR:   | WH          |
| WH white |             |



# GRIPPER-FRONT BUTCHER COAT

One-piece collar with notched lapel  $\circ$  Sixgripper front closure  $\circ$  Side vent openings  $\circ$ 4004 and KS64 have one interior chest pocket and two exterior lower pockets  $\circ$ 4016 and KS62 have one exterior chest pocket and two exterior lower pockets  $\circ$ 4006 has no pockets  $\circ$  44 ¾" back length on size medium

65% Polyester / 35% Cotton Twill Country of Origin: Imported

| 4004   | (Reg) S-4XL |
|--------|-------------|
| 4006   | (Reg) S-4XL |
| 4016   | (Reg) S-4XL |
| COLOR: | ₩Н          |

100% Spun Polyester Country of Origin: Imported

| KS64     | (Reg) XS-5XL |  |
|----------|--------------|--|
| KS62     | (Reg) XS-5XL |  |
| COLOR:   | WH           |  |
|          |              |  |
| WH white |              |  |



# GRIPPER-FRONT SHORT BUTCHER COAT

One-piece collar with notched lapel  $\circ$  0406 has a five-gripper front, one exterior chest pocket and two lower exterior pockets  $\circ$  0416 has a four-gripper front and no pockets  $\circ$  30<sup>3</sup>/<sub>4</sub>" back length on size medium

65% Polyester / 35% Cotton Twill Country of Origin: Imported

| 0406   | (Reg) S-4XL |
|--------|-------------|
| 0416   | (Reg) M-4XL |
| COLOR: | WH          |

WH white



PLEASE NOTE: SIZES MAY VARY BY COLOR. REFER TO THE 2014 VF IMAGEWEAR WHOLESALE PRODUCT GUIDE.

131







# GRIPPER-FRONT POCKETLESS BUTCHER COAT WITH KNIT CUFFS (L) (L) (W) (M) (M) [12]

One-piece, lined collar with notched lapel  $\circ$ Six-gripper front  $\circ$  Two-piece sleeve for better fit  $\circ$  Knit cuff  $\circ$  No pockets  $\circ$  No side vents  $\circ$ 44 ¾" back length based on size medium

100% Spun Polyester Plain Weave Country of Origin: Imported



\*New colors available Second Quarter 2014.





### BUTCHER WRAP 🕕 🕼 🛞 😹 🌌 🖬 12

One exterior chest pocket  $\circ$  WS50 and WT50 have two exterior lower pockets  $\circ$  WS40 has interior left chest pocket and two interior lower pockets  $\circ$  Reversible self-tie closure  $\circ$  Side vent openings  $\circ$  44 ½" back length on size medium

100% Polyester Plain Weave Country of Origin: Imported

| W\$40                                                           | (Reg) XS-5XL    |
|-----------------------------------------------------------------|-----------------|
| COLOR:                                                          | WH              |
| 100% Spun Polyester Plain Weave<br>Country of Origin: Imported  |                 |
| W\$50                                                           | (Reg) XS-5XL    |
| COLOR:                                                          | WH              |
| 65% Polyester / 35% Cotton Twill<br>Country of Origin: Imported |                 |
| ,                                                               |                 |
| ,                                                               |                 |
| Country of O                                                    | rigin: Imported |



# COLLARLESS BUTCHER WRAP 🕕 🕼 🐨 💓 🌌 🌌 💵

Three-quarter sleeves  $\circ$  Reversible self-tie closure  $\circ$  WP18 has no pockets  $\circ$  WP10 has interior left chest pocket and two exterior lower pockets  $\circ$  37" back length on size medium

80% Polyester / 20% Combed Cotton Poplin Country of Origin: Imported

| WP18          | (Reg) S-4XL* (*Sizes vary by color)               |
|---------------|---------------------------------------------------|
| COLOR:        | LB, NV, WH                                        |
| WP10          | (Reg) S-4XL* (*Sizes vary by color)               |
| COLOR:        | LB, NV, RB, RD, WH                                |
| LB light blue | NV navy     RB royal blue     RD red     WH white |



# SPECIALIZED POCKETLESS WORK SHIRT 🖤 🗈 🕼 🗮 🕱 🔳

Touchtex<sup>™</sup> technology with superior color retention, soil release and wickability ∘ Two-piece convertible collar with sewn-in stays ∘ Seven stainless steel gripper closures ∘ 32 ½" back length on size medium ∘ Women's companion (SP15 / SP25) shown on pages 82 and 135

65% Polyester / 35% Cotton Poplin Country of Origin: Imported

| SP26          | SP26 SHORT SLEEVE (Reg) S-6XL*, (Long) L-4XL* (*Sizes vary by color) |              |         |          | L* (*Sizes vary by color) |
|---------------|----------------------------------------------------------------------|--------------|---------|----------|---------------------------|
| SP16          | LONG SLEEVE (Reg) S-5XL*, (Long) M-4XL* (*Sizes vary by color)       |              |         |          |                           |
| COLOR:        | LA, LB, L                                                            | .T, NV, WH   |         |          |                           |
| LA light grey | LB light blue                                                        | LT light tan | NV navy | WH white |                           |

PLEASE NOTE: SIZES MAY VARY BY COLOR. REFER TO THE 2014 VF IMAGEWEAR WHOLESALE PRODUCT GUIDE.





### 

Touchtex<sup>™</sup> technology with superior color retention, soil release and wickability ∘ Two-piece convertible collar with sewn-in stays and stainless steel gripper closure ∘ Sevengripper front on SS26 and SS16 ∘ SS24 has six-button front and gripper at neck ∘ 32 ½" back length on size medium (33 ¾" on longs)

100% Spun Polyester Poplin Country of Origin: Imported

| SS26   | SHORT SLEEVE, NO POCKET    |
|--------|----------------------------|
|        | (Reg) S-4XL*, (Long) L-4XL |
| COLOR: | MB, WH                     |

SS16 LONG SLEEVE, NO POCKET (Reg) S-4XL, (Long) L-3XL

COLOR: WH

\* Sizes vary by color





# SPECIALIZED COTTON WORK SHIRT

Two-piece, lined collar with sewn-in stays  $\circ$  Pocketless  $\circ$ Seven stainless steel gripper closures  $\circ$  Separate two piece back yoke  $\circ$  32 ½" back length on size medium (33 ¾" on longs)

100% Cotton Twill Country of Origin: Imported

| SC16          | LONG SLEEVE<br>(Reg) S-3XL, (Long) L-2XL |
|---------------|------------------------------------------|
| COLOR:        | LB, NV, WH                               |
| LB light blue | NV navy WH white                         |





# WOMEN'S SPECIALIZED POCKETLESS Work Shirt (1) (15) (19) (19) (19) (19)

Touchtex<sup>™</sup> technology with superior color retention, soil release and wickability ∘ Two-piece convertible collar with sewn-in stays ∘ Six stainless steel gripper closures ∘ Squared bottom to wear tucked in or out ∘ 27" back length on size medium ∘ Men's companion (SP16 / SP26) on pages 21 and 133

65% Polyester / 35% Cotton Poplin Country of Origin: Imported

| SP25           | SHORT SLEEVE (Reg) S-4XL* |
|----------------|---------------------------|
| COLOR:         | LB, WH                    |
| SP15           | LONG SLEEVE (Reg) S-4XL   |
| COLOR:         | WH                        |
| * Sizes vary L | ny color                  |
| MB medium blue | WH white                  |



### SPECIALIZED WORK PANT 🕕 🕼 🐨 🏟

Touchtex<sup>™</sup> technology with superior color retention, soil release and wickability ∘ Hook-and-eye closure ∘ Slack-style front pockets and set-in hip pockets ∘ No buttons on garment

65% Polyester / 35% Cotton Twill Country of Origin: Imported

| PT56   | 30-42 |  |
|--------|-------|--|
| COLOR: | ₩Н    |  |
|        |       |  |

100% Spun Polyester Country of Origin: Imported

**PS56** 30-44 COLOR: **WH** 

WH white









# CHEF DESIGNS MASTER CHEF COAT (11) (15) (19) M12

Stand-up collar  $\circ$  French-cut front  $\circ$  Double breasted with twelve knot buttons  $\circ$  Welted chest pocket  $\circ$  Thermometer pocket on sleeve  $\circ$  Underarm ventilation  $\circ$  Pleated action back for ease of movement  $\circ$  29 ½" back length on size medium

100% Cotton Twill Country of Origin: Imported





# CHEF DESIGNS 100% COTTON CHEF COAT 🖤 M12

Stand-up collar  $\circ$  Double breasted with eight knot buttons  $\circ$  Left chest pocket  $\circ$  Thermometer pocket on left sleeve  $\circ$  Underarm ventilation eyelets  $\circ$  Clean-finish vented cuffs  $\circ$  30" back length on size medium

100% Cotton Twill Country of Origin: Imported

| 0440     | (Reg) S-4XL |
|----------|-------------|
| COLOR:   | WH          |
|          |             |
| WH white |             |



# CHEF DESIGNS WOMEN'S CHEF COAT 🕕 🕼 🐨 🚳 💵

Double breasted with ten pearl buttons  $\circ$  Non-yellowing UV buttons for long-lasting whiteness through industrial laundry processing  $\circ$  Left chest pocket  $\circ$  Thermometer pocket on left sleeve  $\circ$  Clean-finish vented cuffs  $\circ$ Pre-shrunk with soil release finish  $\circ$  28 ½" back length on size medium

65% Polyester / 35% Cotton Twill Country of Origin: Imported

| 0401     | (Reg) S-3XL |
|----------|-------------|
| COLOR:   | WH          |
|          |             |
| WH white |             |





# CHEF DESIGNS VENTED BACK CHEF COAT 🕕 🕼 🐨 🎯 🐋 💵

Ten pearl buttons  $\circ$  Non-yellowing UV buttons for long-lasting whiteness through industrial laundry processing  $\circ$  Left chest pocket  $\circ$  Thermometer pocket on left sleeve  $\circ$  Clean-finish cuff  $\circ$  Vented back with wickable mesh insert  $\circ$  30" back length on size medium

|        | er / 20% Cotton Poplin<br>igin: Imported |                    |
|--------|------------------------------------------|--------------------|
| KV30   | (Reg) S-3XL                              | 1                  |
| COLOR: | WH                                       |                    |
|        |                                          | vented back detail |



# CHEF DESIGNS TEN KNOT BUTTON CHEF COAT 🕕 🕼 🖤 🂵 🗉

Stand-up collar  $\circ$  Double breasted with ten knot buttons  $\circ$  Left chest pocket  $\circ$  Thermometer pocket on left sleeve  $\circ$  Clean-finish vented cuffs  $\circ$  30" back length on size medium

100% Spun Polyester Plain Weave Country of Origin: Imported

| 0421     | (Reg) XS-5XL |
|----------|--------------|
| COLOR:   | WH           |
|          |              |
| WH white |              |



# CHEF DESIGNS EXECUTIVE CHEF COAT (11) (15) (19) M12

Stand-up collar  $\circ$  Double breasted with ten knot buttons  $\circ$  Left chest pocket  $\circ$  Thermometer pocket on left sleeve  $\circ$  Embroidered underarm ventilation eyelets  $\circ$  Clean-finish vented cuffs  $\circ$  Pre-shrunk with soil release finish  $\circ$  30" back length on size medium

65% Polyester / 35% Cotton Twill Country of Origin: Imported

0420 (Reg) XS-4XL, (Long) M-XL

COLOR: WH

WH white





•

0

•

**CUSTOMIZATION** • black collar overlay with gold trim, black cuff overlay with gold trim, logo embroidery on left chest



0415WH



# 

Stand-up collar  $\circ$  Double breasted with 10 pearl buttons  $\circ$  Non-yellowing UV buttons for long-lasting whiteness through industrial laundry processing  $\circ$  Left chest pocket  $\circ$  Cleanfinish vented cuffs  $\circ$  Pre-shrunk with soil release finish  $\circ$  30" back length on size medium

80% Polyester / 20% Cotton Fine Line Twill Country of Origin: Imported

WH white

| 0400   | WITHOUT THERMOMETER POCKET<br>(Reg) 36-56         |
|--------|---------------------------------------------------|
| COLOR: | WH                                                |
| ,      | ter / 35% Cotton Twill<br>Irigin: Imported        |
| 0415   | THERMOMETER POCKET ON LEFT SLEEVE<br>(Reg) S-4XL  |
| COLOR: | WH                                                |
|        | Polyester Plain Weave<br>Drigin: Imported         |
| 0423   | THERMOMETER POCKET ON LEFT SLEEVE<br>(Reg) XS-5XL |
| COLOR: | WH                                                |
|        |                                                   |





# CHEF DESIGNS TUNIC CHEF COAT 🕕 🕼 🛞 🂓 🕷 💵

Crossover collar  $\circ$  Concealed gripper front  $\circ$  Thermometer pocket on left sleeve  $\circ$  Clean-finish vented cuffs  $\circ$  Pre-shrunk with soil release finish  $\circ$  30" back length on size medium

65% Polyester / 35% Cotton Twill Country of Origin: Imported

| KT80   | (Reg) S-2XL |
|--------|-------------|
| COLOR: | WH          |
|        |             |

WH white



# CHEF DESIGNS GARNISH CHEF COAT 🕕 🕼 🖤 💵

Black pearl buttons and black trim  $\circ$  Left chest pocket  $\circ$  Thermometer pocket on left sleeve  $\circ$  Clean-finish vented cuffs  $\circ$  Pre-shrunk with soil release finish  $\circ$  30" back length on size medium

65% Polyester / 35% Cotton Twill Country of Origin: Imported

| KT74     | (Reg) S-3XL |
|----------|-------------|
| COLOR:   | BT          |
| WH white |             |



# CHEF DESIGNS EIGHT KNOT BUTTON CHEF COAT (1) (1) (1) (1) (1)

Stand-up collar  $\circ$  Double-breasted front  $\circ$  Left chest pocket  $\circ$  Clean-finish vented cuffs  $\circ$  Pre-shrunk with soil release finish  $\circ$  30" back length on size medium

65% Polyester / 35% Cotton Twill Country of Origin: Imported

WH

| 0411                           | WITHOUT THERMOMETER POCKET<br>(Reg) S-4XL, (Long) L-3XL |
|--------------------------------|---------------------------------------------------------|
| COLOR:                         | WH                                                      |
| 65% Polyeste<br>Country of Ori | r / 35% Cotton Twill<br>igin: Imported                  |
| 0414                           | THERMOMETER POCKET ON LEFT SLEEVE<br>(Reg) S-3XL        |

COLOR:









# CHEF DESIGNS BLACK CHEF COAT

Stand-up collar  $\circ$  Left chest pocket  $\circ$  Thermometer pocket on left sleeve  $\circ$  Clean-finish vented cuffs  $\circ$  30" back length on size medium

65% Polyester / 35% Cotton Twill Country of Origin: Imported

# **EIGHT PEARL BUTTONS** (Reg) XS-5XL

COLOR: BK

100% Spun Polyester Twill Country of Origin: Imported

| 0425 | TEN PEARL BUTTONS (Reg) XS-5XL |
|------|--------------------------------|
| 0427 | TEN KNOT BUTTONS (Reg) XS-5XL  |
|      |                                |

COLOR: BK





### CHEF DESIGNS EIGHT PEARL BUTTON CHEF COAT (1) (15) (19) (20) (20)

Stand-up collar  $\circ$  Double-breasted front  $\circ$  Non-yellowing UV buttons for long-lasting whiteness through industrial laundry processing  $\circ$  Left chest pocket  $\circ$  Clean-finish vented cuffs  $\circ$  Pre-shrunk with soil release finish  $\circ$ 30" back length on size medium

65% Polyester / 35% Cotton Twill Country of Origin: Imported

0403 NO THERMOMETER POCKET (Reg) XS-5XL, (Long) L-3XL 0413 THERMOMETER POCKET ON LEFT SLEEVE (Reg) XS-5XL COLOR: WH





# CHEF DESIGNS THREE-QUARTER SLEEVE CHEF COAT 🕕 🕼 🐨 🍎 💵

Stand-up collar  $\circ$  Double breasted with eight pearl buttons  $\circ$  Non-yellowing UV buttons for long-lasting whiteness through industrial laundry processing  $\circ$  Left chest pocket  $\circ$  Pre-shrunk with soil release finish  $\circ$  30" back length on size medium

65% Polyester / 35% Cotton Twill Country of Origin: Imported

| 0402     | (Reg) S-4XL |
|----------|-------------|
| COLOR:   | WH          |
| WH white |             |



# CHEF DESIGNS HALF-SLEEVE CHEF COAT 🕕 🕼 🐨 🍏 💵

Stand-up collar  $\circ$  Double breasted with eight pearl buttons  $\circ$  Non-yellowing UV buttons for long-lasting whiteness through industrial laundry processing  $\circ$  Left chest pocket  $\circ$  Pre-shrunk with soil release finish  $\circ$  30" back length on size medium

65% Polyester / 35% Cotton Twill Country of Origin: Imported

| 0404     | (Reg) S-4XL |
|----------|-------------|
| COLOR:   | ₩Н          |
|          |             |
| WH white |             |



# CHEF DESIGNS MILITARY BUSCOAT 🕕 🕼 🐨 🚳 💵

Military collar  $\circ$  Single breasted with four pearl buttons  $\circ$  Non-yellowing UV buttons for long-lasting whiteness through industrial laundry processing  $\circ$  Left chest pocket and two lower pockets  $\circ$  Hemmed sleeves  $\circ$  Pre-shrunk with soil release finish  $\circ$  30" back length on size medium

65% Polyester / 35% Cotton Twill Country of Origin: Imported

| 4020   | (Reg) XS-2XL |
|--------|--------------|
| COLOR: | WH           |
|        |              |

WH white



PLEASE NOTE: SIZES MAY VARY BY COLOR. REFER TO THE 2014 VF IMAGEWEAR WHOLESALE PRODUCT GUIDE.



# CHEF DESIGNS SNAPPY V-NECK CHEF SHIRT 🕓 🐨 🕱 💵

Three-gripper front closure  $\circ$  Thermometer pocket on left sleeve  $\circ$  Side vents  $\circ$  28 ¾" back length on size medium

65% Polyester / 35% Cotton Poplin Country of Origin: Imported

SP06(Reg) S-3XLCOLOR:WH

WH white with white / black check



# CHEF DESIGNS CHECK V-NECK CHEF SHIRT (5) (19) MI

Black-and-white check pattern  $\circ$  One left chest pocket  $\circ$  Short sleeves  $\circ$  30" back length on size medium

65% Polyester / 35% Cotton Poplin Country of Origin: Imported

SP08 (Reg) S-3XL

COLOR: WB

WB white / black check



# CHEF DESIGNS LONG COOK SHIRT (1) (1) (1) (1)

Six-gripper front  $\circ$  Pocketless  $\circ$  Squared bottom to tuck in or wear out  $\circ$  30  $\frac{1}{2}''$  back length on size medium

100% Spun Polyester Plain Weave Country of Origin: Imported

| 5035   | (Reg) XS-5XL     |
|--------|------------------|
| COLOR: | BK (Plain Weave) |
|        | WH (Poplin)      |

65% Polyester / 35% Cotton Poplin Country of Origin: Imported

| 5050   | (Reg) S-4XL, (Long) L-3XL |
|--------|---------------------------|
| COLOR: | ₩Н                        |
|        |                           |







# CHEF DESIGNS COOK SHIRT (11) (15) (19) MI

Five-gripper front  $\circ$  Left chest pocket  $\circ$  Squared bottom to tuck in or wear out  $\circ$  28" back length on size medium

65% Polyester / 35% Cotton Poplin 

Country of Origin: Imported

| 5020   | GRIPPER FRONT |  |
|--------|---------------|--|
| COLOR: |               |  |
| BK     | (Reg) S-4XL   |  |
| ₩Н     | (Reg) S-5XL   |  |
|        |               |  |

100% Spun Polyester Poplin 

Country of Origin: Imported

| 5025   | GRIPPER FRONT |
|--------|---------------|
|        | (Reg) XS-5XL  |
| COLOR: | WH            |

80% Polyester / 20% Cotton Poplin • Country of Origin: Imported

| 5028   | GRIPPER FRONT<br>(Reg) S-3XL |
|--------|------------------------------|
| COLOR: | WH                           |







# **CHEF DESIGNS BUTTON-FRONT COOK SHIRT**

# 

Left chest pocket  $\circ$  Squared bottom to tuck in or wear out  $\circ$  28" back length on size medium

65% Polyester / 35% Cotton Poplin Country of Origin: Imported

**5010** (Reg) S-4XL COLOR: **WH** 





# CHEF DESIGNS BLACK TRIM COOK SHIRT

Black stand-up collar • Five black buttons on front placket • One left chest spade pocket • Squared bottom to tuck in or wear out • 28" back length on size medium

65% Polyester / 35% Cotton Poplin Country of Origin: Imported

| SP04     | (Reg) S-3XL |
|----------|-------------|
| COLOR:   | ₩Н          |
|          |             |
| WH white |             |





PC54BK

# CHEF DESIGNS 100% COTTON BAGGY CHEF PANT

Soft hand with wrinkle resistance  $\circ$  Fullelastic waist with drawstring  $\circ$  Two side seam pockets  $\circ$  One back patch pocket  $\circ$ Clean-finish hem  $\circ$  37" unfinished hem (sizes L, XL only)

100% Cotton Twill Country of Origin: Imported





## CHEF DESIGNS BAGGY CHEF PANT WITH ZIPPER FLY (IL) (IS) (III) (IS) (III)

Full-elastic waist with drawstring  $\circ$ Zipper fly  $\circ$  Two side seam pockets  $\circ$ One back patch pocket  $\circ$  Pre-cure with soil release finish

65% Polyester / 35% Cotton Twill Country of Origin: Imported

| PT55   | XS-3XL |
|--------|--------|
| COLOR: | BK, BW |
|        |        |

BK black BW black / white check



# 

Full-elastic waist with drawstring ∘ Two side seam pockets ∘ One back patch pocket ∘ Duraprint<sup>™</sup> technology for superior colorfastness on PS54CK and PS54CS

100% Spun Polyester Country of Origin: Imported



WB white / black check







5360BK

# CHEF DESIGNS BAGGY CHEF PANT

Full-elastic waist with drawstring  $\circ$  Two side seam pockets  $\circ$  One back patch pocket  $\circ$  Pre-cure with soil release finish

65% Polyester / 35% Cotton Twill Country of Origin: Imported

 5360
 XS-3XL

 COLOR:
 BK, BW





# CHEF DESIGNS SPUN POLYESTER CHECKED COOK PANT

Snap closure and zipper fly  $\circ$  Side-elastic waist  $\circ$  Two front slant pockets  $\circ$  Two patch hip pockets

*100% Spun Polyester Plain Weave Country of Origin: Imported* 

**PS64** 28-48

COLOR: WB





2020WH

# 

Side-elastic waistband  $\circ$  Brass zipper and snap closure  $\circ$  Two front slant pockets  $\circ$  Two patch hip pockets

65% Polyester / 35% Cotton Poplin Country of Origin: Imported

| 2030                                                            | 30-50               |  |
|-----------------------------------------------------------------|---------------------|--|
| COLOR:                                                          | BW (Yarn-dye check) |  |
| 65% Polyester / 35% Cotton Twill<br>Country of Origin: Imported |                     |  |
| 2020                                                            | 28-54               |  |
| COLOR:                                                          | BW (printed check)  |  |
| 2020                                                            | 30-46               |  |
| COLOR:                                                          | BK, WH              |  |
|                                                                 |                     |  |

BK black

BW black / white check WH white

148 [REDKAP.COM]





# CHEF DESIGNS CHEF HAT (15) (19) M21

Adjustable hook-and-loop closure

80% Polyester / 20% Cotton Poplin Country of Origin: Imported

HP60 One size fits all

COLOR: **BB, BK, RD, WH** 

| BB white with black band | <b>BK</b> black | RD red | WH white |
|--------------------------|-----------------|--------|----------|



HP70BK



# CHEF DESIGNS SKULL CAP 🛞 M22

Elastic back

65% Polyester / 35% Cotton Twill Country of Origin: Imported



BK black WH white

# CHEF DESIGNS CHEF BALL CAP

Adjustable back tab • Sewn-in moisture barrier • Eyelet ventilation

100% Cotton Twill Country of Origin: Imported

HT56 One size fits all

BB

COLOR:



BB black / white check with black bill

BK black



# CHEF DESIGNS NECKERCHIEF (15) (19)

20" x 40" triangle

80% Polyester / 20% Cotton Plain Weave Country of Origin: Imported

| NP12   | One size fits all |
|--------|-------------------|
| COLOR: | BK, RB, RD        |

65% Polyester / 35% Cotton Poplin Country of Origin: Imported

| NP12   | One size fits all |
|--------|-------------------|
| COLOR: | WH                |

RB royal blue RD red

WH white



# CHEF DESIGNS PREMIUM BIB APRON (IL) (IS) (III)

Adjustable neck strap with plastic buckle  $\circ$  Two-section pocket  $\circ$  Soil release  $\circ$  24" W x 34" L

65% Polyester / 35% Cotton Twill Country of Origin: Imported





# CHEF DESIGNS PREMIUM SHORT BIB APRON (IL) (IS) (III)

Adjustable neck strap with plastic buckle  $\circ$  Three-section pocket  $\circ$  28" W x 24" L

65% Polyester / 35% Cotton Twill Country of Origin: Imported

| TT32 One size fits all |                    |                 |
|------------------------|--------------------|-----------------|
| COLOR:                 | BK, BR, HO         | i, NV           |
|                        |                    |                 |
| <b>BK</b> black        | <b>BR</b> hurgundy | HG hunter green |

NV navy



# CHEF DESIGNS STANDARD BIB APRON

Strong tubular braid ties  $\circ$  Soil release finish  $\circ$  1751 has pencil pocket on chest

65% Polyester / 35% Cotton Twill Country of Origin: Imported

| 1751                                               | 30"W x 33"L (One size fits all)            |  |
|----------------------------------------------------|--------------------------------------------|--|
| COLOR:                                             | BK, WH                                     |  |
|                                                    | ter / 35% Cotton Twill<br>Drigin: Imported |  |
| 1430                                               | 30"W x 33"L (One size fits all)            |  |
| COLOR:                                             | BK, DR, HG, NV, RB, RD, WH                 |  |
| 100% Spun Polyester<br>Country of Origin: Imported |                                            |  |
| 2500                                               | 27"W x 31"L (One size fits all)            |  |
| COLOR:                                             | BK (Twill)                                 |  |









# **CHEF DESIGNS TUXEDO APRON**

Adjustable strap closure • Center-divided patch pocket • Soil release finish • 28"W x 32"L

65% Polyester / 35% Cotton Twill Country of Origin: Imported

| TT38   | One size fits all |
|--------|-------------------|
| COLOR: | BK                |





# **CHEF DESIGNS BISTRO APRON**

Extra long ties across top of apron • Large rectangular pocket with pencil divider • Wrinkle-resistant cotton • 28"W x 32"L

65% Polyester / 35% Cotton Twill Country of Origin: Imported

| TT34   | One size fits all |
|--------|-------------------|
| COLOR: | BK, WH            |

100% Cotton Twill Country of Origin: Imported

| TC34            | One size fits all<br>(Homewash only) |          |
|-----------------|--------------------------------------|----------|
| COLOR:          | WB                                   |          |
| <b>BK</b> black | WB chalk stripe                      | WH white |

2134WH

# **CHEF DESIGNS BAR APRON**

Basic styling  $\circ$  Tubular braid ties  $\circ$ Pocketless o 29"W x 32"L

65% Polyester / 35% Cotton Twill Country of Origin: Imported

2134 One size fits all COLOR: WH







1790WH



# **CHEF DESIGNS 4-WAY BAR APRON**

Tubular braid ties • Pocketless • 29" W x 32" L

65% Polyester / 35% Cotton Twill Country of Origin: Imported

1790 One size fits all

COLOR: WH

| <br> | <br> | _ |
|------|------|---|



# **CHEF DESIGNS WAIST APRON**

Three-section front pocket  $\circ$  Self ties  $\circ$ 23"W x 11"L with squared corners

65% Polyester / 35% Cotton Twill Country of Origin: Imported

| TT46     | One size fits all |          |
|----------|-------------------|----------|
| COLOR:   | BK, NV, WH        |          |
|          |                   |          |
| BK black | NV navy           | WH white |

| NV navy | WH white |
|---------|----------|



TT36BK



# CHEF DESIGNS HALF APRON

Three-section pouch pocket  $\circ$  Self ties  $\circ$  20" W x 13" L with rounded corners

65% Polyester / 35% Cotton Twill Country of Origin: Imported

| TT36   | One size fits all |
|--------|-------------------|
| COLOR: | ВК                |





# CHEF DESIGNS COBBLER APRON

Adjustable side ties  $\circ$  Split-pouch pocket  $\circ$  26 ½" back length on size medium

80% Polyester / 20% Cotton Poplin Country of Origin: Imported



# CHEF DESIGNS BUTTON-FRONT VEST

Four-button front  $\circ$  Chest pocket  $\circ$  Two lower front pockets  $\circ$  23" back length on size medium

65% Polyester / 35% Cotton Twill Country of Origin: Imported















# LINDEN GREY® SUMMIT SHIRT (III)

Dual-action stain repel / release  $\circ$  Banded collar with sewn-in collar stays on 1P10  $\circ$  Hidden-button front placket for easy customization through Imagine It^®  $\circ$  Dyed-to-match buttons

*3.5 oz. Poplin, 65% Polyester / 35% Cotton Country of Origin: Imported* 

| 1P10          | POINT COLLAR<br>Unisex XS-6XL |  |
|---------------|-------------------------------|--|
| 1 <b>P</b> 30 | BANDED COLLAR                 |  |
|               | Unisex XS-6XI                 |  |

COLOR: BK, BU, GO, IV, JD, RB, SP, WH





# FORMAL SHIRT / BLOUSE

Banded collar and bib front with  $1\!\!\!/4"$  pleats  $\circ$  Pearl white and black stud buttons  $\circ$  Adjustable button cuff

*3 oz. 65% Polyester / 35% Cotton Country of Origin: Imported* 

| 1P18   | MEN'S (Reg) S-4XL, (Sleeve) 30/31-36/37* |
|--------|------------------------------------------|
| 1P17   | WOMEN'S (Reg) 2-28                       |
| COLOR: | WH                                       |

\* Sleeve length varies by shirt size

WH white



# FORMAL WINGTIP SHIRT / BLOUSE

Wingtip rise collar and bib front with  $\frac{1}{4}$ " pleats  $\circ$  Pearl white and black stud buttons  $\circ$  Adjustable button cuff

*3 oz. 65% Polyester / 35% Cotton Country of Origin: Imported* 

| 1P14   | MEN'S (Reg) S-4XL, (Sleeve) 30/31-36/37* |
|--------|------------------------------------------|
| 1P11   | WOMEN'S (Reg) 2-28                       |
| COLOR: | WH                                       |

\* Sleeve length varies by shirt size

WH white

WH white



# FORMAL SHIRT WITH ONYX BAND

Banded collar tipping in onyx  $\circ$  Hidden-button placket  $\circ$  Adjustable button cuffs

*3 oz. 65% Polyester / 35% Cotton Broadcloth Country of Origin: Imported* 

FB83 UNISEX (Neck) XS-3XL, (Sleeve) 30/31-36/37\* COLOR: WH

\* Sleeve length varies by neck size







# BROCADE VEST 🐨 🖭 斑

Soil resistant  $\circ$  Fully lined  $\circ$  Belted, adjustable back  $\circ$ Contains two outside pockets and two inside pockets

6 oz. 100% Polyester Country of Origin: Imported

| 5Y30   | SALT AND PEPPER Unisex XS-5XL |
|--------|-------------------------------|
| COLOR: | SP                            |
| 5Y32   | GOLD, RED Unisex XS-5XL       |
| COLOR: | GO, RD                        |
| 5Y34   | ROYAL BLUE Unisex XS-5XL      |
| COLOR: | RB                            |









SP salt and pepper



# FIVE-BUTTON VEST 🛞 M17

Curved neckline • Front single-welt pockets • Pockets in lining for small items

100% Polyester Country of Origin: Imported

| 4Y18   | Unisex XS-4XL |
|--------|---------------|
| COLOR: | ВК            |

BK black



# BOW TIES 💿

Fully adjustable to fit all sizes o Traditional bow tie styling

100% Polyester Country of Origin: Imported

7XT0 POLYESTER FAILLE BK

COLOR:







2Y02BK

# MEN'S SERVICE TROUSERS

Comfort-stretch fabric for better ease of movement • Water-repel finish • Expandable waistband for all-day comfort • Hook-andeye closure

5 oz. 100% Polyester with Comfort Stretch Country of Origin: Imported

| 2Y02            | <b>PLAIN FRONT</b><br>(Reg) 28-54                                                   |  |
|-----------------|-------------------------------------------------------------------------------------|--|
| COLOR:          | ВК                                                                                  |  |
|                 |                                                                                     |  |
| <b>BK</b> black |                                                                                     |  |
|                 |                                                                                     |  |
|                 | expandable waistband<br>detail — available on men's<br>and women's service trousers |  |



2Y01BK

# WOMEN'S SERVICE PANT

Feminine fit  $\circ$  Comfort-stretch fabric for better ease of movement  $\circ$  Water-repel finish  $\circ$  Expandable waistband for all-day comfort  $\circ$  Hook-and-eye closure

*5 oz. 100% Polyester with Comfort Stretch Country of Origin: Imported* 

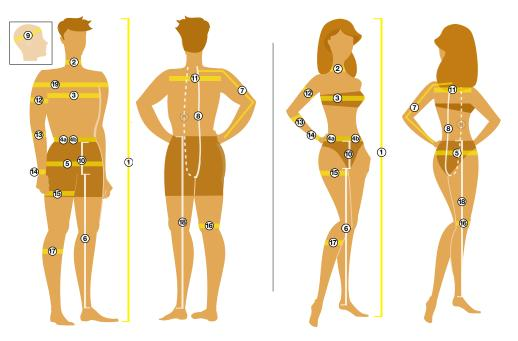
| 2Y01   | <b>Plain Front</b><br>2-28 |
|--------|----------------------------|
| COLOR: | ВК                         |
|        |                            |

**BK** black





# **MEASURING GUIDELINES**



# 1 HEIGHT

Stand straight against a wall without your shoes. Make a mark level with the top of your head. Measure from this point down to the floor.

#### (2) NECK

Measure around the base of the neck where a collared shirt would fit, or measure a collar band on a shirt that fits you well.

#### (3) CHEST/BUST

Measure the fullest part of your chest/bust. Hold the tape firmly, but not tightly. Be sure the tape is level and straight across your back. Stand naturally.

#### (4a) WAIST / MID-SECTION

First, remove your belt. Then, measure over shirt (not over pants) at the position you normally wear your pants. Hold the tape firmly but not tightly. For shirts and covering garments such as coveralls - measure midsection over clothing around the fullest part of the abdomen. Note: Include both "A" and "B" measurements if ordering multiple garments.

# 5 HIPS

Stand with your heels together. Measure around the fullest part of the hips. Hold the tape measure straight and level.

#### 6 INSEAM

Standing straight, measure the distance from the crotch to just below the ankle bone. OR using similar style pants that fit you well: lay garment flat with front and back creases and smooth. Measure along the inside seam of one leg from the bottom of the hem to the crotch.

#### SLEEVE

Bend the elbow slightly. Start at the center back of the neck and measure across the shoulder to the elbow and down to the wrist bone.

# (8) TRUNK

Measure from base of neck (front) down around crotch and back up to the bottom of the collar. (For coveralls only)

#### 9 CAP / HAT SIZE

Measure the circumference of the head at it's widest diameter, approximately 1/8" above the ears.

#### (10) FRONT & BACK RISES

FRONT - This is the distance from the center front at the top of the waistband to the intersection of the crotch seams. BACK - This is the distance from the center back at the top of the waistband to the intersection of the crotch seams.

# (11) ACROSS SHOULDERS

While standing with arms down, measure across the back from one shoulder joint to the other.

#### (12) UPPER ARM / BICEP

Measure the maximum circumference of the upper arm just below the under arm.

#### (13) FOREARM

Measure the maximum circumference of the forearm at approximately 6" above the wrist.

## (14) WRIST

Measure the wrist circumference over the wrist bone.

# (15) THIGH

Measure around thigh (parallel to floor), below crotch.

#### (16) KNEE

With the leg straight, measure the knee circumference over the knee cap and parallel to the floor.

# (17) CALF

Measure the circumference of the largest part of the lower leg approximately half way between the knee and ankle and parallel to the floor.

#### (18) OUTSEAM

Measure along the outside of the leg from the top of the waistband to the bottom of the hem of just below the ankle bone. OR - lay garment flat, measure along outseam from top of band to bottom of hem.

#### (19) OVER ARM

With arms at the sides, measure around the broadest part of the shoulders and upper arms, keeping the tape level at all times. If over-arm measurement is 7" larger than chest measurement, go up one size.



|       | Х      | S      |        | 5      | I      | N       |         | -       | Х       | L       | XX      | (L      | 3)      | KL      | 4)      | (L      |
|-------|--------|--------|--------|--------|--------|---------|---------|---------|---------|---------|---------|---------|---------|---------|---------|---------|
| Size  | 2      | 4      | 6      | 8      | 10     | 12      | 14      | 16      | 18      | 20      | 22      | 24      | 26      | 28      | 30      | 32      |
| Bust  | 31½-32 | 32½-33 | 33½-34 | 34½-35 | 35½-36 | 36½-37½ | 38-39   | 39½-40½ | 41½-42½ | 43½-44½ | 45½-46½ | 47½-48½ | 49½-50½ | 51½-52½ | 53½-54½ | 55½-56½ |
| Waist | 23½-24 | 24½-25 | 25½-26 | 26½-27 | 27½-28 | 28½-29½ | 30-31   | 31½-32½ | 33-34½  | 35-36½  | 37-38½  | 39-40½  | 41-42½  | 43-44½  | 45-46½  | 47-48½  |
| Hip   | 33-33½ | 34-34½ | 35-35½ | 36-36½ | 37-37½ | 38-39   | 39½-40½ | 41-42   | 42½-44  | 44½-46  | 46½-48  | 48½-50  | 50½-52  | 52½-54  | 54½-56  | 56½-58  |

#### LFC-01 — Alpha/Numeric Conversion Chart — Women's Measurements

Height Petite: 4'11"-5'3" Regular: 5'3½"-5'7" Tall: 5'7½"-5'11"

#### LFC-02 — Alpha/Numeric Conversion Chart — Women's Measurements

|          |          | Х           | S           | 5           | S                 | N           | 1        | l      | -      | Х           | L       | XX          | (L          | 3)          | (L          | 42      | (L      |
|----------|----------|-------------|-------------|-------------|-------------------|-------------|----------|--------|--------|-------------|---------|-------------|-------------|-------------|-------------|---------|---------|
| Size     | 0        | 2           | 4           | 6           | 8                 | 10          | 12       | 14     | 16     | 18          | 20      | 22          | 24          | 26          | 28          | 30      | 32      |
| Bust     | 32-33    | 33-34       | 34-35       | 35-36       | 36-37             | 37-38       | 38-39½   | 39½-41 | 41-42½ | 421⁄2-441⁄2 | 44½-46½ | 461⁄2-481⁄2 | 48½-50½     | 50½-52½     | 52½-54½     | 54½-56½ | 56½-58½ |
| Waist    | 25-26    | 26-27       | 27-28       | 28-29       | 29-30             | 30-31       | 31-32½   | 32½-34 | 34-35½ | 35½-37½     | 37½-39½ | 39½-41½     | 411⁄2-431⁄2 | 431⁄2-451⁄2 | 451⁄2-471⁄2 | 47½-49½ | 49½-51½ |
| Hip      | 34½-35½  | 351⁄2-361⁄2 | 361⁄2-371⁄2 | 37½-38½     | 38½-39½           | 391⁄2-401⁄2 | 401⁄2-42 | 42-43½ | 43½-45 | 45-47       | 47-49   | 49-51       | 51-53       | 53-55       | 55-57       | 57-59   | 59-61   |
| 11.2.1.1 | Detite ( |             | Desula      | - E101/IL E | 1711 <b>T</b> -11 |             | 110      |        |        |             |         |             |             |             |             |         |         |

Height Petite: 4'11"-5'3" Regular: 5'3½"-5'7" Tall: 5'7½"-5'11"

#### LFC-11 — Women's Knit Shirts

| [ | Size  | XXS    | XS     | S      | М      | L      | XL     | XXL    | 3XL    | 4XL    | 5XL    | 6XL    | 7XL    | 8XL    |
|---|-------|--------|--------|--------|--------|--------|--------|--------|--------|--------|--------|--------|--------|--------|
|   | Waist | 24½-27 | 27½-30 | 30½-33 | 31½-36 | 36½-39 | 39½-43 | 43½-47 | 47½-51 | 51½-55 | 55½-59 | 59½-63 | 63½-67 | 67½-71 |

#### LFC-13 — Women's Fit Chart

| Alpha Size   | Х      | S      | 9      | 5      | I      | N       | l       | -       | Х       | L       | XX      | (L      | 32       | KL      | 42      | XL      |
|--------------|--------|--------|--------|--------|--------|---------|---------|---------|---------|---------|---------|---------|----------|---------|---------|---------|
| Numeric Size | 2      | 4      | 6      | 8      | 10     | 12      | 14      | 16      | 18      | 20      | 22      | 24      | 26       | 28      | 30      | 32      |
| Bust         | 31½-32 | 32½-33 | 33½-34 | 34½-35 | 35½-36 | 36½-37½ | 38-39   | 39½-40½ | 41½-42½ | 43½-44½ | 45½-46½ | 47½-48½ | 49½-50½  | 51½-52½ | 53½-54½ | 55½-56½ |
| Waist        | 25-25½ | 26-26½ | 27-27½ | 28-28½ | 29-29½ | 30-31   | 31½-32½ | 33-34   | 34½-36  | 36½-38  | 38½-40  | 40½-42  | 421⁄2-44 | 44½-46  | 46½-48  | 48½-50  |
| Hip          | 35-35½ | 36-36½ | 37-37½ | 38-38½ | 39-39½ | 40-41   | 41½-42½ | 43-44   | 44½-46  | 46½-48  | 48½-50  | 50½-52  | 52½-54   | 54½-56  | 56½-58  | 58½-60  |

Height Petite: 4'11"-5'3" Regular: 5'3½"-5'7" Tall: 5'7½"-5'11"





#### MFC-01 — Men's Shirts

| Alpha<br>Size | XS | S  | М  | L  | XL | XXL | 3XL | 4XL | 5XL |
|---------------|----|----|----|----|----|-----|-----|-----|-----|
| Max.<br>Chest | 30 | 34 | 38 | 40 | 44 | 48  | 50  | 54  | 58  |

#### MFC-03 — Men's Knit Shirts

| ĺ | Size  | XXS   | XS    | S     | М     | L     | XL     | XXL    | 3XL    | 4XL    | 5XL    | 6XL    | 7XL    | 8XL    |
|---|-------|-------|-------|-------|-------|-------|--------|--------|--------|--------|--------|--------|--------|--------|
| ĺ | Chest | 29-32 | 32-35 | 35-38 | 38-41 | 41-45 | 45-49½ | 49½-54 | 54-58½ | 58½-63 | 63-67½ | 67½-72 | 72-76½ | 76½-81 |

Height Regular: up to 5'11" Tall: over 5'11"

#### MFC-06 — Men's Baggy Chef Pant

| Size  | XXS   | XS    | S     | М     | L     | XL    | XXL   | 3XL   | 4XL   | 5XL   | 6XL   | 7XL   | 8XL   |
|-------|-------|-------|-------|-------|-------|-------|-------|-------|-------|-------|-------|-------|-------|
| Waist | 19-23 | 23-27 | 27-31 | 31-35 | 35-39 | 39-43 | 43-47 | 47-51 | 51-55 | 55-59 | 59-63 | 63-67 | 67-71 |

Men's Pants - Size is determined by waist and inseam measurements. To order, specify waist and inseam in inches.

#### MFC-07 — Men's Alpha Dress Shirt Fit Chart

|                                                                                      | Size                                                                                                                                                                                                                                                                                                                                        | S       | М       | L       | XL             | XXL            | 3XL     | 4XL         | 5XL         |  |
|--------------------------------------------------------------------------------------|---------------------------------------------------------------------------------------------------------------------------------------------------------------------------------------------------------------------------------------------------------------------------------------------------------------------------------------------|---------|---------|---------|----------------|----------------|---------|-------------|-------------|--|
|                                                                                      | Neck                                                                                                                                                                                                                                                                                                                                        | 13%-14½ | 14%-15½ | 15%-16½ | 16%-17½        | 17%-18½        | 18%-19½ | 195/8-201/2 | 205/8-211/2 |  |
|                                                                                      | Chest                                                                                                                                                                                                                                                                                                                                       | 32½-36  | 36½-40  | 40½-44  | 44½-48         | 48½-52         | 52½-56  | 56½-60      | 60½-64      |  |
| Ma                                                                                   | ax. Waist                                                                                                                                                                                                                                                                                                                                   | 35¼     | 39¾     | 44¼     | 48¾            | 52¾            | 56¾     | 60¾         | 64¾         |  |
|                                                                                      | Neck         13%-14½         14%-15½         15%-16½           Chest         32½-36         36½-40         40½-44           Max. Waist         35¼         39¾         44¼           32         33         34         44¼           33         34         55         56         66           37         SL         51         50         66 |         |         |         | Pogular P      | ok longth      |         |             |             |  |
| 32     Regular Back Length       33     34       35     Regular Back Length plus 1½" |                                                                                                                                                                                                                                                                                                                                             |         |         |         |                |                |         |             |             |  |
| ŧ                                                                                    | Chest         32½-36         36½-40         4           Max. Waist         35¼         39¾         4           32         33         34         35           35         36         37         4                                                                                                                                             |         |         |         | Dogular Dook I | ongth plus 114 |         |             |             |  |
| 33         34           35         Regular Back Length plus 1½"                      |                                                                                                                                                                                                                                                                                                                                             |         |         |         |                |                |         |             |             |  |
| eve                                                                                  | 36                                                                                                                                                                                                                                                                                                                                          |         |         |         | Degular Deek   | angth plus 1"  |         |             |             |  |
| S                                                                                    | 37                                                                                                                                                                                                                                                                                                                                          |         |         |         | Regular Back   | Length plus 4" |         |             |             |  |
|                                                                                      | SL                                                                                                                                                                                                                                                                                                                                          |         |         |         | Regular Ba     | ack Length     |         |             |             |  |
|                                                                                      | SSL                                                                                                                                                                                                                                                                                                                                         |         |         |         | Regular Back   | Length plus 4" |         |             |             |  |

Sleeve Length is based on actual body measurement. Body length varies accordingly as shown above.

#### MFC-09 --- Men's Alpha Work Shirt Fit Chart

|                  | Size      | S       | М       | L       | XL             | XXL            | 3XL        | 4XL        | 5XL        |
|------------------|-----------|---------|---------|---------|----------------|----------------|------------|------------|------------|
|                  | Neck      | 13%-14½ | 14%-15½ | 15%-16½ | 16%-17½        | 17%-18½        | 185%-191⁄2 | 195%-201⁄2 | 205%-211/2 |
|                  | Chest     | 34½-38  | 38½-42  | 42½-46  | 46½-50         | 50½-53         | 53½-56     | 56½-59     | 59½-62     |
| Ма               | ıx. Waist | 36      | 40      | 44      | 48             | 51½            | 55         | 58½        | 62         |
| e<br>h           | RG        | 33      | 33½     | 34      | 34½            | 35             | 35         | 35         | 35         |
| Sleeve<br>Length | LN        | 35½     | 35½     | 36      | 36             | 36             | 36         | 36         | 36         |
| S                | XLN       | 37      | 37      | 37      | 37             | 37             | 37         | 37         | 37         |
|                  | RG        |         |         |         | Regular Ba     | ack Length     |            |            |            |
| ıgth             | LN        |         |         |         | Regular Back L | ength plus 1½' | I          |            |            |
| Back Length      | XLN       |         |         |         | Regular Back   | Length plus 4" |            |            |            |
| Baci             | SS        |         |         |         | Regular Ba     | ack Length     |            |            |            |
|                  | SSL       |         |         |         | Regular Back   | Length plus 4" |            |            |            |

Stock sizes may vary by color/item. Note:

Sizes are based on actual body measurements in inches. Styles and sizes are subject to change or withdraw without notice.



#### MFC-10 — Men's Alpha Dress Shirt Fit Chart

|                  | Size      | S       | M       | L        | XL             | XXL            | 3XL         | 4XL         | 5XL     |
|------------------|-----------|---------|---------|----------|----------------|----------------|-------------|-------------|---------|
|                  | Neck      | 13%-14½ | 14%-15½ | 15%-16½  | 16%-17½        | 17%-18½        | 181/8-191/2 | 195/8-201/2 | 20%-21½ |
|                  | Chest     | 32½-36  | 36½-40  | 401⁄2-44 | 44½-48         | 48½-52         | 52½-56      | 56½-60      | 60½-64  |
| Ma               | ıx. Waist | 35¼     | 39¾     | 44¼      | 48¾            | 52¾            | 56¾         | 60¾         | 64¾     |
|                  | RG        | 33      | 33½     | 34       | 34½            | 35             | 35          | 35          | 35      |
| Sleeve<br>Length | LN        | 35½     | 35½     | 36       | 36             | 36             | 36          | 36          | 36      |
| S                | XLN       | 37      | 37      | 37       | 37             | 37             | 37          | 37          | 37      |
|                  | RG        |         |         |          | Regular Ba     | ack Length     |             |             |         |
| gth              | LN        |         |         |          | Regular Back L | ength plus 1½' | I           |             |         |
| Back Length      | XLN       |         |         |          | Regular Back   | Length plus 4" |             |             |         |
| Bac              | SS        |         |         |          | Regular Ba     | ack Length     |             |             |         |
|                  | SSL       |         |         |          | Regular Back   | Length plus 4" |             |             |         |

#### MFC-12 — Men's Jackets

| Alpha Size | X   | S   | 5   | 5   | N   | Λ   | I   |     | X   |     | XX  | (L  | 3)  | (L  | 4)  | (L  | 5)  | (L  | 6)  | (L  | 7)  | (L  | 8)  | KL  |
|------------|-----|-----|-----|-----|-----|-----|-----|-----|-----|-----|-----|-----|-----|-----|-----|-----|-----|-----|-----|-----|-----|-----|-----|-----|
| Chest Size | 32  | 34  | 36  | 38  | 40  | 42  | 44  | 46  | 48  | 50  | 52  | 54  | 56  | 58  | 60  | 62  | 64  | 66  | 68  | 70  | 72  | 74  | 76  | 78  |
| Chest Max. | 32" | 34" | 36" | 38" | 40" | 42" | 44" | 46" | 48" | 50" | 52" | 54" | 56" | 58" | 60" | 62" | 64" | 66" | 68" | 70" | 72" | 74" | 76" | 78" |

NOTE: If waist size is larger than chest size, use waist measurement as size. HEIGHT: Short: 5'3" - 5'7" Regular: 5'7" - 5'11" Long: 5'11" - 6'3" XLong: 6'3" - 6'7"

#### MFC-17 — Men's Parkas

| Alpha Size | XS              | S                    | М  | L             | XL | XXL | 3XL | 4XL | 5XL |
|------------|-----------------|----------------------|----|---------------|----|-----|-----|-----|-----|
| Chest Max. | 34              | 36                   | 40 | 44            | 48 | 50  | 52  | 54  | 56  |
| NOTE IS    | in Leannachtean | ale and all an error |    | and the start |    |     |     |     |     |

NOTE: If waist size is larger than chest size, use waist measurement as size.

#### MFC-18 — Men's Vest

| Alpha Size | М  | XL | 3XL | 5XL | 7XL |
|------------|----|----|-----|-----|-----|
| Chest Max. | 40 | 48 | 52  | 56  | 60  |

#### MFC-19 — Men's Jacket

| Alpha Size | XS | S  | М  | L  | XL | XXL | 3XL | 4XL | 5XL |
|------------|----|----|----|----|----|-----|-----|-----|-----|
| Chest Max. | 37 | 40 | 43 | 46 | 49 | 52  | 56  | 60  | 64  |

NOTE: If waist size is larger than chest size, use waist measurement as size.

#### MFC-20 — Men's Knit Shirts

| Size | Chest  |
|------|--------|
| XXS  | 27-30  |
| XS   | 30-33  |
| S    | 33-36  |
| М    | 36-39  |
| L    | 39-43  |
| XL   | 43-47½ |
| XXL  | 47½-52 |
| 3XL  | 52-56½ |
| 4XL  | 56½-61 |
| 5XL  | 61-65½ |
| 6XL  | 65½-70 |
| 7XL  | 70-74½ |
| 8XL  | 74½-79 |

#### MFC-21 — Chef Hat

| Alpha Size                 | L    |
|----------------------------|------|
| Maximum Head Circumference | 24¼" |
| Maximum Hat Size           | 7¾   |

#### MFC-22 — Skull Cap

| Alpha Size         | М       | L       |
|--------------------|---------|---------|
| Head Circumference | 23"-24" | 25"-26" |

#### **Metric Conversion Chart: Inches to Centimeters**

221⁄2

23

23½ 60

57

58

| Neck | Sizes |   | ١  | Waist / ( | Che | est Size | S   |  |
|------|-------|---|----|-----------|-----|----------|-----|--|
| in   | cm    |   | in | cm        |     | in       | cm  |  |
| 13   | 33    |   | 28 | 71        |     | 44       | 112 |  |
| 13½  | 34    |   | 29 | 74        |     | 46       | 117 |  |
| 14   | 36    |   | 30 | 76        |     | 48       | 122 |  |
| 14½  | 37    |   | 31 | 79        |     | 50       | 127 |  |
| 15   | 38    |   | 32 | 81        |     | 52       | 132 |  |
| 15½  | 39    |   | 33 | 84        |     | 54       | 137 |  |
| 16   | 41    |   | 34 | 86        |     | 56       | 142 |  |
| 16½  | 42    |   | 35 | 89        |     | 58       | 147 |  |
| 17   | 43    |   | 36 | 91        |     | 60       | 152 |  |
| 17½  | 44    |   | 37 | 94        |     | 62       | 157 |  |
| 18   | 46    |   | 38 | 97        |     | 64       | 163 |  |
| 18½  | 47    |   | 29 | 99        |     | 66       | 168 |  |
| 19   | 48    |   | 40 | 102       |     | 68       | 173 |  |
| 19½  | 50    |   | 42 | 107       |     | 70       | 178 |  |
| 20   | 51    |   |    |           |     |          |     |  |
| 20½  | 52    |   |    | Inseam    | ۱L  | engths   |     |  |
| 21   | 53    |   | in | cm        |     | in       | cm  |  |
| 21½  | 55    |   | 28 | 71        |     | 33       | 84  |  |
| 22   | 56    | 1 | 29 | 74        |     | 34       | 86  |  |
|      |       | 4 |    |           | L   |          |     |  |

30

31

32

76

79

81

35

36

37

89

91

94



#### MFC-24 — Men's Unlined Coveralls & Overalls

| Alpha Size XS |        | S      | S M    |        | N      | l      | L        | Х      | XL     |        | XXL    |        | (L     | 4XL    |        | 5XL      |        |        |
|---------------|--------|--------|--------|--------|--------|--------|----------|--------|--------|--------|--------|--------|--------|--------|--------|----------|--------|--------|
| Numeric Size  | 32     | 34     | 36     | 38     | 40     | 42     | 44       | 46     | 48     | 50     | 52     | 54     | 56     | 58     | 60     | 62       | 64     | 66     |
| Chest Size    | 30½-32 | 32½-34 | 34½-36 | 36½-38 | 38½-40 | 40½-42 | 421⁄2-44 | 44½-46 | 46½-48 | 48½-50 | 50½-52 | 52½-54 | 54½-56 | 56½-58 | 58½-60 | 601⁄2-62 | 62½-64 | 64½-66 |
| Waist Max.    | 30½    | 32½    | 34½    | 36½    | 38½    | 40½    | 42½      | 44½    | 46½    | 48½    | 50½    | 52½    | 54½    | 56½    | 58½    | 60½      | 62½    | 64½    |

Short: 5'3" - 5'7" Regular: 5'7" - 5'11" Long: 5'11" - 6'3" XLong: 6'3" - 6'7"

#### MFC-25 — Men's Jacket

| Alpha Size | XS | S  | М  | L  | XL | XXL | 3XL | 4XL | 5XL |
|------------|----|----|----|----|----|-----|-----|-----|-----|
| Chest Max. | 36 | 39 | 42 | 45 | 48 | 52  | 55  | 58  | 63  |

NOTE: If waist size is larger than chest size, use waist measurement as size.

#### MFC-26 — Men's Lined Coveralls & Overalls

| Al   | Alpha Size |        | S      | 9      | S      | Ν      | 1      | l        | -      | Х      | L      | XX     | KL     | 3)     | (L     | 42     | (L     | 5      | XL     |
|------|------------|--------|--------|--------|--------|--------|--------|----------|--------|--------|--------|--------|--------|--------|--------|--------|--------|--------|--------|
| Nume | eric Size  | 30     | 32     | 34     | 36     | 38     | 40     | 42       | 44     | 46     | 48     | 50     | 52     | 54     | 56     | 58     | 60     | 62     | 64     |
| Ch   | iest Size  | 28½-30 | 30½-32 | 32½-34 | 34½-36 | 36½-38 | 38½-40 | 401⁄2-42 | 42½-44 | 44½-46 | 46½-48 | 48½-50 | 50½-52 | 52½-54 | 54½-56 | 56½-58 | 58½-60 | 60½-62 | 62½-64 |
| Wa   | aist Max.  | 28½    | 30½    | 321⁄2  | 34½    | 36½    | 38½    | 40½      | 42½    | 44½    | 46½    | 48½    | 50½    | 52½    | 54½    | 56½    | 58½    | 60½    | 62½    |

Short: 5'3" - 5'7" Regular: 5'7" - 5'11" Long: 5'11" - 6'3" XLong: 6'3" - 6'7"

#### MFC-27 — Lab Counter Coats

| Alpha Size | XS | S  | М  | L  | XL  | XXL | 3XL | 4XL | 5XL |
|------------|----|----|----|----|-----|-----|-----|-----|-----|
| Chest Max. | 36 | 39 | 42 | 46 | 50½ | 55  | 59½ | 64  | 68½ |
| Hip Max.   | 36 | 39 | 42 | 46 | 50½ | 55  | 59½ | 64  | 68½ |

#### MFC-30 — Vest

| Alpha Size | XS      | S       | М       | L       | XL      | XXL     | 3XL     | 4XL     | 5XL     | 6XL     | 7XL     | 8XL     |
|------------|---------|---------|---------|---------|---------|---------|---------|---------|---------|---------|---------|---------|
| Chest      | 28¼-30¼ | 30¼-33¼ | 33¼-36¼ | 36¼-40¼ | 40¼-44¼ | 44¼-49¼ | 49¼-52¼ | 52¼-56¼ | 56¼-60¼ | 60¼-64¼ | 64¼-68¼ | 68¼-72¼ |
| Hip Max.   | 29¼     | 32¼     | 35¼     | 39¼     | 43¼     | 47¼     | 51¼     | 55¼     | 59¼     | 63¼     | 67¼     | 71¼     |

Regular: Height up to 5'7" Long: Height over 5'7"



#### MFC-46 — Men's Alpha Dress Shirt Fit Chart

|                  | Size      | S                            | М       | L       | XL           | 2XL            | 3XL         | 4XL        | 5XL        |  |  |  |  |
|------------------|-----------|------------------------------|---------|---------|--------------|----------------|-------------|------------|------------|--|--|--|--|
|                  | Neck      | 13%-14½                      | 14%-15½ | 15%-16½ | 16%-17½      | 17%-18½        | 181/8-191/2 | 195%-201⁄2 | 205%-211⁄2 |  |  |  |  |
|                  | Chest     | 34½-38                       | 38½-42  | 42½-46  | 46½-50       | 50½-53         | 53½-56      | 56½-59     | 59½-62     |  |  |  |  |
| Ma               | ax. Waist | 36                           | 40      | 44      | 48           | 51½            | 55          | 58½        | 62         |  |  |  |  |
|                  | RG        | 34¼                          | 34¾     | 35¼     | 35¾          | 36¼            | 36¾         | 37¼        | 37¾        |  |  |  |  |
| Sleeve<br>Length | LN        | 35¾                          | 36¼     | 36¾     | 37¼          | 37¾            | 38¼         | 38¾        | 39¼        |  |  |  |  |
| S I              | XLN       | 37¼                          | 37¾     | 38¼     | 38¾          | 39¼            | 39¾         | 40¼        | 40¾        |  |  |  |  |
|                  | RG        | Regular Back Length          |         |         |              |                |             |            |            |  |  |  |  |
| 튧                | LN        | Regular Back Length plus 1½" |         |         |              |                |             |            |            |  |  |  |  |
| Back Length      | XLN       |                              |         |         | Regular Back | Length plus 4" |             |            |            |  |  |  |  |
| Bac              | SS        |                              |         |         | Regular Ba   | ack Length     |             |            |            |  |  |  |  |
|                  | SSL       |                              |         |         | Regular Back | Length plus 4" |             |            |            |  |  |  |  |

#### MFC-47 — Men's Numeric Dress Shirt Fit Chart

| Size (Neck)   |                                                                                                   | 14                             | 14½                          | 15     | 15½    | 16     | 16½    | 17     | 17½         | 18         | 18½    | 19     | 19½    | 20     | 20½    | 21     | 21½    |
|---------------|---------------------------------------------------------------------------------------------------|--------------------------------|------------------------------|--------|--------|--------|--------|--------|-------------|------------|--------|--------|--------|--------|--------|--------|--------|
|               | Chest                                                                                             | 32½-34                         | 34½-36                       | 36½-38 | 38½-40 | 40½-42 | 42½-44 | 44½-46 | 46½-48      | 48½-50     | 50½-52 | 52½-54 | 54½-56 | 56½-58 | 58½-60 | 60½-62 | 62½-64 |
| Max. Wais     |                                                                                                   | 33                             | 35¼                          | 37½    | 39¾    | 42     | 44¼    | 46½    | 48¾         | 50¾        | 52¾    | 54¾    | 56¾    | 58¾    | 60¾    | 62¾    | 64¾    |
| Sleev         | Sleeve Length is based on actual body measurement. Body length varies accordingly as shown below: |                                |                              |        |        |        |        |        |             |            |        |        |        |        |        |        |        |
|               | 32                                                                                                |                                | Regular Back Length          |        |        |        |        |        |             |            |        |        |        |        |        |        |        |
|               | 33                                                                                                | regulai dack Length            |                              |        |        |        |        |        |             |            |        |        |        |        |        |        |        |
| ŧ             | 34                                                                                                | Dogular Dock Longth alug 11/4" |                              |        |        |        |        |        |             |            |        |        |        |        |        |        |        |
| Sleeve Length | 35                                                                                                |                                | Regular Back Length plus 1½" |        |        |        |        |        |             |            |        |        |        |        |        |        |        |
| eeve          | 36                                                                                                |                                | Regular Back Length plus 4"  |        |        |        |        |        |             |            |        |        |        |        |        |        |        |
| <u>s</u>      | 37                                                                                                |                                |                              |        |        |        |        | regi   |             |            | 54     |        |        |        |        |        |        |
|               | SS                                                                                                |                                |                              |        |        |        |        |        | Regular Ba  | ack Length |        |        |        |        |        |        |        |
|               | SSL                                                                                               |                                |                              |        |        |        |        | Reg    | ular Back I | Length plu | s 4"   |        |        |        |        |        |        |

#### MFC-50 — Men's Shirt Fit Chart

| Regul            | ar & Tall | S                            | М                                                              | L                                                              | XL       | 2XL     | 3XL                                                            | 4XL                                   | 5XL        |  |  |  |  |  |
|------------------|-----------|------------------------------|----------------------------------------------------------------|----------------------------------------------------------------|----------|---------|----------------------------------------------------------------|---------------------------------------|------------|--|--|--|--|--|
|                  | Neck      | 135%-141⁄2                   | 14 <sup>5</sup> / <sub>8</sub> -15 <sup>1</sup> / <sub>2</sub> | 15%-16½                                                        | 16%-17½  | 17%-18½ | 185%-191⁄2                                                     | 19 <sup>5</sup> /8-20 <sup>1</sup> /2 | 205%-211/2 |  |  |  |  |  |
|                  | Chest     | 32½-36                       | 36½-40                                                         | 401⁄2-44                                                       | 44½-48   | 48½-52  | 52½-56                                                         | 56½-60                                | 60½-64     |  |  |  |  |  |
| Sleeve<br>Length | RG        | 34½                          | 35                                                             | 35½                                                            | 36       | 36½     |                                                                |                                       |            |  |  |  |  |  |
| Slei             | TL        |                              |                                                                | 37                                                             | 37½      | 38      | 38½                                                            | 39                                    | 39½        |  |  |  |  |  |
| lgth             | RG        | Regular Back Length          |                                                                |                                                                |          |         |                                                                |                                       |            |  |  |  |  |  |
| Back Length      | TL        | Regular Back Length plus 2½" |                                                                |                                                                |          |         |                                                                |                                       |            |  |  |  |  |  |
| Bac              | SS        | Regular Back Length          |                                                                |                                                                |          |         |                                                                |                                       |            |  |  |  |  |  |
|                  | Big       | 1X                           | 2XL                                                            | 3XL                                                            | 4XL      | 5XL     | 6X                                                             |                                       |            |  |  |  |  |  |
|                  | Neck      | 16%-17½                      | 17%-18½                                                        | 18 <sup>5</sup> / <sub>8</sub> -19 <sup>1</sup> / <sub>2</sub> | 19%-20½  | 20%-21½ | 18 <sup>5</sup> / <sub>8</sub> -19 <sup>1</sup> / <sub>2</sub> |                                       |            |  |  |  |  |  |
|                  | Chest     | 46¼-49¾                      | 50¼-53¾                                                        | 54¼-57¾                                                        | 58¼- 61¾ | 62¼-65¾ | 66¼-69¾                                                        |                                       |            |  |  |  |  |  |
| Sleeve<br>Length | RG        | 35¾                          | 36                                                             | 36¼                                                            | 36½      | 36¾     | 37                                                             |                                       |            |  |  |  |  |  |
| Back<br>Length   | RG        | Regular Back Length          |                                                                |                                                                |          |         |                                                                |                                       |            |  |  |  |  |  |

#### MFC-52 — Men's Jacket

| Alpha<br>Size | S  | М  | L  | XL | XXL | 3XL | 4XL | 5XL |
|---------------|----|----|----|----|-----|-----|-----|-----|
| Max.<br>Waist | 39 | 42 | 45 | 48 | 51  | 54  | 57  | 60  |

NOTE: If waist size is larger than chest size, use waist measurement as size.



| LOT #        | PAGE | SIZE CHART       | LOT #        | PAGE | SIZE CHART       | LOT #        | PAGE | SIZE CHART | LOT #            | PAGE    | SIZE CHART       |
|--------------|------|------------------|--------------|------|------------------|--------------|------|------------|------------------|---------|------------------|
| 0400         | 140  | MFC-12           | 5050         | 144  | MFC-09           | JT38         | 866  | MFC-12     | PD60             | 57      |                  |
| 0401         | 138  | LFC-01           | 5080         | 126  | MFC-12           | JT40         | 66   | MFC-12     | PD60ED           | 108     |                  |
| 0402         | 143  | MFC-12           | 5090         | 127  | MFC-12           | JT50         | 65   | MFC-12     | PD63             | 91      | LFC-02           |
| 0403         | 142  | MFC-12           | 5210         | 126  | LFC-01           | JT50EN       | 111  | MFC-12     | PD70             | 61      |                  |
| 0404         | 143  | MFC-12           | 5360         | 148  | MFC-06           | JY32AB       | 99   | MFC-12     | PD80             | 60      |                  |
| 0406         | 131  | MFC-12           | 5700         | 126  | MFC-12           | JY32HV       | 99   | MFC-12     | PP73             | 121     | LFC-01           |
| 0411         | 141  | MFC-12           | 5702         | 86   | LFC-11           | JY32JF       | 99   | MFC-12     | PS54             | 147     | MFC-06           |
| 0413         | 142  | MFC-12           | 5Y30         | 158  |                  | JY38HVB      | 100  | MFC-17     | PS56             | 51      |                  |
| 0415         | 140  | MFC-12           | 5Y32         | 158  |                  | KC82         | 138  | MFC-12     | PS64             | 148     |                  |
| 0416         | 131  | MFC-12           | 5Y34         | 158  |                  | KK26         | 73   | MFC-27     | PT10             | 43      |                  |
| 0420         | 139  | MFC-12           | 7701         | 39   | MFC-03           | KK28         | 72   | MFC-27     | PT18HVB          | 101     |                  |
| 0421         | 139  | MFC-12           | 7702         | 39   | MFC-03           | KP10         | 127  | MFC-12     | PT180VB          | 101     |                  |
| 0423         | 140  | MFC-12           | 7XT0         | 158  |                  | KP11         | 127  | LFC-01     | PT20             | 42      |                  |
| 0425         | 142  | MFC-12           | 8301         | 39   | MFC-01           | KP13         | 125  | LFC-01     | PT20EN           | 107     |                  |
| 0427         | 142  | MFC-12           | 9K03         | 114  | LFC-02           | KP14         | 124  | MFC-12     | PT21             | 87      | LFC-02           |
| 0440         | 138  | MFC-12           | 9P01         | 118  | LFC-02           | KP15         | 125  | LFC-01     | PT22             | 43      |                  |
| 1360         | 153  | MFC-30           | 9S01         | 118  | LFC-02           | KP16         | 127  | MFC-12     | PT26             | 52      |                  |
| 1430         | 150  |                  | 9\$03        | 115  | LFC-02           | KP17         | 127  | LFC-01     | PT27             | 90      | LFC-02           |
| 1751         | 150  |                  | 9\$05        | 116  | LFC-02           | KP18         | 124  | MFC-12     | PT2A             | 47      |                  |
| 1790         | 142  |                  | AB12         | 59   |                  | KP38         | 124  | MFC-12     | PT2C             | 48      |                  |
| 1K00         | 114  | MFC-12           | AB14         | 59   |                  | KP43         | 119  | LFC-01     | PT32             | 45      |                  |
| 1P10         | 156  | MFC-10           | BD10         | 79   |                  | KP44         | 119  | MFC-12     | PT34             | 52      |                  |
| 1P11         | 157  |                  | BD10ED       | 109  |                  | KP70         | 124  | MFC-27     | PT38             | 46      |                  |
| 1P14         | 157  |                  | BD30         | 79   | MFC-26           | KP72         | 124  | MFC-27     | PT39             | 88      | LFC-13           |
| 1P17         | 157  |                  | CC14         | 78   | MFC-24           | KS16         | 130  | MFC-12     | PT42             | 52      |                  |
| 1P18         | 157  |                  | CC16         | 78   | MFC-24           | KS58         | 130  | MFC-12     | PT4A             | 55      |                  |
| 1P24         | 32   | MFC-12           | CC18         | 76   | MFC-24           | KS60         | 132  | MFC-12     | PT4C             | 54      |                  |
| 1P30         | 156  | MFC-10           | CD32         | 79   | MFC-26           | KS62         | 131  | MFC-12     | PT50             | 44      |                  |
| 1P60         | 117  | MFC-01           | CK44         | 73   | MFC-24           | KS64         | 131  | MFC-12     | PT55             | 147     | MFC-06           |
| 1800         | 117  | MFC-01           | CP30         | 77   | MFC-24           | KT18         | 131  | MFC-12     | PT56             | 51      |                  |
| 1T11         | 85   | LFC-02           | CP40         | 77   | MFC-24           | KT30         | 72   | MFC-12     | PT59             | 88      | LFC-01           |
| 1T12         | 31   | MFC-10           | CT10         | 77   | MFC-24           | KT33         | 126  | LFC-01     | PT60             | 44      |                  |
| 1T21         | 85   | LFC-02           | CT10EN       | 111  | MFC-24           | KT34         | 126  | MFC-12     | PT61             | 87      | LFC-01           |
| 1T22         | 31   | MFC-10           | CT10HVB      | 101  | MFC-24           | KT50         | 130  | MFC-12     | PT62             | 45      |                  |
| 2020         | 148  |                  | CT100VB      | 110  | MFC-24           | KT74         | 141  | MFC-12     | PT66             | 53      |                  |
| 2030         | 148  |                  | CT16         | 78   | MFC-24           | КТ76         | 142  | MFC-12     | PT88             | 46      |                  |
| 2134         | 151  |                  | CT30         | 76   | MFC-26           | KT80         | 141  | MFC-12     | PT89             | 90      | LFC-02           |
| 2500         | 150  |                  | DP23         | 119  | LFC-01           | KV30         | 139  | MFC-12     | PZ20             | 51      | 2.0 02           |
| 2M11         | 114  | LFC-02           | DP29         | 119  | LFC-01           | LN30         | 65   | MFC-12     | PZ33             | 89      | LFC-02           |
| 2P11         | 114  | LFC-02           | FB83         | 115  |                  | NP12         | 149  |            | SB12             | 14      | MFC-46           |
| 2\$11        | 116  | LFC-02           | HB20         | 59   |                  | PC10         | 49   |            | SB22             | 14      | MFC-46           |
| 2Y01         | 159  |                  | HD20         | 69   |                  | PC20         | 49   |            | SC10             | 21      | MFC-46           |
| 2Y02         | 159  |                  | HP60         | 149  | MFC-21           | PC26         | 52   |            | SC14             | 28      | MFC-10           |
| 4004         | 133  | MFC-12           | HP70         | 149  | MFC-22           | PC44         | 50   |            | SC16             | 21, 134 | MFC-46           |
| 4006         | 131  | MFC-12           | HT56         | 149  | 111 0 22         | PC45         | 89   | LFC-02     | SC20             | 21, 104 | MFC-46           |
| 4010         | 137  | MFC-12           | JD20         | 69   | MFC-12           | PC46         | 50   | 210.02     | SC24             | 28      | MFC-10           |
| 4010         | 137  | MFC-12<br>MFC-12 | JD20         | 68   | MFC-12           | PC54         | 147  | MFC-06     | SC30             | 20      | MFC-46           |
| 4010         | 131  | MFC-12<br>MFC-12 | JN10         | 66   | MFC-12<br>MFC-19 | PC76         | 51   | 1110-00    | SC30EG           | 107     | MFC-46           |
| 4020<br>4Y18 | 143  | MFC-12<br>MFC-17 | JN30         | 67   | MFC-12           | PC86         | 54   |            | SC30EN           | 107     | MFC-46           |
| 5010         | 138  | MFC-17<br>MFC-09 | JP66         | 68   | MFC-12<br>MFC-25 | PD30         | 61   |            | SC40             | 20      | MFC-46           |
| 5010         | 146  | MFC-09<br>MFC-09 | JP60<br>JP70 | 67   | MFC-25<br>MFC-12 | PD30<br>PD40 | 58   |            | SC40<br>SC40EG   | 107     | MFC-46<br>MFC-46 |
| 5020         | 145  | MFC-09<br>MFC-09 | JF70<br>JT22 | 64   | MFC-12<br>MFC-12 | PD40<br>PD50 | 56   |            | SC40EG<br>SC40EN | 107     | MFC-46<br>MFC-46 |
|              | 145  |                  |              |      | MFC-12<br>MFC-12 | PD50<br>PD52 | 50   |            |                  | 32      | MFC-46<br>MFC-07 |
| 5028         |      | MFC-09           | JT30WM       | 1411 |                  |              |      |            | SC64             |         |                  |
| 5035         | 144  | MFC-09           | JT36         | 865  | MFC-12           | PD54         | 56   |            | SC70             | 27      | MFC-46           |



| SC74       32       MFC-07         SD10       29       MFC-50         SD20       29       MFC-10         SE14       23       MFC-46         SE33       82       LFC-02         SE43       82       LFC-02         SH10       24       MFC-46         SK02       35       MFC-03         SK02       35       MFC-03         SK11       86       LFC-02         SK14       34       MFC-03         SK28       33       MFC-03         SK28       33       MFC-03         SK46       37       MFC-03         SK46       37       MFC-03         SK46       37       MFC-03         SK52       35       MFC-03         SK52       35       MFC-03         SK58       33       MFC-03         SK72       38       MFC-03         SK72       38       MFC-03         SK82       38       MFC-03         SK94       36       MFC-03         SK94       36       MFC-03         SK92       38       MFC-03         SK94       36       MF                                                                                                                                                                               | LOT #        | PAGE       | SIZE CHART       | LOT #    | PAGE                           | SIZE CHART      |  |  |  |  |
|-----------------------------------------------------------------------------------------------------------------------------------------------------------------------------------------------------------------------------------------------------------------------------------------------------------------------------------------------------------------------------------------------------------------------------------------------------------------------------------------------------------------------------------------------------------------------------------------------------------------------------------------------------------------------------------------------------------------------------------------------------------------------------------------------------------------------------------------------------------------------------------------------------------------------------------------------------------------------------------------------------------------------------------------------------------------------------------------------------------------|--------------|------------|------------------|----------|--------------------------------|-----------------|--|--|--|--|
| SD20       29       MFC-50         SD78       27       MFC-10         SE14       23       MFC-46         SE24       23       MFC-46         SE33       82       LFC-02         SH10       24       MFC-46         SK02       35       MFC-03         SK08       35       MFC-03         SK11       86       LFC-02         SK14       34       MFC-03         SK28       33       MFC-03         SK46       37       MFC-52         SK46       37       MFC-03         SK50       34       MFC-03         SK52       35       MFC-03         SK52       35       MFC-03         SK52       35       MFC-03         SK47       86       LFC-01         SK52       35       MFC-03         SK42       38       MFC-03         SK47       86       MFC-03         SK42       38       MF                                                                                                                                                                               | SP24EN       | 106        | MFC-46           | TP23     | 120                            | LFC-01          |  |  |  |  |
| SD78       27       MFC-10         SE14       23       MFC-46         SE24       23       MFC-46         SE33       82       LFC-02         SE43       82       LFC-02         SH10       24       MFC-46         SH20       24       MFC-46         SK02       35       MFC-03         SK08       35       MFC-03         SK11       86       LFC-02         SK14       34       MFC-03         SK28       33       MFC-03         SK46       37       MFC-52         SK47       86       LFC-01         SK50       34       MFC-03         SK52       35       MFC-03         SK58       33       MFC-03         SK58       33       MFC-03         SK42       38       MFC-03         SK52       35       MFC-03         SK42       38       MFC-03         SK42       38       MFC-03         SK42       38       MFC-03         SK52       35       MFC-03         SK40       37       MFC-46         SL00       28       MF                                                                                                                                                                               | SP24GM       | 18         | MFC-09           | TP27     | 120                            | LFC-01          |  |  |  |  |
| SE14       23       MFC-46         SE24       23       MFC-46         SE33       82       LFC-02         SE43       82       LFC-02         SH10       24       MFC-46         SK02       35       MFC-03         SK08       35       MFC-03         SK11       86       LFC-02         SK14       34       MFC-03         SK28       33       MFC-03         SK46       37       MFC-52         SK47       86       LFC-01         SK50       34       MFC-03         SK52       35       MFC-03         SK58       33       MFC-03         SK72       38       MFC-03         SK82       38       MFC-03         SK82       38       MFC-03         SK10       14       MFC-46         SL20       14       MFC-03         SK10       28       MFC-03         SK10       28       MFC-03         SL10       14       MFC-46         SL20       14       MFC-46         SP04       146       MFC-09         SP10       2       MF                                                                                                                                                                               | SP240N       | 104        | MFC-46           | TP31     | 120                            | LFC-01          |  |  |  |  |
| SE24       23       MFC-46         SE33       82       LFC-02         SE43       82       LFC-02         SH10       24       MFC-46         SK02       35       MFC-03         SK08       35       MFC-03         SK11       86       LFC-02         SK14       34       MFC-03         SK28       33       MFC-03         SK28       33       MFC-03         SK46       37       MFC-52         SK47       86       LFC-01         SK50       34       MFC-03         SK52       35       MFC-03         SK58       33       MFC-03         SK52       35       MFC-03         SK22       38       MFC-03         SK23       38       MFC-03         SK2       38       MFC-03         SK42       38       MFC-03         SK10       14       MFC-46         SL20       14       MFC-46         SL20       14       MFC-46         SP04       146       MFC-07         SP06       144       MFC-46         SP10       12       M                                                                                                                                                                               | SP24WM       | 104        | MFC-46           | TP61     | 153                            | MFC-67          |  |  |  |  |
| SE33       82       LFC-02         SE43       82       LFC-02         SH10       24       MFC-46         SK02       35       MFC-03         SK08       35       MFC-03         SK11       86       LFC-02         SK14       34       MFC-03         SK14       34       MFC-03         SK28       33       MFC-03         SK46       37       MFC-52         SK47       86       LFC-01         SK50       34       MFC-03         SK52       35       MFC-03         SK52       35       MFC-03         SK82       38       MFC-03         SK82       38       MFC-03         SK42       38       MFC-03         SK82       38       MFC-03         SK10       14       MFC-46         SL20       14       MFC-46         SL20       14       MFC-46         SL20       14       MFC-67         SP06       144       MFC-68         SP10       22       MFC-46         SP11       14       MFC-46         SP14       19       M                                                                                                                                                                               | SP25         | 82         | LFC-01           | ТТ30     | 150                            |                 |  |  |  |  |
| SE43         82         LFC-02           SH10         24         MFC-46           SH20         24         MFC-46           SK02         35         MFC-03           SK08         35         MFC-03           SK11         86         LFC-02           SK14         34         MFC-03           SK28         33         MFC-03           SK28         33         MFC-03           SK46         37         MFC-52           SK47         86         LFC-01           SK50         34         MFC-03           SK52         35         MFC-03           SK72         38         MFC-03           SK82         38         MFC-03           SK20         14         MFC-46           SL00         14         MFC-46           SL20         14         MFC-46           SL20         14         MFC-46           SL20         14         MFC-46           SP04         146         MFC-09           SP06         144         MFC-46           SP10         22         MFC-46           SP14         12         MFC-46                                                                                                 | SP26         | 19, 133    | MFC-46           | ТТ32     | 150                            |                 |  |  |  |  |
| SH10         24         MFC-46           SH20         24         MFC-46           SK02         35         MFC-03           SK08         35         MFC-03           SK11         86         LFC-02           SK14         34         MFC-03           SK28         33         MFC-03           SK28         33         MFC-03           SK46         37         MFC-52           SK47         86         LFC-01           SK50         34         MFC-03           SK52         35         MFC-03           SK52         35         MFC-03           SK52         35         MFC-03           SK52         35         MFC-03           SK42         38         MFC-03           SK10         14         MFC-46           SL00         14         MFC-46           SL20         14         MFC-09           SP04         146         MFC-09           SP05         144         MFC-46           SP10         22         MFC-46           SP11         14         MFC-46           SP14         19         MFC-46                                                                                                 | SP28         | 17         | MFC-09           | ТТ34     | 151                            |                 |  |  |  |  |
| SH20         24         MFC-46           SK02         35         MFC-03           SK08         35         MFC-03           SK11         86         LFC-02           SK14         34         MFC-03           SK28         33         MFC-03           SK46         37         MFC-52           SK46         37         MFC-52           SK47         86         LFC-01           SK50         34         MFC-03           SK52         35         MFC-03           SK52         35         MFC-03           SK72         38         MFC-03           SK42         38         MFC-03           SK44         MFC-46           SL2                                                                                                | SP35         | 121        | MFC-46           | ТТ36     | 153                            |                 |  |  |  |  |
| SK02         35         MFC-03           SK08         35         MFC-03           SK11         86         LFC-02           SK14         34         MFC-03           SK28         33         MFC-03           SK28         33         MFC-03           SK46         37         MFC-52           SK47         86         LFC-01           SK50         34         MFC-03           SK52         35         MFC-03           SK52         35         MFC-03           SK72         38         MFC-03           SK82         38         MFC-03           SK82         38         MFC-03           SK40         36         MFC-03           SK10         14         MFC-46           SL20         14         MFC-46           SL20         14         MFC-09           SP04         146         MFC-09           SP04         146         MFC-09           SP10         22         MFC-46           SP11         14         MFC-46           SP14         19         MFC-46           SP14         106         MFC-46                                                                                                | SP50         | 26         | MFC-07           | ТТ38     | 151                            |                 |  |  |  |  |
| SK08         35         MFC-03           SK11         86         LFC-02           SK14         34         MFC-03           SK28         33         MFC-03           SK30         37         MFC-03           SK46         37         MFC-03           SK46         37         MFC-03           SK47         86         LFC-01           SK50         34         MFC-03           SK52         35         MFC-03           SK58         33         MFC-03           SK82         38         MFC-03           SK82         38         MFC-03           SK82         38         MFC-03           SK94         36         MFC-03           SK10         14         MFC-46           SL20         14         MFC-46           SL20         14         MFC-09           SP04         146         MFC-09           SP04         146         MFC-09           SP10         14         MFC-46           SP11         12         MFC-46           SP14         19         MFC-46           SP14         106         MFC-46                                                                                                | SP60         | 26         | MFC-07           | Π46      | 152                            |                 |  |  |  |  |
| SK11       86       LFC-02         SK14       34       MFC-03         SK28       33       MFC-03         SK28       37       MFC-52         SK46       37       MFC-52         SK47       86       LFC-01         SK50       34       MFC-03         SK52       35       MFC-03         SK58       33       MFC-03         SK72       38       MFC-03         SK2       38       MFC-03         SK2       38       MFC-03         SK42       38       MFC-03         SL10       14       MFC-46         SL20       14       MFC-46         SL20       14       MFC-07         SL60       28       MFC-07         SP04       146       MFC-09         SP05       144       MFC-46         SP10       22       MFC-46         SP10       14       MFC-46         SP11       12       MFC-46         SP14       19       MFC-46         SP14       19       MFC-46         SP14       19       MFC-46         SP14EG       106 <td< td=""><td>SP65</td><td>119</td><td>LFC-01</td><td>VD22</td><td>68</td><td>MFC-12</td></td<>                                                                                    | SP65         | 119        | LFC-01           | VD22     | 68                             | MFC-12          |  |  |  |  |
| SK14       34       MFC-03         SK28       33       MFC-03         SK30       37       MFC-03         SK46       37       MFC-52         SK47       86       LFC-01         SK50       34       MFC-03         SK52       35       MFC-03         SK52       35       MFC-03         SK52       35       MFC-03         SK42       38       MFC-03         SK82       38       MFC-03         SK20       14       MFC-46         SL20       14       MFC-46         SL20       14       MFC-07         SL60       28       MFC-07         SP04       146       MFC-09         SP05       144       MFC-46         SP10       14       MFC-46         SP10       22       MFC-46         SP14       12       MFC-46         SP14       13       MFC-46         SP14       19       MFC-46         SP14AC       18       MFC-09         SP14EG       106       MFC-46         SP14EG       106       MFC-46         SP14QM       104                                                                                                                                                                           | SP74         | 24         | MFC-07           | VT22     | 67                             | MFC-12          |  |  |  |  |
| SK28       33       MFC-03         SK30       37       MFC-03         SK46       37       MFC-52         SK47       86       LFC-01         SK50       34       MFC-03         SK52       35       MFC-03         SK52       35       MFC-03         SK58       33       MFC-03         SK72       38       MFC-03         SK82       38       MFC-03         SK82       38       MFC-03         SK10       14       MFC-46         SL20       14       MFC-46         SL20       14       MFC-09         SP04       146       MFC-09         SP04       146       MFC-09         SP05       144       MFC-46         SP10       22       MFC-46         SP11       14       MFC-46         SP13       82       LFC-01         SP14       19       MFC-46         SP14       19       MFC-46         SP14AC       18       MFC-09         SP14AC       18       MFC-09         SP14AC       18       MFC-46         SP14S       17                                                                                                                                                                              | SP80         | 30         | MFC-07           | VYV6     | 100                            | MFC-18          |  |  |  |  |
| SK30       37       MFC-03         SK46       37       MFC-52         SK47       86       LFC-01         SK50       34       MFC-03         SK52       35       MFC-03         SK52       35       MFC-03         SK72       38       MFC-03         SK72       38       MFC-03         SK72       38       MFC-03         SK82       38       MFC-03         SK94       36       MFC-03         SL10       14       MFC-46         SL20       14       MFC-46         SL20       14       MFC-09         SP04       146       MFC-09         SP04       146       MFC-09         SP10       14       MFC-46         SP10       22       MFC-46         SP11       12       MFC-46         SP14       13       MFC-46         SP14       19       MFC-46         SP14EG       106       MFC-46         SP14EN       106       MFC-46         SP14EN       106       MFC-46         SP14EN       106       MFC-46         SP140N       104<                                                                                                                                                                      | SP81         | 83         | LFC-01           | W976     | 58                             |                 |  |  |  |  |
| SK30       37       MFC-03         SK46       37       MFC-52         SK47       86       LFC-01         SK50       34       MFC-03         SK52       35       MFC-03         SK52       35       MFC-03         SK72       38       MFC-03         SK72       38       MFC-03         SK72       38       MFC-03         SK82       38       MFC-03         SK94       36       MFC-03         SL10       14       MFC-46         SL20       14       MFC-46         SL00       28       MFC-07         SL60       28       MFC-07         SP04       146       MFC-09         SP04       146       MFC-09         SP10       14       MFC-46         SP10       22       MFC-46         SP11       382       LFC-01         SP14       19       MFC-46         SP14       19       MFC-46         SP14       106       MFC-46         SP14KG       106       MFC-46         SP14KD       106       MFC-46         SP14WN       104                                                                                                                                                                           | SP84         | 24         | MFC-07           | WP10     | 133                            | LFC-01          |  |  |  |  |
| SK46       37       MFC-52         SK47       86       LFC-01         SK50       34       MFC-03         SK52       35       MFC-03         SK52       35       MFC-03         SK52       38       MFC-03         SK72       38       MFC-03         SK82       38       MFC-03         SK82       38       MFC-03         SK94       36       MFC-03         SL10       14       MFC-46         SL20       14       MFC-07         SL60       28       MFC-07         SP04       146       MFC-09         SP04       146       MFC-09         SP10       14       MFC-46         SP10       22       MFC-46         SP11       12       MFC-46         SP13       82       LFC-01         SP14       13       MFC-46         SP14       14       MFC-46         SP14       106       MFC-46         SP14EQ       106       MFC-46         SP14QM       104       MFC-46         SP14QM       104       MFC-46         SP14QM       104 <td>SP90</td> <td>30</td> <td>MFC-07</td> <td>WP18</td> <td>133</td> <td>LFC-01</td>                                                                                    | SP90         | 30         | MFC-07           | WP18     | 133                            | LFC-01          |  |  |  |  |
| SK47       86       LFC-01         SK50       34       MFC-03         SK52       35       MFC-03         SK58       33       MFC-03         SK72       38       MFC-03         SK82       38       MFC-03         SK82       38       MFC-03         SK94       36       MFC-03         SK94       36       MFC-03         SL10       14       MFC-46         SL20       14       MFC-07         SL60       28       MFC-07         SP04       146       MFC-09         SP04       146       MFC-09         SP08       144       MFC-09         SP10       14       MFC-46         SP11       12       MFC-46         SP13       82       LFC-01         SP14       19       MFC-46         SP14       19       MFC-46         SP14       106       MFC-46         SP14EN       106       MFC-46         SP14EN       106       MFC-46         SP14EN       104       MFC-46         SP14WN       104       MFC-46         SP14WN       10                                                                                                                                                                      | SP91         | 83         | LFC-01           | WS40     | 133                            | MFC-12          |  |  |  |  |
| SK50         34         MFC-03           SK52         35         MFC-03           SK58         33         MFC-03           SK72         38         MFC-03           SK82         38         MFC-03           SK82         38         MFC-03           SK94         36         MFC-03           SL10         14         MFC-46           SL20         14         MFC-46           SL0         28         MFC-07           SL60         28         MFC-09           SP04         146         MFC-09           SP06         144         MFC-46           SP10         2         MFC-46           SP110         22         MFC-46           SP13         82         LFC-01           SP14         12         MFC-46           SP14         19         MFC-46           SP14         19         MFC-46           SP14         106         MFC-46           SP14EG         106         MFC-46           SP140N         104         MFC-46           SP140N         104         MFC-46           SP140N         104         MFC-46                                                                                     | SR60         | 29         | MFC-47           | WS50     | 133                            | MFC-12          |  |  |  |  |
| SK52       35       MFC-03         SK58       33       MFC-03         SK72       38       MFC-03         SK82       38       MFC-03         SK82       38       MFC-03         SK94       36       MFC-03         SL10       14       MFC-46         SL20       14       MFC-46         SL20       14       MFC-07         SL60       28       MFC-07         SP04       146       MFC-09         SP06       144       MFC-46         SP10       22       MFC-46         SP10       22       MFC-46         SP11       14       MFC-46         SP13       82       LFC-01         SP14       12       MFC-46         SP14       19       MFC-46         SP14       19       MFC-46         SP14AC       18       MFC-09         SP14EG       106       MFC-46         SP14EM       106       MFC-46         SP14WM       104       MFC-46         SP14WM       104       MFC-46         SP15       82       LFC-01         SP16       19,                                                                                                                                                                       | SR61         | 84         | LFC-01           | WT50     | 133                            | MFC-12          |  |  |  |  |
| SK58       33       MFC-03         SK72       38       MFC-03         SK82       38       MFC-03         SK82       38       MFC-03         SK94       36       MFC-03         SL10       14       MFC-46         SL20       14       MFC-46         SL20       14       MFC-46         SL50       28       MFC-07         SL60       28       MFC-07         SP04       146       MFC-09         SP04       146       MFC-09         SP06       144       MFC-46         SP10       22       MFC-46         SP11       14       MFC-46         SP12       27       MFC-46         SP13       82       LFC-01         SP14       12       MFC-46         SP14       13       MFC-46         SP14       106       MFC-46         SP14EG       106       MFC-46         SP14EN       106       MFC-46         SP14WM       104       MFC-46         SP14WM       104       MFC-46         SP15       82       LFC-01         SP16       19,                                                                                                                                                                       | SR65         | 85         | LFC-01           |          |                                |                 |  |  |  |  |
| SK72       38       MFC-03         SK82       38       MFC-03         SK94       36       MFC-03         SL10       14       MFC-46         SL20       14       MFC-46         SL20       14       MFC-07         SL60       28       MFC-07         SP04       146       MFC-09         SP04       146       MFC-09         SP06       144       MFC-09         SP10       14       MFC-46         SP11       14       MFC-46         SP12       MFC-46       SP14         SP14       12       MFC-46         SP14       13       MFC-46         SP14       19       MFC-46         SP14       106       MFC-46         SP14EG       106       MFC-46         SP14EN       106       MFC-46         SP14EN       104       MFC-46         SP14WM       104       MFC-46         SP15       82       LFC-01         SP15       82       LFC-01         SP16       19, 133       MFC-46         SP20       14       MFC-46         SP20       <                                                                                                                                                                  | SR70         | 29         | MFC-47           |          |                                |                 |  |  |  |  |
| SK82       38       MFC-03         SK94       36       MFC-03         SL10       14       MFC-46         SL20       14       MFC-46         SL20       14       MFC-07         SL60       28       MFC-07         SP04       146       MFC-09         SP04       144       MFC-09         SP06       144       MFC-09         SP10       14       MFC-46         SP11       14       MFC-46         SP12       Z       MFC-46         SP14       12       MFC-46         SP14       13       MFC-46         SP14       106       MFC-46         SP14EG       106       MFC-46         SP14EQ       106       MFC-46         SP14EQ       106       MFC-46         SP14QM       104       MFC-46         SP14QM       104       MFC-46         SP15       82       LFC-01         SP16       19, 133       MFC-46         SP20       14       MFC-46         SP20       2       MFC-46         SP23       82       LFC-01         SP24 <t< td=""><td>SR71</td><td>84</td><td>LFC-01</td><td>"Augusta</td><td>" is a regi</td><td>stered</td></t<>                                                                | SR71         | 84         | LFC-01           | "Augusta | " is a regi                    | stered          |  |  |  |  |
| SK94       36       MFC-03         SL10       14       MFC-46         SL20       14       MFC-46         SL20       14       MFC-07         SL60       28       MFC-07         SP04       146       MFC-09         SP06       144       MFC-09         SP08       144       MFC-09         SP10       14       MFC-46         SP10       22       MFC-46         SP11       12       MFC-46         SP14       13       MFC-46         SP14       13       MFC-46         SP14       106       MFC-46         SP14RG       106       MFC-46         SP14RD       106       MFC-46         SP14N       104       MFC-46         SP14N       104       MFC-46         SP14N       104       MFC-46         SP15       82       LFC-01         SP15       82       LFC-01         SP12       14       MFC-46         SP20       14       MFC-46         SP20       22       MFC-46         SP20       22       MFC-46         SP23       22 </td <td>SR75</td> <td>85</td> <td>LFC-01</td> <td>trademar</td> <td>k of Augu</td> <td>sta Sportwear,</td>                                                            | SR75         | 85         | LFC-01           | trademar | k of Augu                      | sta Sportwear,  |  |  |  |  |
| SL10         14         MFC-46           SL20         14         MFC-46           SL20         14         MFC-46           SL50         28         MFC-07           SL60         28         MFC-09           SP04         146         MFC-09           SP06         144         MFC-09           SP08         144         MFC-09           SP10         14         MFC-46           SP110         22         MFC-46           SP13         82         LFC-01           SP14         12         MFC-46           SP14         13         MFC-46           SP14         10         MFC-46           SP14         19         MFC-46           SP14         10         MFC-46           SP14AC         18         MFC-09           SP14AD         104         MFC-46           SP14EN         106         MFC-46           SP14W         104         MFC-46           SP15         82         LFC-01           SP15         82         LFC-01           SP16         19, 133         MFC-46           SP20         14         MFC-46<                                                                               | SS14AB       | 97         | MFC-46           |          |                                | is a registered |  |  |  |  |
| SL20         14         MFC-46           SL50         28         MFC-07           SL60         28         MFC-07           SP04         146         MFC-09           SP06         144         MFC-09           SP06         144         MFC-09           SP08         144         MFC-46           SP10         22         MFC-46           SP11         382         LFC-01           SP14         12         MFC-46           SP14         13         MFC-46           SP14         13         MFC-46           SP14         16         MFC-46           SP14         13         MFC-46           SP14         14         MFC-46           SP14         13         MFC-46           SP14         106         MFC-46           SP14EG         106         MFC-46           SP14EM         104         MFC-46           SP14         13         MFC-46           SP14         19         MFC-46           SP14         104         MFC-46           SP14         19         MFC-46           SP14         19         MFC-46                                                                                      | SS14HV       | 97         | MFC-46           | trademar | trademark of Inner Harbor, Inc |                 |  |  |  |  |
| SL50         28         MFC-07           SL60         28         MFC-07           SP04         146         MFC-09           SP06         144         MFC-09           SP08         144         MFC-46           SP10         14         MFC-46           SP11         14         MFC-46           SP12         MFC-46         SP14           SP14         12         MFC-46           SP14         13         MFC-46           SP14         19         MFC-46           SP14         106         MFC-46           SP14EG         106         MFC-46           SP14EG         106         MFC-46           SP14EM         106         MFC-46           SP14EN         106         MFC-46           SP14EN         104         MFC-46           SP14WM         104         MFC-46           SP15         82         LFC-01           SP16         19, 133         MFC-46           SP20         14         MFC-46           SP20         22         MFC-46           SP23         82         LFC-01           SP24         12         <                                                                           | SS140F       | 97         | MFC-46           |          |                                |                 |  |  |  |  |
| SL60         28         MFC-07           SP04         146         MFC-09           SP06         144         MFC-09           SP08         144         MFC-09           SP10         14         MFC-46           SP10         22         MFC-46           SP11         12         MFC-46           SP14         12         MFC-46           SP14         13         MFC-46           SP14         19         MFC-46           SP14         106         MFC-46           SP14EG         106         MFC-46           SP14EG         106         MFC-46           SP14EQ         106         MFC-46           SP14EN         106         MFC-46           SP14WN         104         MFC-46           SP14WM         104         MFC-46           SP15         82         LFC-01           SP16         19, 133         MFC-46           SP20         14         MFC-46           SP20         22         MFC-46           SP23         82         LFC-01           SP24         12         MFC-46           SP24         13 <td< td=""><td>SS1400</td><td>98</td><td>MFC-46</td><td></td><td></td><td></td></td<> | SS1400       | 98         | MFC-46           |          |                                |                 |  |  |  |  |
| SP04         146         MFC-09           SP06         144         MFC-09           SP08         144         MFC-09           SP10         14         MFC-46           SP10         22         MFC-46           SP11         22         MFC-46           SP14         12         MFC-46           SP14         13         MFC-46           SP14         19         MFC-46           SP14         10         MFC-46           SP14         10         MFC-46           SP14         10         MFC-46           SP14         10         MFC-46           SP14         13         MFC-46           SP140N         106         MFC-46           SP140N         104         MFC-46           SP140N         104         MFC-46           SP15         82         LFC-01           SP15         82         LFC-01           SP16         19, 133         MFC-46           SP20         14         MFC-46           SP20         22         MFC-46           SP23         82         LFC-01           SP24         12         MFC-46 <td>SS140R</td> <td>105</td> <td>MFC-46</td> <td></td> <td></td> <td></td>       | SS140R       | 105        | MFC-46           |          |                                |                 |  |  |  |  |
| SP06         144         MFC-09           SP08         144         MFC-09           SP10         14         MFC-46           SP10         22         MFC-46           SP13         82         LFC-01           SP14         12         MFC-46           SP14         13         MFC-46           SP14         19         MFC-46           SP14         10         MFC-46           SP14EG         106         MFC-46           SP14EN         106         MFC-46           SP14VM         104         MFC-46           SP15         82         LFC-01           SP15         82         LFC-01           SP16         19, 133         MFC-46           SP20         14         MFC-46           SP20         22         MFC-46           SP23         82         LFC-01           SP24         12         MFC-46 <td>SS1402</td> <td>97</td> <td>MFC-46</td> <td></td> <td></td> <td></td>         | SS1402       | 97         | MFC-46           |          |                                |                 |  |  |  |  |
| SP08         144         MFC-09           SP10         14         MFC-46           SP10         22         MFC-46           SP13         82         LFC-01           SP14         12         MFC-46           SP14         13         MFC-46           SP14         13         MFC-46           SP14         13         MFC-46           SP14         19         MFC-46           SP14         10         MFC-46           SP14EG         106         MFC-46           SP14EN         106         MFC-46           SP14VM         104         MFC-46           SP15         82         LFC-01           SP15         82         LFC-01           SP16         19, 133         MFC-46           SP20         14         MFC-46           SP20         2         MFC-46           SP20         2         MFC-46           SP20         2         MFC-46           SP23         82         LFC-01           SP24         12         MFC-46           SP24         13         MFC-46                                                                                                                                | SS14SB       | 98         | MFC-46           |          |                                |                 |  |  |  |  |
| SP10         14         MFC-46           SP10         22         MFC-46           SP13         82         LFC-01           SP14         12         MFC-46           SP14         13         MFC-46           SP14         13         MFC-46           SP14         19         MFC-46           SP14         19         MFC-46           SP14AC         18         MFC-09           SP14EG         106         MFC-46           SP14EN         106         MFC-46           SP14QM         104         MFC-46           SP15         82         LFC-01           SP16         19, 133         MFC-46           SP20         14         MFC-46           SP20         2         MFC-46           SP20         2         MFC-46           SP23         82         LFC-01           SP24         12         MFC-46           SP24         13         MFC-46                                                                                                                                                                                                                                                         | SS14YE       | 105        | MFC-46           |          |                                |                 |  |  |  |  |
| SP10         22         MFC-46           SP13         82         LFC-01           SP14         12         MFC-46           SP14         13         MFC-46           SP14         19         MFC-46           SP14         19         MFC-46           SP14         19         MFC-46           SP14         19         MFC-46           SP14EQ         106         MFC-46           SP14EQ         106         MFC-46           SP14EM         106         MFC-46           SP14GM         18         MFC-46           SP140N         104         MFC-46           SP15         82         LFC-01           SP16         19, 133         MFC-46           SP20         14         MFC-46           SP20         22         MFC-46           SP23         82         LFC-01           SP24         12         MFC-46           SP24         13         MFC-46                                                                                                                                                                                                                                                    | SS16         | 21, 134    | MFC-46           |          |                                |                 |  |  |  |  |
| SP13         82         LFC-01           SP14         12         MFC-46           SP14         13         MFC-46           SP14         19         MFC-46           SP14AC         18         MFC-09           SP14EG         106         MFC-46           SP14EG         106         MFC-46           SP14EM         106         MFC-46           SP14EN         104         MFC-46           SP14WM         104         MFC-46           SP15         82         LFC-01           SP16         19, 133         MFC-46           SP20         14         MFC-46           SP20         22         MFC-46           SP23         82         LFC-01           SP24         12         MFC-46           SP24         13         MFC-46                                                                                                                                                                                                                                                                                                                                                                            | SS24AB       | 97         | MFC-46           |          |                                |                 |  |  |  |  |
| SP14         12         MFC-46           SP14         13         MFC-46           SP14         19         MFC-46           SP14         19         MFC-46           SP14AC         18         MFC-09           SP14EG         106         MFC-46           SP14EM         106         MFC-46           SP14EM         106         MFC-46           SP14EN         104         MFC-46           SP14WM         104         MFC-46           SP15         82         LFC-01           SP16         19, 133         MFC-46           SP20         14         MFC-46           SP20         2         MFC-46           SP23         82         LFC-01           SP24         12         MFC-46           SP24         13         MFC-46                                                                                                                                                                                                                                                                                                                                                                             | SS24HV       | 97         | MFC-46           |          |                                |                 |  |  |  |  |
| SP14         13         MFC-46           SP14         19         MFC-46           SP14AC         18         MFC-09           SP14EG         106         MFC-46           SP14EG         106         MFC-46           SP14EN         106         MFC-46           SP14MM         104         MFC-46           SP14WM         104         MFC-46           SP15         82         LFC-01           SP16         19, 133         MFC-46           SP20         14         MFC-46           SP20         22         MFC-46           SP23         82         LFC-01           SP24         12         MFC-46           SP24         13         MFC-46                                                                                                                                                                                                                                                                                                                                                                                                                                                              | SS240F       | 97         | MFC-46           |          |                                |                 |  |  |  |  |
| SP14         19         MFC-46           SP14AC         18         MFC-09           SP14EG         106         MFC-46           SP14EN         106         MFC-46           SP14GM         18         MFC-09           SP14ON         104         MFC-46           SP14WM         104         MFC-46           SP15         82         LFC-01           SP16         19, 133         MFC-46           SP20         14         MFC-46           SP20         22         MFC-46           SP23         82         LFC-01           SP24         12         MFC-46           SP24         13         MFC-46                                                                                                                                                                                                                                                                                                                                                                                                                                                                                                        | SS2400       | 98         | MFC-46           |          |                                |                 |  |  |  |  |
| SP14AC         18         MFC-09           SP14EG         106         MFC-46           SP14EN         106         MFC-46           SP14GM         18         MFC-09           SP14ON         104         MFC-46           SP14WM         104         MFC-46           SP15         82         LFC-01           SP16         19, 133         MFC-46           SP20         14         MFC-46           SP20         22         MFC-46           SP23         82         LFC-01           SP24         12         MFC-46           SP24         13         MFC-46                                                                                                                                                                                                                                                                                                                                                                                                                                                                                                                                                 | SS240R       | 105        | MFC-46           |          |                                |                 |  |  |  |  |
| SP14EG         106         MFC-46           SP14EN         106         MFC-46           SP14GM         18         MFC-09           SP14ON         104         MFC-46           SP14WM         104         MFC-46           SP15         82         LFC-01           SP16         19, 133         MFC-46           SP20         14         MFC-46           SP20         22         MFC-46           SP23         82         LFC-01           SP24         12         MFC-46                                                                                                                                                                                                                                                                                                                                                                                                                                                                                                                                                                                                                                     | SS2402       | 97         | MFC-46           |          |                                |                 |  |  |  |  |
| SP14EN         106         MFC-46           SP14GM         18         MFC-09           SP140N         104         MFC-46           SP14WM         104         MFC-46           SP15         82         LFC-01           SP16         19, 133         MFC-46           SP18         17         MFC-46           SP20         14         MFC-46           SP23         82         LFC-01           SP24         12         MFC-46           SP24         13         MFC-46                                                                                                                                                                                                                                                                                                                                                                                                                                                                                                                                                                                                                                        | SS24SB       | 98         | MFC-46           |          |                                |                 |  |  |  |  |
| SP14GM         18         MFC-09           SP14ON         104         MFC-46           SP14WM         104         MFC-46           SP15         82         LFC-01           SP16         19, 133         MFC-46           SP18         17         MFC-46           SP20         14         MFC-46           SP23         82         LFC-01           SP24         12         MFC-46           SP24         13         MFC-46                                                                                                                                                                                                                                                                                                                                                                                                                                                                                                                                                                                                                                                                                    | SS24YE       | 105        | MFC-46           |          |                                |                 |  |  |  |  |
| SP140N         104         MFC-46           SP14WM         104         MFC-46           SP15         82         LFC-01           SP16         19, 133         MFC-46           SP18         17         MFC-46           SP20         14         MFC-46           SP20         22         MFC-46           SP23         82         LFC-01           SP24         12         MFC-46           SP24         13         MFC-46                                                                                                                                                                                                                                                                                                                                                                                                                                                                                                                                                                                                                                                                                      | SS26         | 21, 134    | MFC-46           |          |                                |                 |  |  |  |  |
| SP14WM         104         MFC-46           SP15         82         LFC-01           SP16         19, 133         MFC-46           SP18         17         MFC-09           SP20         14         MFC-46           SP20         22         MFC-46           SP23         82         LFC-01           SP24         12         MFC-46           SP24         13         MFC-46                                                                                                                                                                                                                                                                                                                                                                                                                                                                                                                                                                                                                                                                                                                                  | SS36         | 29         | MFC-07           |          |                                |                 |  |  |  |  |
| SP15         82         LFC-01           SP16         19, 133         MFC-46           SP18         17         MFC-09           SP20         14         MFC-46           SP20         22         MFC-46           SP23         82         LFC-01           SP24         12         MFC-46           SP24         13         MFC-46                                                                                                                                                                                                                                                                                                                                                                                                                                                                                                                                                                                                                                                                                                                                                                              | SS46         | 29         | MFC-07           |          |                                |                 |  |  |  |  |
| SP16         19, 133         MFC-46           SP18         17         MFC-09           SP20         14         MFC-46           SP20         22         MFC-46           SP23         82         LFC-01           SP24         12         MFC-46           SP24         13         MFC-46                                                                                                                                                                                                                                                                                                                                                                                                                                                                                                                                                                                                                                                                                                                                                                                                                       | ST52         | 24         | MFC-46           |          |                                |                 |  |  |  |  |
| SP18         17         MFC-09           SP20         14         MFC-46           SP20         22         MFC-46           SP23         82         LFC-01           SP24         12         MFC-46           SP24         13         MFC-46                                                                                                                                                                                                                                                                                                                                                                                                                                                                                                                                                                                                                                                                                                                                                                                                                                                                     | ST62         | 24         | MFC-46           |          |                                |                 |  |  |  |  |
| SP20         14         MFC-46           SP20         22         MFC-46           SP23         82         LFC-01           SP24         12         MFC-46           SP24         13         MFC-46                                                                                                                                                                                                                                                                                                                                                                                                                                                                                                                                                                                                                                                                                                                                                                                                                                                                                                              | SY06YE       | 105        | MFC-20           |          |                                |                 |  |  |  |  |
| SP20         22         MFC-46           SP23         82         LFC-01           SP24         12         MFC-46           SP24         13         MFC-46                                                                                                                                                                                                                                                                                                                                                                                                                                                                                                                                                                                                                                                                                                                                                                                                                                                                                                                                                       | SY10         | 100        | MFC-46           |          |                                |                 |  |  |  |  |
| SP23         82         LFC-01           SP24         12         MFC-46           SP24         13         MFC-46                                                                                                                                                                                                                                                                                                                                                                                                                                                                                                                                                                                                                                                                                                                                                                                                                                                                                                                                                                                                | SY20         | 16         | MFC-46           |          |                                |                 |  |  |  |  |
| SP24         12         MFC-46           SP24         13         MFC-46                                                                                                                                                                                                                                                                                                                                                                                                                                                                                                                                                                                                                                                                                                                                                                                                                                                                                                                                                                                                                                         | SY50         | 25         | MFC-46           |          |                                |                 |  |  |  |  |
| SP24 13 MFC-46                                                                                                                                                                                                                                                                                                                                                                                                                                                                                                                                                                                                                                                                                                                                                                                                                                                                                                                                                                                                                                                                                                  | SY60         | 25         | MFC-40           |          |                                |                 |  |  |  |  |
|                                                                                                                                                                                                                                                                                                                                                                                                                                                                                                                                                                                                                                                                                                                                                                                                                                                                                                                                                                                                                                                                                                                 | SYK2HV       | 99         | MFC-40<br>MFC-20 |          |                                |                 |  |  |  |  |
| N/FL-40                                                                                                                                                                                                                                                                                                                                                                                                                                                                                                                                                                                                                                                                                                                                                                                                                                                                                                                                                                                                                                                                                                         |              |            |                  |          |                                |                 |  |  |  |  |
|                                                                                                                                                                                                                                                                                                                                                                                                                                                                                                                                                                                                                                                                                                                                                                                                                                                                                                                                                                                                                                                                                                                 | SYK6HV       | 99         | MFC-20           |          |                                |                 |  |  |  |  |
| SP24AC         18         MFC-09           SP24EG         106         MFC-46                                                                                                                                                                                                                                                                                                                                                                                                                                                                                                                                                                                                                                                                                                                                                                                                                                                                                                                                                                                                                                    | TC34<br>TP11 | 151<br>120 | LFC-01           |          |                                |                 |  |  |  |  |



# **DONE RIGHT**.

**CAUTION**: Garments contained in this catalog meet government flammability Class 1 requirements but do not provide protection from ignition sources, molten substances or chemical exposure. Special flame-resistant garments are available if required.

Product images and fabric swatches shown here are photomechanically reproduced. As a result, colors may vary from actual fabric samples.



Red Kap<sup>®</sup>, a division of

VF Imagewear, Inc.